

# **Transport equipment**













>	Introduction General facts about fetra / Quality features	2 – 10
<b>&gt;</b>	GREY EDITION  A selection of topsellers in the trend colour antracite grey RAL 7016	11 – 20
<b>&gt;</b>	Rollers and light trolleys  Dollies with gooseneck handles / Storeroom trolleys / Collapsible carts	21 – 29
<b>&gt;</b>	<b>Trolleys</b> MultiVario-Transporters / Table top carts / Workshop carts / Rolling desks / Shelved trolleys / Parcel carts	30 - 63
<b>&gt;</b>	ESD-Trolleys ESD-Trucks / ESD-Trolleys / ESD-Euro box carts	64 – 71
<b>&gt;</b>	Special trolleys  Office trolleys / Box carts / Storeroom trolleys / Euro box carts /  Super-MultiVario-Transporters / Trolleys with carrier spars / Sheet material transport	72 – 120
<b>&gt;</b>	<b>Dump trucks</b> Sheet metal dump trucks / Self-tilting boxes / Tipping containers	121 – 125
<b>&gt;</b>	Pallet transport Pallet dollies / Tugger train / Trolleys	126 – 131
<b>&gt;</b>	Hand carts Hand carts / Hand trucks	132 – 138
<b>&gt;</b>	<b>Trucks</b> Tubular steel trucks / Aluminium trucks / Stairway trucks / Compact hand trucks / Chair trucks / Trucks for appliances / Drum transport / Steel bottle trolleys	139 – 163
<b>&gt;</b>	<b>Tyre transport</b> Tyre trolleys / Tyre trucks	164 – 167
<b>&gt;</b>	<b>Lifting carts</b> Pallet trucks / Stackers / Lifting table carts / Machine lifters / Moving gears / Furniture lifting rollers / Angle rolls	168 – 178
<b>&gt;</b>	Wheels, Castors and Accessories Wheels / Swivel castors / Fixed wheel castors / Dead man brake / Electric drive unit / TOTALSTOP-central brake system / Platforms / Spare parts / Surcharge articles	179 – 186
<b>&gt;</b>	Index Keyword table	187

# **>** Collapsible hinge

also for panelled end platform carts





Page 183

# **>** FIXSTOP

Central directional locking





Page 184

# > Storage tray

as mounting kit for carts







# **Quality made in Germany**fetra is a family-managed company that is clearly committed to the production site Germany. With a good feeling for engineering and material, we develop innovative transport devices in modern design. Our extensive range of more than 1,000 products reflects decades of manufacturing experience and is mostly all **"Made in Germany"**.



# Excellent service and fast delivery

Perfect logistics! Our large warehouse and a sophisticated logistics system ensure short response times and fast delivery even in times of high workload. We are only satisfied once you are happy!



# Perfect workmanship guaranteed

fetra transport equipments are manufactured with highly efficient methods using the most advanced production facilities. Before they are powder-coated, all products undergo extensive pre-treatment by shot blasting. This environmentally friendly finish guarantees a long product lifecycle and permanent good looks. The result: Visibly perfect workmanship! We give you our word for it – and 10 years warranty on virtually all products!



#### fetra on the Web

Visit us on the Internet and find detailed information, products films, photos and PDF data sheets to download and forward. Discover useful services in our new log in area. Use this year's brand new chat function or just ask us questions and give us feedback! Go directly to

#### www.fetra.com







## **Catalogue Portal**

All our printed documents in digital form. View catalogues, brochures and flyers as practical online flip documents or dowload them as PDF files. Collect single pages with the paperclip function and forward them.

## www.fetra.de/en/catalogue



## Media Library

Discover application films for several fetra products and watch our trucks and trolleys in action!

#### www.fetra.de/en/service/mediathek







#### Themed Worlds

Experience fetra products sorted by the needs of special target groups. See e.g. transport solutions for drum transport or the automotive sector at a glance in categories.

#### www.fetra.de/en/themedworlds



# Support and advice on Site

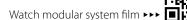
Our mission is to offer a solution for every in-house transport problem! Our factory-trained sales partner in your area will be glad to assist you!

#### www.fetra.de/en/sales-partners









## > Variety and functionality

Many fetra transport devices are available in a modular system. The system components are simply inserted and secured with bolts. This allows you to change, swop and add-on in many ways with the fetra MultiVario-System. Thanks to this fetra "Insert & Bolt Principle" with 2-point support, the stability matches that of any welded structure!

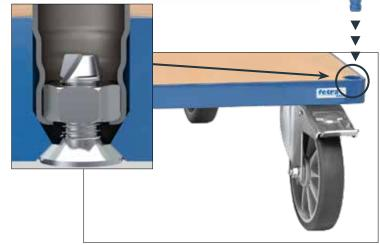


# **Wheels**

groove ball bearing. Very low starting, rolling and swivelling resistance. Tyres non-marking = trackless. Low running noise on level floors.

# **Construction**

Tubular steel and sectional steel welded, stylish frame structure with "round edges".




# **>** Powder coating

The surface of our transport equipment is pretreated optimal by shot blasting. The elaborate procedure guarantees the perfect holding of the powder coating. The used quality powder is solvent-free and has a very high mechanical and chemical resisting. These high value finish guarantees long product lifecycle and permanent good looks.



# **Versions**



## **Accessories**

Protective edge Protective wheels Clip board Wire basket Softgrip push handle Dead man brake Collapsible hinge Electric drive unit Waterproof platform Rigid PVC panel Scanner holder Waste collector Bottle holder Paper roll holder Shaft and tow hitch for moving in train Alternativ wheel equipments And many more ...



## As standard equipment: the fetra – TPE castor

Wheels with TPE tyres (thermoplastic elastomer) have many benefits on level floors. The force required for transporting is minimised: with very little effort. Even heavy loads can be moved comfortably, safely and at low noise. The TPE castor with precision groove ball bearings in the appealing fetra design is compliant to EU regulation 1272/2013 PAH (Polycyclic Aromatic Hydrocarbon).



- Very low starting, rolling and swivelling resistance
- Low noise operation on level floors
- Dark-grey tyre, dirt-resistant
- Tyres are non-marking, despite their dark colour (trackless)
- Maintenance-free groove ball bearing sealed on both sides
- PAH compliant to the EU regulation 1272/2013
- Thread protection prevents threads from wrapping around the wheel axle
- Appealing and individual fetra design
  (European design protection law © EU 00134689.4-001/00134689.4-003)



## > TOTALSTOP - the fetra central brake system

Innovative, comfortable, ergonomic and safe: This brake system developed by fetra can be easily locked or released with only one foot. Apart from the rotation of the wheels, also the swivelling movement of both swivel castors is securely locked. This avoids hazardous situations by preventing the braked cart from swinging sideways. Due to its central location, the brake pedal is always visible to the operator and can be operated in any position of the castors. The rubber wheel locking device is effective on all tyre materials and can be very easily readjusted.



#### Innovative

With only one push of the foot, the rotation of the wheel and swivelling movement of both swivel castors are blocked

#### Comfortable

The brake pedal always remains in the operator's field of vision. Braking is possible in any position of the castors

#### Ergonomic

Easy release of brake due to high ground clearance of pedal

#### Secure

Wheel locking device made of rubber. Maximum braking performance on all tyre materials, easy to readjust

European patent EP 2743097



#### Surcharge see page 183

## > FIXSTOP - the new fetra central directional locking

FIXSTOP is the particular comfortable directional locking by fetra. Instead of the 2 standard fixed-wheel castors 2 synchronous lockable swivel castors. The swivelling movements of both swivel castors can be fixed comfortable by operation of the central foot step bar from any longitudinal side in a grid of 4 x 90°. Thereby, with only one push of the foot the operator gets the choice between the manouevrability of a cart with 4 swivel castors and the directional stability of a cart with 2 swivel and 2 fixed-wheel castors. Operatable in any wheel position.

Surcharge per set for trolleys with TPE-tyres from 450 mm width.



#### Central operatable

The FIXSTOP foot step bar can be operated from both longitudinal sides with only one push of the foot.

#### Flexible

360° manouevrability and locking to fixed-wheel castor as needed.

#### Innovative

Lean and modern design.

#### German patent 10 2016 110 300





Foot step unlocked

Foot step locked

#### Surcharge see page 184

For all transport trolleys marked with the FIXSTOP logo.

# > fetra-single directional locking device

The conventional drirectional locking system by fetra. Instead of the 2 standard fixed-wheel castors 2 individual lockable swivel castors. The swivelling movements of these swivel castors can be locked each individually from one longitudinal side each by operation of the fixed operating levers in a grid of 4 x 90°. Thereby, a good straight run in longitudinal and transverse direction becomes possible. Operatable in any wheel position.

Surcharge per set for trolleys with TPE-tyres.



#### Individually operatable

Thereby, individual adjustable according to wish.

#### Flexible

360° manouevrability and locking to fixed-wheel castor as needed.

#### Kick lever convertable

Kick lever in standard lateral operatable. On reconstruction of the castor by 180° also operatable from the end side.

German patent 10 2016 110 300





Operating lever unlocked

**Operating lever** locked









<b>&gt;&gt;</b>	TPE tyres	Polyamide wheels	Pneumatic tyres	Solid rubber tyres
Starting, rolling and swivelling resistance	Very low	Very low	Medium	Low
Running noise	Low on level floors	High on virtually all floors	Extremely low on all floors	Low on virtually all floors
Elasticity	Less smooth running	Inflexible hard running	Very smooth running	Smooth running
Sensitivity to soiling	Not sensitive	Very sensitive	Not sensitive	Not sensitive
Bearing	Part. smooth-running groove ball bearing	Smooth-running roller bearing	Smooth-running roller bearing	Smooth-running roller bearing
Capacity	For medium load capacities	For medium to high load capacities	For low to medium load capacities	For medium load capacities
Trackless	Non-marking (trackless)	Non-marking (trackless)	Optionally trackless tyres available	Optionally trackless tyres available
Floor characteristics	Suitable for level floors	Suitable for level floors	Suitable for level and slightly unlevel floors	Suitable for level and slightly unlevel floors
Conclusion	Cost-effective and easy-running wheel set for level floors; trackless even for sensitive flooring	Cost-effective wheel set with high load capacity, very low comfort; mostly resistant to moisture, salt, acidic and alkaline liquids	Ideal for poor ground conditions, in particular outdoors	Cost-effective wheel set for medium load capacities and universal usage
Cost	Standard wheel set — no surcharge see page 180	Surcharge on standard wheel set see page 182	Surcharge on standard wheel set see page 179	No longer available as standard









<b>&gt;</b> >>	Electrically conductive TPE tyres	Blue-grey solid rubber tyres	Polyurethane tyres	Elastic tyres
Starting, rolling and swivelling resistance	Very low	Low	Very low	Low
Running noise	Low on level floors	Low on virtually all floors	Low on virtually all floors	Extremely low on all floors
Elasticity	Less smooth running	Smooth running	Smooth running	Very smooth running
Sensitivity to soiling	Not sensitive	Very sensitive	Medium sensitive	Not sensitive
Bearing	Part. smooth-running groove ball bearing	Smooth-running roller bearing	Particularly smooth-running groove ball bearing	Particularly smooth-running groove ball bearing
Capacity	For medium load capacities	For medium load capacities	For high load capacities	For high load capacities
Trackless	Non-marking (trackless)	Non-marking (trackless)	Non-marking (trackless)	Non-marking (trackless)
Floor characteristics	Suitable for level floors	Suitable for level and slightly unlevel floors	Suitable for level and slightly unlevel floors	Suitable for level and slightly unlevel floors
Conclusion	Special wheel set for prevention of static charge	Cost-effective wheel set for medium load capacities; trackless even for sensitive flooring	Particularly high-quality and resistant wheel set for high load capacities; resistant against many aggressive materials	Highly comfortable due to easy, very smooth running; good for frequent crossing of edges and sills; high durability
Cost	Surcharge on standard wheel set see page 180	See page 181	Surcharge on standard wheel set see page 182	Surcharge on standard wheel set see page 181

# What to consider?

A high-quality wheel set is essential for the successful application of a transport device according to its intended use. This is why fetra uses various tyres and bearings – depending on the ground, indoor and/ or outdoor, transport weight or special requirements such as electrical conductivity, chemical resistance or wear characteristics.

fetra transport trolleys are standard-fitted with swivel castors and fixed-wheel castors with TPE tyres and groove ball bearings. Additionally, wheels and castors for virtually and field of use are available. Selecting the right option depends on the specific application, ground characteristics and transport weight.



#### **Bush bearing**

Simple and robust wheel bearing. Impact-resistant. Bushing made of polyamide. Corrosion-resistant, suitable for wet conditions. Under normal usage conditions maintenance-free. For devices with low speed and low usage intensity.



#### Roller bearing

Robust and durable wheel bearing. Impact-resistant. Low bearing friction. Permanent lubrication with long-life grease, under normal usage conditions maintenance-free. Well-proven bearing system for transport device castors.



#### **Groove ball bearings**

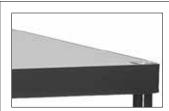
Highly robust precision wheel bearing. Impact-resistant. Very low bearing friction, permanent lubrication with long-life grease, mostly maintenance-free. Suitable for high load capacities and higher speeds.

# **GREY** EDITION



#### Colouring:

fetra transport equipment in this colour combination fits perfectly into modern work environments. The powder coating in anthracite grey RAL 7016 is simple and timeless.



#### Platform:

The derived timber material boards in medium grey are insensitive to dirt and look particularly elegant matching the innovative fetra easy-running TPE-castors.



#### TPE castor:

The innovative easy-running TPE-castor in the attractive fetra design is non-marking and odourless.
Particularly smooth-running groove ball bearing.



#### **DOLLIES AND CARTS**









#### **Dollies and collapsible** carts

made of tubular steel welded and powder coated, anthracite grey RAL 7016, with tubular steel, sheet wodden platform, handles bolted on, 2 swivel and 2 fixed-wheel castors, TPE tyres, hubs groove ball bearing.

Swivel castors with wheel locks, according to the European Standard EN 1757-3 (safety of platform trolleys).



Platform made of derived timber material boards housed in the frames, surface grey.

#### 1164/7016

Dollies made of tubular steel welded and powder coated, anthracite grey RAL 7016, with platform made of wooden, handles boltedt on. Capacity upper shelf 100 kg.

#### 1132/7016 | 1154/7016

Handlebar foldable onto platform.

Loading height with wheel-Ø 125 mm: 205 mm wheel-Ø 160 mm: 230 mm

#### 1200/7016 | 1202/7016

Loading height with wheel-Ø 125 mm: 206 mm

#### **Open Carts** Modular system 2500/7016 - 2503/7016

Tubular steel and profile steel welded, powder coated, surface durably protected, resistant to impact and scratces. Platform made of derived timber material boards, surface grey.

2 swivel and 2 fixed-wheel castors, TPE tyres, 160 x 40 or 200 x 40 mm, hubs with groove ball bearing or pneumatic tyres 220 x 70 mm (additional charge).

Swivel castors with wheel locks, according to the European Standard EN 1757-3 (safety of platform trolleys).

Height of loading platform: TPE 160 Ø = 228 mm TPE 200 Ø = 270 mm Pneumatic tyres 220 Ø = 285 mm

\*Can not be fitted with TOTALSTOP.

**Accessories** on pages 183-185











	Order no.	Capacity kg	Wheel-Ø mm	Platform size L x W mm	Outside dimensions L x W x H mm	Net weight kg	
Dollies	1161/7016*	250	125	600 x 500	890 x 500 x 860	11	
	1164/7016	250	125	600 x 450	860 x 450 x 875	19	
Collapsible carts	1132/7016	250	125	720 x 450	815 x 470 x 930	15	
	1154/7016	250	160	900 x 600	995 x 620 x 965	24	
Storeroom	1200/7016	250	125	850 x 450	1100 x 450 x 910	15	
trolleys	1202/7016	250	125	1000 x 600	1250 x 600 x 910	19	
Open carts	2500/7016	500	160	850 x 500	975 x 509 x 948	23	
	2501/7016	600	200	1000 x 600	1125 x 609 x 990	27	
	2502/7016	600	200	1000 x 700	1125 x 709 x 990	30	
	2503/7016	600	200	1200 x 800	1325 x 809 x 990	35	



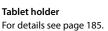














Scanner holder
For details see page 185.



#### Light table top carts 2740/7016 | 2742/7016 2750/7016 | 2752/7016

Table top carts, tubular steel welded and powder coated anthracite grey RAL 7016, surface durably protected, resistant to impact and scratches, shelves made of derived timber material boards, in a frame of angle steel, height of rim 12 mm, with a high push bar.

2 swivel and 2 fixed-wheel castors with TPE tyres, hubs with groove ball bearing.

Swivel castors with wheel locks, according to the European Standard EN 1757-3 (safety of platform trolleys).

Capacity upper and middle shelf 80 kg.

#### Table top carts with trays 4820/7016 | 4822/7016 4830/7016 | 4832/7016

Table top cart, steel construction, welded. Tubular steel hoop and steel plate trays screwed. Trys oil-tight, rim 40 mm high, powder coated anthracite grey RAL 7016.

2 swivel and 2 fixed-wheel castors with TPE tyres, hubs with groove ball bearing.
Swivel castors with wheel locks, according to the European Standard EN 1757-3

(safety of platform trolleys).

Capacity upper and middle shelf 200 kg.

	Order-Nr.	Capacity kg	Wheel-Ø mm	Platform size L x W mm	Outside dimensions L x W x H mm	Shelf heights mm	Net weight kg	
Table top	2740/7016	300	125	850 x 500	986 x 511 x 1039	200, 820	28	
carts	2742/7016	300	125	1000 x 600	1136 x 611 x 1039	200, 820	36	
	2750/7016	300	125	850 x 500	986 x 511 x 1039	200, 510, 820	35	
	2752/7016	300	125	1000 x 600	1136 x 611 x 1039	200, 510, 820	49	
Table top	4820/7016	400	160	850 x 500	1021 x 500 x 870	207, 829	36	
carts with trays	4822/7016	400	200	1000 x 700	1171 x 700 x 910	248, 870	47	
·	4830/7016	400	160	850 x 500	1021 x 500 x 870	207, 519, 829	46	
	4832/7016	400	200	1000 x 700	1171 x 700 x 910	248, 560, 870	61	

Accessories on pages 183-185









#### MultiVario-Heavy table top carts Modular System

Tubular steel and sectional steel, welded and powdercoated, surface durably protected, resistant to impact and scratches, shelves made of derived timber material boards, surface grey. 2 swivel and 2 fixed-wheel castors with TPE tyres 160 x 40 mm resp. 200 x 40 mm.

Swivel castors with wheel locks, according to the European Standard EN 1757-3 (safety of platform trolleys).



Square platforms 600 x 600 mm.

2 shelves

Capacity upper platform 200 kg.

#### 2400/7016 - 2403/7016

as 2496/7016, but rectangular platforms in 4 sizes.

#### Super-MultiVario Heavy table top carts

is especially designed for heavy loads. High-quality elasticated solid-rubber wheels and hubs with ball bearings guarantee an extreme manoeuvrability and a smooth run. Steel tube and sectional steel welded, powder coated, grey RAL 7016. Platforms made of antislip waterproof plywood boards (insert type of board). 2 swivel and 2 fixed-wheel castors, elasticated solid rubber tyres 200 x 50 mm, bluegrey "trackless" hubs with ball bearings.

Swivel castors with wheel locks, according to the European Standard EN 1757-3 (safety of platform trolleys).

#### 12497/7016

Square platforms 700 x 700 mm. **2 shelves** Capacity upper platform

#### 12402/7016 -12406/7016

500 kg.

as 12497/7016, but rectangular platforms in 4 sizes.

\*Can not be fitted with FIXSTOP.

Accessories on pages 183-185



2496/7016



2400/7016 - 2403/7016



12497/7016\*



12402/7016 - 12406/7016\*



**Tablet holder**For details see page 185.



**Scanner holder**For details see page 185.

	Order no.	Capacity kg	Wheel-Ø mm	Platform size L x W mm	Outside dimensions L x W x H mm	Shelf heights mm	Net weight kg	
Table top	2496/7016	500	160	600 x 600	737 x 609 x 860	228, 860	32	
carts	2400/7016	500	160	850 x 500	1047 x 509 x 860	228, 860	36	
	2401/7016	600	200	1000 x 600	1197 x 609 x 900	270, 900	44	
	2402/7016	600	200	1000 x 700	1197 x 709 x 900	270, 900	49	
	2403/7016	600	200	1200 x 800	1397 x 809 x 900	270, 900	58	
Table top	12497/7016*	1200	200	700 x 700	910 x 700 x 925	283, 925	54	
carts	12402/7016*	1200	200	1000 x 700	1210 x 700 x 925	283, 925	67	
	12403/7016*	1200	200	1200 x 800	1410 x 800 x 925	283, 925	77	
	12405/7016*	1200	200	1600 x 800	1810 x 800 x 925	283, 925	100	
	12406/7016*	1200	200	2000 x 800	2210 x 800 x 925	283, 925	156	

#### STEEL SHEET WORKSHOP CARTS

















**Drawer subdivision-set** made of galvanized steel sheet, insertable. 1 longitudinal partition and 4 dividing sheets.

	Order no.	Capacity kg	Wheel-Ø mm	Platform size L x W mm	Outside dimensions L x W x H mm	Net weight kg	
Workshop carts	2450/7016	400	160	985 x 590	1080 x 590 x 915	66	
	2452/7016	400	160	985 x 590	1080 x 590 x 915	62	
	2456/7016	400	160	985 x 590	1080 x 590 x 915	48	
Workshop carts with skirting	12450/7016	400	160	985 x 590	1080 x 590 x 995	71	
	12452/7016	400	160	985 x 590	1080 x 590 x 995	67	
	12456/7016	400	160	985 x 590	1080 x 590 x 995	53	
Drawer subdivison set	2146	-	-	-	-	-	

#### Workshop carts

Steel construction.

Worktop composite panel 20 mm.

2 swivel and 2 fixed-wheel castors, TPE tyres 160 x 40 mm, swivel castors wheels with lock. Powder coated, carcass grey RAL 7035, front anthracite grey RAL 7016.

For technical reasons relating to transport the working platform the worktop and the wheels are not mounted. Easy self assembly.

Capacity per shelve 80 kg.

#### 2450/7016

With 1 cupboard, 1 fixed and 2 adjustable shelves, and drawers with ball bearing slide. Centrally lockable by cylinder lock.

6 drawers H x W x D: 95 x 280 x 470 mm Capacity per drawer 35 kg.

#### 2452/7016

With 1 cupboard, 1 fixed and 2 adjustable shelves, and drawers with ball bearing slide. Centrally lockable by cylinder lock.

4 drawers H x W x D

1 pc. 105 x 280 x 470 mm 2 pcs. 160 x 280 x 470 mm 1 pc. 210 x 280 x 470 mm

Capacity per drawer 35 kg.

#### 2456/7016

With 1 cupboard with double door without separation wall. 2 adjustable shelves. Doors centrally lockable by cylinder lock. Maximum opening angle 120°.

Useful depth: 873 mm Useful width: 465 mm Opening width: 784 mm

#### 12450/7016 | 12452/7016 | 12456/7016

Workshop carts with skirting on three sides 80 mm high, made of powder coated steel sheet.



#### **Pallet Dollies**

For pallets and lattice boxes. Sturdy sectional steel construction with 4 catch corners for stacking, powder coated, anthracite grey RAL 7016. 2 swivel and 2 fixed-wheel castors. Castors with wheel lock, according to the EN 1757-3 (safety of platform trolleys).

#### 22801/7016

#### Capacity 750 kg

TPE tyres 200 x 40 mm, hubs with ball bearings. Very low starting, rolling and swivelling resistance. Tyres are nonmarking (trackless). Low-noise running on even flooring.

#### 22881/7016

#### Capacity 1050 kg

Polyamide wheels 200 x 50 mm, hubs with roller bearings. Low rolling resistance, high chemical resistance, non marking. Road noise.

#### 22811/7016

#### Capacity 1200 kg

Elasticated solid rubber tyres 200 x 50 mm, blue-grey "trackless", hubs with ball bearings. Low rolling resistance, easy movement, no road noise.

#### **Trolleys for standard** tugger trains

#### 23891/7016 23892/7016

#### Capacity 1050 kg

Suitable for transport on standard tugger trains. Resilient angle steel design with corners supports.

Powder coated in anthracite grey RAL 7016. swivel castors with polyamide wheels 200 x 50 mm white, but 1 castor is electrically conductive, black polypropylene wheel body, hub with precision ball bearings. 2 swivel castors with full locking device in the lead diagonal layout.

Ground clearance: 235 mm



22801/7016



22881/7016



22811/7016



23891/7016 | 23892/7016



Extra charge for 1 swivel castor with directional locking device instead of 1 swivel castor without locking device.

4 x 90° degrees locking provides good directional stability in longitudinal and transversal direction. Fixed operating lever underneath the frame, not protruding. To be operated from the long side. Easy reach in any castor position.

German patent 10 2016 110 300.4 Special equipment for 23891/7016 and 23892/7016.



Extra charge for 2 swivel castors with fixed locking device operating levers instead of the swivel castors with pivoting operating levers.

Fixed operating levers underneath the frame, not protruding. To be operated from the long side. Easy reach in any castor position. Ground clearance increased to 237 mm, overall height to 282

Special equipment for 23891/7016 and 23892/7016.

	Order no.	Capacity kg	Platform size L x W mm	For pallet size L x W mm	Outside dimensions L x W x H mm	Loading height mm	Net weight kg		
Pallet Dollies	22801/7016	750	1210 x 810	1200 x 800	1255 x 855 x 329	282	34		
	22881/7016	1050	1210 x 810	1200 x 800	1255 x 855 x 329	282	33		
	22811/7016	1200	1210 x 810	1200 x 800	1255 x 855 x 329	282	35		
Trolleys for stand-	23891/7016	1050	1050 1210 x 810 1200 x 800 1255 x 855 x 327 280 34						
ard tugger trains	23892/7016	1050	1210 x 1010	1200 x 1000	1255 x 1055 x 327	280	34		
	23990		1 swivel castor with directional locking device						
	23991	2 swivel castors with fixed locking device operating levers							





















22892/7016



				Height	mm		
Order no.	Capacity kg	Platform size L x W mm	For pallet size L x W mm	without pallet dolly	with pallet dolly	Net weight kg	
22921/7016	1200	1210 x 810	1200 x 800	370	652	19	
22892/7016	Self-locking push handle						

#### **Stacking frames** for pallet dollies 22921/7016

For parking flat pallets and pallet cages at an ergonomically comfortable level. Angle steel construction with catch corners, sturdy tubular supports with base plates. Stable support tubes with foot plates, to be inserted into corner sleeves at the stacking frame. Powder coated, anthracite grey RAL 7016.

Stacking frames can be bolted tight with the pallet dolly via base plates and bolting set (included in delivery).

#### Self-locking push handle 22892/7016

Self-locking push handle for pallet dollies from 800 mm width. For comfortable and ergonomic moving of empty and loaded pallet dollies. Sturdy tubular steel construction with strong support claws. Handle and cross tube with softgrip. In unlocked position movable via two auxiliary rollers.

**Utility patent** 20 2014 010 367

## **EURO BOX ROLLERS | SHELVED ROLLERS**



# Mobile tilting stands 3270/7016

For plastic boxes, steel plate boxes, wire baskets etc., adjustable in height and mobile. Sectional steel-/ tubular construction with steelplate platform. Powder coated anthracite grey RAL 7016. 4 swivel castors with TPE tyres, hubs with bush bearing, 2 wheels with locks.

Steel plate platform with all side rim, 20 mm high. Not inclinable, adjustable in height in intervals of 25mm.

Height adjustable from 720 - 995 mm.

#### **Euro box rollers**

Compatible for Euro boxes 600 x 400 mm, powder coated anthracite grey RAL 7016.
4 swivel castors with TPE tyres, hubs with groove ball bearing.
2 wheels with locks, according to the European Standard EN 1757-3 (safety of platform trolleys).

Flat packed delivery.

#### 13580/7016

Open angle steel construction.

#### 13540/7016

Roller with 2 platforms. Both platforms of derived timber material board housed in frames, rim 15 mm high.
Clearance between platforms 400 mm.

Loading height 194/623 mm. Capacity of upper shelf 100 kg.

#### 135400/7016

as 13540/7016, but with tubular push bar. Loading height 194/623 mm.

#### 1384/7016

Euro box cart, tubular and sectional steel construction, bolted. Variable use of shelf frames, distance 100 mm, angle when inclined 15° and 30°. Shelf heights:
311, 611, 911, 1211, 1511 mm Capacity per shelf 80 kg.

With 5 platforms made of derived timber material boards, rim 13 mm high.











	Order no.	Capacity kg	Wheel-Ø mm	Platform size L x W mm	Outside dimensions L x W x H mm	Net wheight kg	
Mobile tilting stands	3270/7016	150	75	605 x 405	605 x 405 x 995	17	
Euro box rollers	13580/7016	250	125	605 x 405	605 x 405 x 209	9	
	13540/7016	250	125	605 x 408	677 x 414 x 638	17	
	135400/7016	250	125	605 x 408	747 x 414 x 970	18	
Euro box cart	1384/7016	400	160	1240 x 610	1372 x 685 x 1686	109	

# **SHELVED TROLLEYS | BOX CARTS**













Reinforcement struts increases the capacity of inserted shelves.









Vertical locking rod with turning lever and cylinder lock.



TOTALSTOP - the fetra central brake system With only one foot the rotation of wheels and the swivelling movement of both swivel castors can be securely locked. The brake pedal is always visible to the operator.

Standard with TOTALSTOP.



	Order no.	Capacity kg	Platform size L x W mm	Outside dimensions L x W x H mm	Shelf heights mm	Net weight kg	
Shelved	8301/7016	600	1000 x 600	1169 x 609 x 1800	269, 669, 1069, 1469	64	
trolleys	8302/7016	600	1000 x 700	1169 x 709 x 1800	269, 669, 1069, 1469	69	
	8303/7016	600	1200 x 800	1369 x 809 x 1800	269, 669, 1069, 1469	86	
Box carts	5392/7016	750	1000 x 680	1170 x 745 x 1792	292, 582, 882, 1182, 1482	144	
	5393/7016	750	1200 x 780	1370 x 845 x 1792	292, 582, 882, 1182, 1482	175	
Add. shelves	1325/7016	for Box cart 5392/7016					
	1926/7016	for Box cart 5393/7016					

#### Shelved trolleys box carts

Tubular and sectional steel or angle steel, welded and powder coated anthracite grey RAL 7016. 1 fix and 3 or 4 shelves made of special wood material boards, surface grey.

Variable use of shelves, in a grid of 100 mm.

Capacity per shelf 90 kg. 2 swivel and 2 fixed-wheel castors, TPE tyres 200 x 40 mm, hubs with groove ball bearing.

#### **Shelved trolleys** Modular system 8301/7016 - 8303/7016

Bolted construction. Swivel castors with wheel locks, according to the European Standard EN 1757-3 (safety of platform trolleys).

#### **Shelves**

Additional charge or price reduction for shelves including 1 pair of support brackets.

Size mm	Order no.
1000 x 600	E8101ETAW/7016
1000 x 700	E8102ETAW/7016
1200 x 800	F8103FTAW/7016

#### Reinforcement struts for shelved trolleys

With flanges for two-point screw attachement. 1 pair per trolley is included. Capacity per shelf is 150 kg

instead of 90 kg. If more shelves need to have

an increased capacity, please order reinforcement struts correspondingly.

#### Reinforcement struts 1 additional pair for 1 shelf

Size mm	Order no.
1000 x 600	E8101VK/7016
1000 x 700	E8102VK/7016
1200 x 800	E8103VK/7016

#### **Box carts** 5392/7016 | 5393/7016

in angle steel construction with tubular handlebar and with 2-leaf door of angle steel with welded wire lattice. Delivery includes 4 shelves. Wire lattice 40 x 40 x 4 mm, completely welded and powder coated anthracite grey RAL 7016.

1 fixed and 4 detachable wood material shelves, surface grey. 2 swivel and 2 fixed-wheel castors with TPE tyres, hubs with groove ball bearing.

**Accessories** on pages 183-185





# Tubular steel truck B1330L/7016

Handy tubular steel truck with steel sheet blades, sturdy welded construction, anthracite grey RAL 7016. Safety grips.
Steel sheet front shovel mountable, therefore exchangeable.
Pneumatic tyres on synthetic rims, hubs with roller bearings.
Curved top bar and transversal struts. For safe transport of circular items such as rolls, cans, buckets etc.
With replaceable synthetic rockers.
Flat packed delivery.

Utility patent 20 2004 010 071.1



B1330L/7016

	Order no.	Capacity kg	Height mm	Blade length mm	Blade width mm	Total width mm	Pneumatic tyres mm	Net wheight kg	
Tubular steel truck	B1330L/7016	300	1300	250	320	580	260 x 85	15	

# > Further devices in anthracite grey can be found on the following pages:







Page 178

# DOLLIES WITH GOOSENECK HANDLES



#### **DOLLIES WITH HANDLES**





Dollies with gooseneck

Swivel castors with wheel locks, according to the European Standard EN 1757-3 (safety of platform trolleys).



Platform made of derived timber material boards housed in the frames, surface beech grain.

#### 1163\*

bearing.

Platform made of sheet steel, flush with frame, steel sheet 2 mm thick, powder coated.

#### 2167\*

with detachable plastic box 600 x 400 x 220 mm. Frame made of angular steel, 610 x 410 mm, without wooden platform. Shaft with bolt connection, powder coated blue RAL 5007.

#### 1164

with platform made of wooden, handles bolted on. Capacity upper shelf 100 kg.

#### 1197

with 2 sheet steel platforms, flush with frames, steel sheet 2 mm thick, powder coated.

\* Can not be fitted with TOTALSTOP.













	Order no.	Capacity kg	Platform size L x W mm	Outside dimensions L x W x H mm	Shelf heights mm	Net weight kg	
Dollies with	1158*	200	600 x 450	860 x 450 x 860	195	11	
gooseneck handles	1161*	250	600 x 500	890 x 500 x 860	195	12	
	1163*	250	600 x 500	890 x 500 x 860	195	14	
	2167*	250	610 x 410	890 x 410 x 860	209	13	
	1164	250	600 x 450	860 x 450 x 875	195, 770	19	
	1197	250	600 x 450	860 x 450 x 875	195, 770	21	















#### Net weight kg Order no. Wheel-Ø Platform size L x W mm Outside dimensions L x W x H mm Shelf heights Capacity kg **Small dollies** 1165 400 125 500 x 500 500 x 500 x 183 183 11 1166 400 125 500 x 500 500 x 500 x 199 199 13 1169 400 125 600 x 600 600 x 600 x 199 199 16 1170 400 125 700 x 700 700 x 700 x 199 199 19 2166 400 125 500 x 500 500 x 500 x 201 201 14 2173 400 125 600 x 600 600 x 600 x 201 201 17 2174 400 125 700 x 700 700 x 700 x 201 201 20 1167 400 125 500 x 500 500 x 500 x 185 185 14,5 1187 250 125 500 x 500 500 x 500 x 184 184 9 125 Bale cradle dolly 1168 400 500 x 500 500 x 500 x 288 288 13

#### **Dollies**

made of angular steel, welded, powder coated, blue RAL 5007, 4 swivel castors with TPE tyres, hubs with precision deep groove ball bearing.

2 swivel castors with wheel locks, according to the European Standard EN 1757-3 (safety of platform trolleys).

#### 1165

with open frame.

#### 1166 | 1169 | 1170

with wooden platform.

#### 2166 | 2173 | 2174

with wooden platform covered with corrugated rubber.

#### 1167

with chequer plate platform.

#### 1187

with aluminium platform with ribbed structure.

#### 1168

with cradle for reels, bales etc.

Accessories on pages 183-185

# **STOREROOM TROLLEYS**



#### STOREROOM TROLLEYS















	Order no.	Capacity kg	Wheel-Ø mm	Platform size L x W mm	Outside dimensions L x W x H mm	Net weight kg	
Storeroom trolleys	1200	250	125	850 x 450	1100 x 450 x 910	14	
	1202	250	125	1000 x 600	1250 x 600 x 910	19	
	2100	400	160	850 x 500	1030 x 505 x 953	21	
	2102	400	160	1000 x 700	1180 x 705 x 953	29	
Table top carts	1600	200	125	850 x 500	1030 x 500 x 1020	25	
	1602	200	125	1000 x 600	1180 x 600 x 1020	28	
	1800	200	125	850 x 500	1030 x 500 x 1020	34	
	1802	200	125	1000 x 600	1180 x 600 x 1020	40	
	2600	400	160	850 x 500	970 x 505 x 968	29	
	2602	400	160	1000 x 700	1120 x 705 x 968	41	
	2610	400	160	850 x 500	970 x 505 x 968	36	
	2612	400	160	1000 x 700	1120 x 705 x 968	51	

#### Storeroom trolleys 1200 | 1202 | 2100 | 2102

Tubular steel, welded construction, powder coated, blue RAL 5007. Platform made of derived timber material board, beech decor surface.

2 swivel and 2 fixed-wheel castors, TPE tyres, hubs groove ball bearing. Swivel castors with wheel locks, according to the European Standard EN 1757-3 (safety of platform trolleys).

Loading height with wheel Ø of 125 mm: 206 mm wheel Ø of 160 mm: 233 mm

#### **Table top carts**

Modular system, platform and pushbar with screw connection, upper shelves can be inserted. Disassembled on delivery. Welded tubular or sectional steel construction, powder coated, blue RAL 5007. Shelves made of derived timber material board, beech decor surface.

2 swivel and 2 fixed-wheel castors, TPE tyres, hubs groove ball bearing. Swivel castors with wheel locks, according to the European Standard EN 1757-3 (safety of platform trolleys).

#### 1600 | 1602

Shelf heights: 209/826 mm Capacity upper shelf 80 kg.

#### 1800 | 1802

Construction as above, but with 3 shelves.

Shelf heights: 209/515/826 mm

Capacity upper and middle shelf 80 kg.

#### 2600 | 2602

Top shelves with screw connection. Height of shelves 233/736 mm

Capacity upper shelf 120 kg.

#### 2610 | 2612

Construction as above, but with 3 shelves.

Shelf heights with 233/485/736 mm

Capacity upper and middle shelf 120 kg.

Accessories on pages 183-185

## 10 years warranty

# Aluminium platform trolley 3120

with foldable tubular push handle, closed platform with anti-slip surface, sturdy rounded edge profiles. Tubular push handle with wide strut and sturdy hinged mounting.

2 swivel and 2 fixed-wheel castors, solid rubber tyres, hubs with plain bearing. Swivel castors with wheel locks.

Flat packed delivery.



Shelves made of pressed steel plate, powder coated blue RAL 5007, with adhered anti-slip covering and all round protective strip. Foldable tubular push handle, with wide cross strut, powder coated, finished bright galvanized.

2 swivel and 2 fixed-wheel castors. Swivel castors with wheel locks. Hubs with plain bearing. Flat packed delivery.

#### 3112 | 3113

Table top cart with 2 or 3 shelves. Fixed tubular push handle, bright galvanized.

Shelf heights:

3112 = 140/655 mm

3113 = 140/390/655 mm

Capacity upper and middle shelf 60 kg.

#### Plastic platform trolley

Platforms made of plastic with anti-slip surface. In blue colour. Tubular push handle.
2 swivel and 2 fixed-wheel castors, solid rubber tyres, hubs with plain bearing. Flat packed delivery.

#### 3130

Foldable tubular push handle, with wide cross strut and finished bright galvanized.

#### 3132

Table top cart with 2 shelves, tubular push handle, fixed, bright galvanized.

Shelf heights: 175/715 mm

Capacity upper and middle shelf 80 kg.

Accessories on pages 183-185 are not available for the trolleys on this page.













	Order no.	Capacity kg	Wheel-Ø mm	Platform size L x W mm	Outside dimensions L x W x H mm	Net weight kg	
Alu platform trolley	3120	150	100	740 x 480	760 x 495 x 885	10	
All-steel trolleys	3100	150	100	740 x 480	760 x 495 x 860	12,5	
	3101	250	125	910 x 610	920 x 630 x 890	18,5	
	3112	120	100	740 x 480	760 x 495 x 860	21	
	3113	120	100	740 x 480	760 x 495 x 860	26	
Plastic platform trolley	3130	200	125	810 x 500	815 x 540 x 890	13	
	3132	200	125	810 x 500	815 x 540 x 890	18,5	

# **COLLAPSIBLE CARTS**



Folding mechanism: Easy and quick operatable by foot. Ready to use in a few seconds.













#### **Collapsible carts** 1132 | 1154

Tubular steel cart, powder coated, with platform made of derived timber material boards. Surface beech grain. Handlebar folds onto platform.

2 swivel and 2 fixed-wheel castors, TPE tyres, hubs groove ball bearing. Swivel castors with wheel locks, according to the European Standard EN 1757-3 (safety of platform trolleys).

Loading height with wheel Ø of 125 mm: 205 mm wheel Ø of 160 mm: 230 mm

#### 1133 | 1134

as 1132 | 1154, but tubular aluminium cart with aluminium platform.

#### 1140 | 1141

as 1132 | 1154, but with 2 handlebars foldable onto platform. Foldable table platform made of steel tube, platform made of derived timber material boards.

Shelf heights: 1140 = 205/860 mm 1141 = 230/885 mm

Capacity upper platform 80 kg.

German Patent 100 62 425

#### 1180 | 1181

as 1140 | 1141, but tubular aluminium cart with aluminium platforms.











1180 | 1181

	Order no.	Capacity kg	Wheel-Ø mm	Platform size L x W mm	Outside dimensions L x W x H mm	Net weight kg	
Collapsible carts	1132	250	125	720 x 450	815 x 470 x 930	16	
	1154	250	160	900 x 600	995 x 620 x 965	25	
	1133	200	125	720 x 450	815 x 470 x 930	11	
	1134	200	160	900 x 600	995 x 620 x 965	18	
	1140	250	125	720 x 450	900 x 470 x 900	26	
	1141	250	160	900 x 600	1080 x 620 x 930	40	
	1180	200	125	720 x 450	900 x 470 x 900	18	
	1181	200	160	900 x 600	1080 x 620 x 930	27	

# 10 years Warranty TOTALSTOP

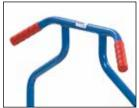
# **COLLAPSIBLE CARTS | OPTILINER**



2500-K | 2501-K | 2502-K | 2503-K







**Optiliner handle**Ergonomic handle for a better pushing comfort.

#### Collapsible carts 2500-K | 2501-K | 2502-K | 2503-K

Tubular steel and profile steel welded, powder coated, with platform made of derived timber material boards. Surface beech grain. Handlebar foldable onto platform. 2 swivel and 2 fixed-wheel castors, TPE tyres, hubs with groove ball bearing. Swivel castors with wheel locks, according to the European Standard EN 1757-3 (safety of platform trolleys).

#### **Optiliner**

This ideal handle is the ergonomic alternative to the classical pushbar.

Construction as collapsible cart 1132, but with red derived timber material boards surface.

#### 3301

Loading height: 230 mm total height hinged: 355 mm

#### 3601

as Optiliner but without hinged grip. Shelf heights: 230/735 mm Capacity upper shelf 200 kg.

	Order no.	Capacity kg	Wheel-Ø mm	Platform size L x W mm	Outside dimensions L x W x H mm	Net weight kg	
Collapsible carts	2500-K	500	160	850 x 500	907 x 509 x 1057	24	
	2501-K	600	200	1000 x 600	1120 x 609 x 1099	28	
	2502-K	600	200	1000 x 700	1120 x 709 x 1099	32	
	2503-K	600	200	1200 x 800	1325 x 809 x 1099	37	
Optiliner	3301	400	160	900 x 600	1010 x 620 x 1030	25	
	3601	400	160	900 x 600	1115 x 600 x 1030	34	

Accessories on pages 183-185


# **MULTIVARIO-CARTS**





















platforms for MultiVario transporters (for details see page 184)

Waterproof and more

	Order no.	Capacity kg	Wheel-Ø mm	Platform size L x W mm	Outside dimensions L x W x H mm	Net weight kg	
Open carts	2500	500	160	850 x 500	975 x 509 x 948	23	
	2501	600	200	1000 x 600	1125 x 609 x 990	27	
	2502	600	200	1000 x 700	1125 x 709 x 990	30	
	2503	600	200	1200 x 800	1325 x 809 x 990	35	
Open carts with platform	2500B	500	160	850 x 500	975 x 509 x 948	28	
made of sheet steel	2501B	600	200	1000 x 600	1125 x 609 x 990	35	
	2502B	600	200	1000 x 700	1125 x 709 x 990	38	
	2503B	600	200	1200 x 800	1325 x 809 x 990	47	
Stanchioned trolleys	2580	500	160	850 x 500	1100 x 509 x 923	24	
	2581	600	200	1000 x 600	1250 x 609 x 960	29	
	2582	600	200	1000 x 700	1250 x 709 x 960	32	
	2583	600	200	1200 x 800	1450 x 809 x 960	37	
Platform trolleys	2590	500	160	850 x 500	919 x 509 x 228	22	
	2591	600	200	1000 x 600	1069 x 609 x 270	25	
	2592	600	200	1000 x 700	1069 x 709 x 270	30	
	2593	600	200	1200 x 800	1269 x 809 x 270	35	

#### MultiVario-Transporter Modular system

The MultiVario-Transporter can be altered, interchanged and supplemented in many ways. The system components are simply inserted into the basic element 2590-2593 and bolted tight.

Tubular steel and profile steel welded, powder coated, surface durably protected, resistant to impact and scratches. Platform made of derived timber material boards, surface beech design.

2 swivel and 2 fixed-wheel castors, TPE tyres, 160 x 40 or 200 x 40 mm, hubs with groove ball bearing.

Swivel castors with wheel locks, according to the European Standard EN 1757-3 (safety of platform trolleys).

Height of loading platform:

TPE 160 Ø = 228 mm TPE 200 Ø = 270 mm Pneumatic tyres 220 Ø = 285 mm

#### **Open carts** 2500B - 2503B

Platform made of sheet steel, flush with frame, welded, powder coated RAL 5007.

#### Stanchioned trolleys 2580 - 2583

Stanchions 693/640 mm long

#### **Accessories MultiVario**

- Different tyres
- 4 swivel castors
- Protective edge
- · Protective wheels
- Clip board and wire basket
- Softgrip push handle
- Dead man brake
- Collapsible push handle
- Electric drive unit
- Scanner holder
- Waterproof platforms
- PVC panel
- Scoring rubber
- Tablet holder
- Bottle holder
- Paper roll holder
- Waste collector Storage tray
- Directional locking

Accessories on pages 183-185

# 10 years Warranty TOTALSTOP

#### MultiVario-Transporter Modular system

The MultiVario-Transporter can be altered, interchanged and supplemented in many ways. The system components are simply inserted into the basic element 2590-2593 and bolted tight.

Tubular steel and profile steel welded, powder coated, surface durably protected, resistant to impact and scratches. Platform made of derived timber material boards, surface beech design.

2 swivel and 2 fixed-wheel castors, TPE tyres, 160 x 40 or 200 x 40 mm, hubs with groove ball bearing.

Swivel castors with wheel locks, according to the European Standard EN 1757-3 (safety of platform trolleys).

Height of loading platform:

TPE 160  $\emptyset$  = 228 mm TPE 200  $\emptyset$  = 270 mm Pneumatic tyres 220  $\emptyset$  = 285 mm

#### Panelled end platform carts Double open side platform carts 2510 - 2513 | 2520 - 2523

Panelled end made of derived timber material boards, surface beech grain.

End panel height: 500 mm

#### Open sided platform carts Closed platform carts 2530 - 2533 | 2550 - 2553

Panelled ends and panelled sides made of derived timber material boards, surface beech grain.

End panel height: 500 mm Side panel height: 500 mm

Closed platform cart with one detachable side panel.











	Order no.	Capacity kg	Wheel-Ø mm	Platform size L x W mm	Outside dimensions L x W x H mm	Net weight kg	
Panelled end platform	2510	500	160	850 x 500	970 x 509 x 948	27	
carts	2511	600	200	1000 x 600	1120 x 609 x 990	31	
	2512	600	200	1000 x 700	1120 x 709 x 990	36	
	2513	600	200	1200 x 800	1320 x 809 x 990	42	
Double open-side	2520	500	160	850 x 500	1030 x 509 x 948	31	
platform carts	2521	600	200	1000 x 600	1180 x 609 x 990	37	
	2522	600	200	1000 x 700	1180 x 709 x 990	43	
	2523	600	200	1200 x 800	1380 x 809 x 990	49	
Open sided platform carts	2530	500	160	850 x 500	1030 x 509 x 948	36	
	2531	600	200	1000 x 600	1180 x 609 x 990	42	
	2532	600	200	1000 x 700	1180 x 709 x 990	49	
	2533	600	200	1200 x 800	1380 x 809 x 990	56	
Closed platform carts	2550	500	160	850 x 500	1030 x 509 x 948	41	
	2551	600	200	1000 x 600	1180 x 609 x 990	48	
	2552	600	200	1000 x 700	1180 x 709 x 990	54	
	2553	600	200	1200 x 800	1380 x 809 x 990	63	

Accessories on pages 183-185







1520 | 1521 | 1522 | 1523







	Order no.	Capacity kg	Wheel-Ø mm	Platform size L x W mm	Outside dimensions L x W x H mm	Net weight kg	
Panelled end platform	1510	500	160	850 x 500	970 x 509 x 948	26	
carts	1511	600	200	1000 x 600	1120 x 609 x 990	29	
	1512	600	200	1000 x 700	1120 x 709 x 990	34	
	1513	600	200	1200 x 800	1320 x 809 x 990	40	
Double open-side	1520	500	160	850 x 500	1030 x 509 x 948	29	
platform carts	1521	600	200	1000 x 600	1180 x 609 x 990	33	
	1522	600	200	1000 x 700	1180 x 709 x 990	39	
	1523	600	200	1200 x 800	1380 x 809 x 990	45	
Open sided platform carts	1530	500	160	850 x 500	1030 x 509 x 948	32	
	1531	600	200	1000 x 600	1180 x 609 x 990	36	
	1532	600	200	1000 x 700	1180 x 709 x 990	42	
	1533	600	200	1200 x 800	1380 x 809 x 990	48	
Wire cage carts	1550	500	160	850 x 500	1030 x 509 x 948	35	
	1551	600	200	1000 x 600	1180 x 609 x 990	40	
	1552	600	200	1000 x 700	1180 x 709 x 990	45	
	1553	600	200	1200 x 800	1380 x 809 x 990	53	

#### MultiVario-Transporter Modular system

The MultiVario-Transporter can be altered, interchanged and supplemented in many ways. The system components are simply inserted into the basic element 2590-2593 and bolted tight.

Tubular steel and profile steel welded, powder coated, surface durably protected, resistant to impact and scratches. Platform made of derived timber material boards, surface beech design.

2 swivel and 2 fixed-wheel castors, TPE tyres, 160 x 40 or 200 x 40 mm, hubs with groove ball bearing.

Swivel castors with wheel locks, according to the European Standard EN 1757-3 (safety of platform trolleys).

Height of loading platform:

TPE 160 Ø = 228 mm TPE 200 Ø = 270 mm Pneumatic tyres 220 Ø = 285 mm

Panelled end platform carts Double open side platform carts 1510 - 1513 | 1520 - 1523

Ends made of wire lattice 50 x 50 x 4 mm.

End panel height: 500 mm

# Open sided platform carts Wire cage carts

1530 - 1533 | 1550 - 1553

Ends and sides made of wire lattice 50 x 50 x 4 mm.

Height of ends: 500 mm Height of sides: 500 mm

Wire cage cart with one detachable side.

Accessories on pages 183-185

#### Box carts 2560 | 2561 | 2562 | 2563

Ends and sides made of derived timber material boards, Height of sides 250 mm. All sides singly detachable.

Interior width = platform width – 60 mm

#### Side frame carts 1580 | 1581 | 1582 | 1583

Height of side frames 720 mm Interior width = platform width – 60 mm

#### Bale trolleys 2541 | 2542 | 2543

Sides made of derived timber material boards, surface beech grain.

Height of sides 620/750 mm Interior width = platform width – 60 mm

#### Bale trolleys 2571 | 2572 | 2573

2 tubular steel side frames with intermediate uprights at intervals of approx. 130 mm. Height of sides 750 mm Interior width = platform width – 60 mm











	Order no.	Capacity kg	Wheel-Ø mm	Platform size L x B mm	Outside dimensions L x W x H mm	Net weight kg	
Box carts	2560	500	160	850 x 500	970 x 509 x 948	30	
	2561	600	200	1000 x 600	1120 x 609 x 990	36	
	2562	600	200	1000 x 700	1120 x 709 x 990	40	
	2563	600	200	1200 x 800	1320 x 809 x 990	46	
Side frame carts	1580	500	160	850 x 500	910 x 509 x 948	29	
	1581	600	200	1000 x 600	1060 x 609 x 990	35	
	1582	600	200	1000 x 700	1060 x 709 x 990	40	
	1583	600	200	1200 x 800	1260 x 809 x 990	44	
Bale trolleys	2541	600	200	1000 x 600	1060 x 609 x 1025	42	
	2542	600	200	1000 x 700	1060 x 709 x 1025	45	
	2543	600	200	1200 x 800	1260 x 809 x 1025	54	
	2571	600	200	1000 x 600	1060 x 609 x 1025	39	
	2572	600	200	1000 x 700	1060 x 709 x 1025	42	
	2573	600	200	1200 x 800	1260 x 809 x 1025	48	

# **TABLE TOP CARTS**



#### **HEAVY TABLE TOP CARTS**



#### Heavy table top carts Modular system

Tubular steel and sectional steel, welded and powder-coated, surface durably protected, resistant to impact and scratches, shelves made of derived timber material boards, surface beech grain.

2 swivel and 2 fixed-wheel castors with TPE tyres 160 x 40 mm resp. 200 x 40 mm.

Swivel castors with wheel locks, according to the European Standard EN 1757-3 (safety of platform trolleys).

Capacity upper and middle shelf 200 kg.



Square platforms 600 x 600 mm.

2 shelves.

#### 2400 | 2401 | 2402 | 2403

Rectangular platforms in 4 sizes.

2 shelves.

#### 2420 | 2421 | 2422 | 2423

Rectangular platforms in 4 sizes.

3 shelves.

#### 2440 | 2441 | 2442 | 2443

Rectangular platforms in 2 sizes.

4 shelves.









2440 | 2441 | 2442 | 2443



Steel plate drawer

Add-on kit for table top carts, with ball pull-out and cylinder lock. H x W x D inside 105 x 410 x 475 mm. (2 kits per cart possible, for type 2496, 2400 and 2420 1 kit per cart available.)

Can not be retrofited.



Drawer subdivision-set

made of galvanized steel sheet, insertable. 2 longitudinal partitions and 6 dividing sheets.



Scanner holder

For details see page 185.



Height adjustable handle

For details see page 185.

	Order no.	Capacity kg	Wheel-Ø mm	Platform size L x W mm	Outside dimensions L x W x H mm	No. of shelves	Shelf heights mm	Net weight kg	
Table top carts	2496	500	160	600 x 600	737 x 609 x 860	2	228, 860	32	
	2400	500	160	850 x 500	1047 x 509 x 860	2	228, 860	36	
	2401	600	200	1000 x 600	1197 x 609 x 900	2	270, 900	44	
	2402	600	200	1000 x 700	1197 x 709 x 900	2	270, 900	49	
	2403	600	200	1200 x 800	1397 x 809 x 900	2	270, 900	58	
	2420	500	160	850 x 500	1047 x 509 x 860	3	228, 544, 860	50	
	2421	600	200	1000 x 600	1197 x 609 x 900	3	270, 585, 900	61	
	2422	600	200	1000 x 700	1197 x 709 x 900	3	270, 585, 900	67	
	2423	600	200	1200 x 800	1397 x 809 x 900	3	270, 585, 900	79	
	2440	500	160	850 x 500	1047 x 509 x 1179	4	228, 544, 860, 1179	64	
	2441	600	200	1000 x 600	1197 x 609 x 1218	4	270, 585, 900, 1218	78	
	2442	600	200	1000 x 700	1197 x 709 x 1218	4	270, 585, 900, 1218	88	
	2443	600	200	1200 x 800	1397 x 809 x 1218	4	270, 585, 900, 1218	107	
Steel plate drawer	2149	_	-	-	_	_	=	6	
Drawer subdivset	2148/ES	-	_	-	_	_	_	3	













Paper roll holder mounting kit for trolleys. Suitable for paper rolls up to 210 mm in diameter and 210 mm in width.

For details see page 185.



**Bottle holder** 

Tubular strut with multiple holes, with clamping bracket for attaching in almost any position.

For details see page 185.



Waste collector

with clamp for tube-Ø 27 mm. Suitable for 120 litre rubbish bags. .

For details see page 185.



Tablet holder

For details see page 185.

# Heavy table top carts Modular system

Tubular steel and sectional steel, welded and powdercoated, surface durably protected, resistant to impact and scratches.

- Platforms made of steel sheet, flush with frame, neatly welded, powder coated blue RAL 5007.
- Alternatively trays made of steel sheet, with rim 10 mm high, welded oil-tight.
- 2 swivel and 2 fixed-wheel castors with TPE tyres 160 x 40 mm resp. 200 x 40 mm.

Swivel castors with wheel locks, according to the European Standard EN 1757-3 (safety of platform trolleys).

Capacity upper shelf 200 kg.

# 2496B

Square platforms 600 x 600 mm, platforms made of steel sheet, flush with frame, powder coated.

# 2400B | 2401B | 2402B | 2403B

Rectangular platforms in 4 sizes, made of steel sheet, flush with frame, powder coated.

# 2496W

Square platforms 600 x 600 mm, trays made of steel sheet, with rim 10 mm high, welded oil-tight, powder coated.

# 2400W | 2401W | 2402W | 2403W

Rectangular platforms in 4 sizes, trays made of steel sheet, with rim 10 mm high, welded oil-tight, powder coated.

	Order no.	Capacity kg	Wheel-Ø mm	Platform size L x W mm	Outside dimensions L x W x H mm	No. of shelves	Shelf heights mm	Net weight kg	
Table top carts with	2496B	500	160	600 x 600	737 x 609 x 860	2	228, 860	42	
platforms made of sheet steel	2400B	500	160	850 x 500	1047 x 509 x 860	2	228, 860	45	
	2401B	600	200	1000 x 600	1197 x 609 x 900	2	270, 900	56	
	2402B	600	200	1000 x 700	1197 x 709 x 900	2	270, 900	61	
	2403B	600	200	1200 x 800	1397 x 809 x 900	2	270, 900	78	
Table top carts with	2496W	500	160	600 x 600	737 x 609 x 860	2	228, 860	38	
steel plate trays	2400W	500	160	850 x 500	1047 x 509 x 860	2	228, 860	40	
	2401W	600	200	1000 x 600	1197 x 609 x 900	2	270, 900	50	
	2402W	600	200	1000 x 700	1197 x 709 x 900	2	270, 900	54	
	2403W	600	200	1200 x 800	1397 x 809 x 900	2	270, 900	66	
Paper roll holder	1396	-	_	-	_	_	-	4	
Bottle holder	1391	-	_	-	_	_	-	1	
Waste collector	1397	_	-	_	_	_	-	4	
Tablet holder	28TH	_	_	-	_	_	-	2	

Accessories on pages 183-185

# LIGHT TABLE TOP CARTS



# Light table top carts Modular system

Table top carts, tubular steel welded and powder coated, surface durably protected, resistant to impact and scratches, shelves made of derived timber material boards, in a frame of angle steel, height of rim 12 mm.

2 swivel and 2 fixed-wheel castors with TPE tyres, hubs with groove ball bearing.

Swivel castors with wheel locks, according to the European Standard EN 1757-3 (safety of platform trolleys).

Capacity upper and middle shelf 80 kg.

2740 | 2742 | 2744 | 2746 2750 | 2752 | 2754 | 2756

with a high push bar.

2940 | 2942 | 2944 | 2946 2950 | 2952 | 2954 | 2956

Constructed as above, but with a horizontal push bar.











Paper roll holder
For details see page 185.



Bottle holder
For details see page 185.



Scanner holder
For details see page 185.



**Tablet holder**For details see page 185.

	Order no.	Capacity kg	Wheel-Ø mm	Platform size L x B mm	Outside dimensions L x W x H mm	No. of shelves	Shelf heights mm	Net weight kg	
Table top	2740	300	125	850 x 500	986 x 511 x 1039	2	200, 820	28	
carts	2742	300	125	1000 x 600	1136 x 611 x 1039	2	200, 820	36	
	2744	300	125	1000 x 700	1136 x 711 x 1039	2	200, 820	37	
	2746	300	125	1200 x 800	1336 x 811 x 1039	2	200, 820	48	
	2750	300	125	850 x 500	986 x 511 x 1039	3	200, 510, 820	35	
	2752	300	125	1000 x 600	1136 x 611 x 1039	3	200, 510, 820	49	
	2754	300	125	1000 x 700	1136 x 711 x 1039	3	200, 510, 820	51	
	2756	300	125	1200 x 800	1336 x 811 x 1039	3	200, 510, 820	66	
	2940	300	125	850 x 500	1021 x 511 x 830	2	200, 820	29	
	2942	300	125	1000 x 600	1171 x 611 x 830	2	200, 820	36	
	2944	300	125	1000 x 700	1171 x 711 x 830	2	200, 820	37	
	2946	300	125	1200 x 800	1371 x 811 x 830	2	200, 820	48	
	2950	300	125	850 x 500	1021 x 511 x 830	3	200, 510, 820	36	
	2952	300	125	1000 x 600	1171 x 611 x 830	3	200, 510, 820	49	
	2954	300	125	1000 x 700	1171 x 711 x 830	3	200, 510, 820	51	
	2956	300	125	1200 x 800	1371 x 811 x 830	3	200, 510, 820	66	











**Drawer subdivision-set** made of galvanized steel sheet, insertable. 2 longitudinal partitions and 6 dividing sheets.



Waste collector with clamp for tube-Ø 27 mm. Suitable for 120 litre rubbish

For details see page 185.



See also page 185.

Clip board upright DIN A4



Storage tray See also page 185.

	Order no.	Capacity kg	Wheel-Ø mm	Platform size L x W mm	Outside dimensions L x W x H mm	No. of shelves	Shelf heights mm	Net weight kg	
Table top carts	3740	300	125	850 x 500	986 x 511 x 1039	2	200, 820	31	
	3742	300	125	1000 x 600	1136 x 611 x 1039	2	200, 820	39	
	3760	300	125	850 x 500	986 x 511 x 1039	2	200, 820	33	
	3762	300	125	1000 x 600	1136 x 611 x 1039	2	200, 820	41	
Table top carts	2622	300	125	1000 x 600	1136 x 611 x 1039	2	200, 820	49	
Subdivision-set	2148/ES	-	_	-	-	-	-	3	
Waste collector	1397	-	-	-	-	_	-	4	
Clip board	1290	-	-	-	-	_	-	1	
Storage tray	1381	25	_	-	-	_	_	4	

# Light table top carts Modular system 3740 | 3742 | 3760 | 3762

Tubular steel welded and powder coated, surface durably protected, resistant to impact and scratches, shelves made of derived timber material boards resp. boxes, in a frame of angle steel. Boards with 12 mm rim. Boxes with 45 mm rim.

With a high push bar.

2 swivel and 2 fixed-wheel castors with TPE tyres, hubs with groove ball bearing.

Swivel castors with wheel locks, according to the European Standard EN 1757-3 (safety of platform trolleys).

Capacity upper shelf 80 kg. Inside dimension of boxes LxWxHmm: 810 x 450 x 45 mm when platform size 850 x 500 mm 960 x 550 x 45 mm when platform size 1000 x 600 mm

# 2622

Construction and dimensions as 2742, 2 sheet steel drawers with ball pull-out and cylinder

Inside dimension of drawer HxWxD105 x 415 x 490 mm. Capacity upper shelf 80 kg. Capacity per drawer 25 kg.

**Accessories** on pages 183-185

# **TABLE TOP CARTS WITH TRAYS**



# TABLE TOP CARTS WITH TRAYS







# 4920 | 4922







	Order no.	Capacity kg	Wheel-Ø mm	Platform size L x W mm	Outside dimensions L x W x H mm	No. of shelves	Shelf heights mm	Net weight kg	
Table top	4820	400	160	850 x 500	1021 x 500 x 870	2	207, 829	36	
arts	4822	400	200	1000 x 700	1171 x 700 x 910	2	248, 870	47	
	4830	400	160	850 x 500	1021 x 500 x 870	3	207, 519, 829	46	
	4832	400	200	1000 x 700	1171 x 700 x 910	3	248, 560, 870	61	
	4920	400	160	850 x 500	986 x 500 x 1065	2	207, 829	37	
	4922	400	200	1000 x 700	1136 x 700 x 1105	2	248, 870	50	
	4930	400	160	850 x 500	986 x 500 x 1065	3	207, 519, 829	47	
	4932	400	200	1000 x 700	1136 x 700 x 1105	3	248, 560, 870	64	
	4840	400	160	850 x 500	1021 x 500 x 880	2	207, 829	43	
	4842	400	200	1000 x 700	1171 x 700 x 1020	2	248, 870	55	
	2722	300	125	1000 x 600	1136 x 611 x 1030	2	181, 901	52	

# Table top carts with trays Modular system

Steel construction, welded. Tubular steel hoop and steel plate trays screwed. Trays oiltight, rim 40 mm high, powder coated blue RAL 5007.

2 swivel and 2 fixed-wheel castors with TPE tyres, hubs with groove ball bearing.

Swivel castors with wheel locks, according to the European Standard EN 1757-3 (safety of platform trolleys).

Capacity per upper and middle shelf 200 kg.

# 4840 | 4842

Construction and dimensions as 4820 | 4822, but upper shelf with rim 150 mm.

### 2722

Top steel tray 100 mm high, oil-tight. Base with conical drain and drain tap 1/2".

Grid with mesh width of 31 x 31 mm, loosely inserted, flush at the top, hot-dip galvanised.

Lower steel plate tray 25 mm high, oil-tight.

2 swivel and 2 fixed-wheel castors, solid rubber tyres, hubs with groove ball bearing.

Swivel castors with wheel locks.

Capacity per upper shelf 100 kg.





2722 Example of use

Accessories on pages 183-185

# **WORKSHOP CARTS**



# STEEL SHEET WORKSHOP CARTS







12450/7016





12452/7016







Drawer subdivision-set made of galvanized steel sheet, insertable. 1 longitudinal partition and 4 dividing sheets.

	Order no.	Capacity kg	Wheel-Ø mm	Platform size L x W mm	Outside dimensions L x W x H mm	Net weight kg		
Workshop carts	2450/7016	400	160	985 x 590	1080 x 590 x 915	66		
	2452/7016	400	160	985 x 590	1080 x 590 x 915	62		
	2456/7016	400	160	985 x 590	1080 x 590 x 915	48		
Workshop carts with skirting	12450/7016	400	160	985 x 590	1080 x 590 x 995	71		
	12452/7016	400	160	985 x 590	1080 x 590 x 995	67		
	12456/7016	400	160	985 x 590	1080 x 590 x 995	53		
Drawer subdivison set	2146		1 longitudinal partition and 4 dividing sheets					

# **Workshop carts**

Steel construction.

Worktop composite panel 20 mm.

2 swivel and 2 fixed-wheel castors, TPE tyres 160 x 40 mm, swivel castors wheels with lock. Powder coated, carcass grey RAL 7035, front anthracite grey RAL 7016.

For technical reasons relating to transport the working platform the worktop and the wheels are not mounted. Easy self assembly.

Capacity per shelve 80 kg.

### 2450/7016

With 1 cupboard, 1 fixed and 2 adjustable shelves, and drawers with ball bearing slide. Centrally lockable by cylinder

6 drawers H x W x D: 95 x 280 x 470 mm Capacity per drawer 35 kg.

### 2452/7016

With 1 cupboard, 1 fixed and 2 adjustable shelves, and drawers with ball bearing slide. Centrally lockable by cylinder lock.

4 drawers HxWxD

1 pc. 105 x 280 x 470 mm 2 pcs. 160 x 280 x 470 mm 1 pc. 210 x 280 x 470 mm

Capacity per drawer 35 kg.

### 2456/7016

With 1 cupboard with double door without separation wall. 2 adjustable shelves. Doors centrally lockable by cylinder lock. Maximum opening angle 120°.

Useful depth: 873 mm Useful width: 465 mm Opening width: 784 mm

# 12450/7016 | 12452/7016 12456/7016

Workshop carts with skirting on three sides 80 mm high, made of powder coated steel sheet.

**Accessories** on pages 183-185

# LIGHT WORKSHOP CARTS









# **Light workshop carts** Modular system

Light workshop carts

Tubular steel welded and powder coated, surface durably protected, resistant to impact and scratches, shelves made of derived timber material boards, in a frame of angle steel, height of rim 12 mm.

2 swivel and 2 fixed-wheel castors with TPE tyres, hubs with groove ball bearing.

Swivel castors with wheel locks, according to the European Standard EN 1757-3.

Working height: 820 mm Total heigth: 1040 mm Total length: 1130 mm

Capacity per shelf in cupboards 30 kg, per drawer 25 kg.



3 platforms with all-round skirting, 12 mm high. 1 lockable steel cupboard with 1 fixed and 2 adjustable shelves, 500 mm wide 600 mm deep and 600 mm high. Powder coated, grey carcass RAL 7035, front blue RAL 5007.

Shelf heights: 200, 510, 820 mm

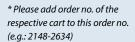
1 platform with all-round skirting, 12 mm high. 2 lockable steel cupboards with 1 fixed and 2 adjustable shelves, 500 mm wide 600 mm deep and 600 mm high.

# 2634

3 platforms with all-round skirting, 12 mm high. Centrally lockable cupboard with 4 drawers (3 x 120 mm high and 1 x 180 mm high) with ball pull-out and pull-out stop. 4/5-pull-out. 500 mm wide, 600 mm deep and 600 mm high. Shelf heights: 200, 510, 820 mm

# 2635

1 platform with skirting, 12 mm high. 1 steel cupboard as 2632 and 1 cupboard with drawers as 2634.















# Steel plate drawer

Add-on kit for table top carts, with ball pull-out and cylinder

Height x Width x Depth inside 105 x 410 x 475 mm.

Can not be retrofited.



# **Drawer subdivision-set**

made of galvanized steel sheet, insertable. 2 longitudinal partitions and 6 dividing sheets. For drawers in cupboards order no. 2148\*. For single drawers order no. 2148/ES.



Paper roll holder For details see page 185.

**Tablet holder** For details see page 185.



	Order no.	Capacity kg	Wheel-Ø mm	Platform size L x W mm	Outside dimensions L x W x H mm	No. of shelves	Net weight kg	
Workshop carts	2632	300	125	1000 x 600	1130 x 600 x 1040	3	61	
	2633	300	125	1000 x 600	1130 x 600 x 1040	1	69	
	2634	300	125	1000 x 600	1130 x 600 x 1040	3	78	
	2635	300	125	1000 x 600	1130 x 600 x 1040	1	87	
Steel plate drawer	2149	_	_	-	=	-	6	
Drawer subdivision-set*	2148	_	-	-	_	-	3	
Drawer subdivision-set	2148/ES	_	_	_	_	-	3	
Paper roll holder	1396	_	-	-	_	-	4	

# **WORKSHOP CARTS WITH WORKTOP**













2436







**Vice** Forged.



Drawer subdivision-set\*

Made of galvanized steel sheet, insertable. 2 longitudinal partitions and 6 dividing sheets



Thermo protected (acc. to VDE) coated cable 3 x 1.5. Add-on kit. Lockable with padlock (not included in delivery).

Cable drum



Drum for compressed air hose 20 m hose, type NW 9 Add-on kit. Lockable with padlock (not included in delivery).



	Order no.	Capacity kg	Wheel-Ø mm	Platform size L x W mm	Outside dimensions L x W x H mm	Net weight kg	
Workshop carts	2435	400	160	1120 x 650	1220 x 650 x 930	68	
	2436	400	160	1120 x 650	1220 x 650 x 930	66	
	2437	400	160	1120 x 650	1220 x 650 x 930	86	
	2438	400	160	1120 x 650	1220 x 650 x 930	94	
Vice, jaw width 100 mm	2144	-	_	-	-	5	
Vice, jaw width 125 mm	2145	-	_	-	-	11	
Drawer subdivison-set*	2148	_	_	_	_	3	
Cable drum	2151	_	_	-	_	5	
Drum for compressed air hose	2153	_	_	_	_	4	

# Workshop carts Modular system

Sectional/tubular steel construction, powder coated, blue RAL 5007, grey carcass RAL 7035.

Surface out of beech plywood, 22 mm thick with skirting on 3 sides, 80 mm high.

2 swivel and 2 fixed-wheel castors with TPE tyres, hubs with groove ball bearing.

Swivel castors with wheel locks, according to the EN 1757-3 (safety of platform trolleys).

Height of surface: 850 mm

### 2435

1 additional shelf and 1 lockable steel cupboard with leaf-door, 1 fixed and 2 adjustable shelves. 500 mm wide, 600 mm deep and 600 mm high.

Shelf heights: 226, 537, 850 mm

### 2436

As 2435 but with 1 additional drawer with ball pull-out and cylinder lock.

H x W x D = 105 x 415 x 490 mm

Without additional shelf.
Shelf heights: 226, 850 mm

# 2437

1 additional shelf and 1 centrally lockable cupboard of drawers,

3 drawers 120 mm high and 1 drawer 180 mm high. Ball pull-out and pull-out lock. 4/5-pull-out.

500 mm wide, 600 mm deep and 600 mm high.

Shelf heights: 226, 537, 850 mm

### 2438

1 steel cupboard and 1 cupboard of drawers as 2435 and 2437.

Capacity per shelf in cupboards 30 kg, 25 kg per drawer.

\* Please add order no. of the respective cart to this order no. (e.g.: 2148-2437)

### Add-on kits

Cable drum and compressed air hose drum also suitable for all table top and workshop carts (pages 42-44).

Accessories on pages 183-185



# Heavy workshop carts Modular system

Steel tube and sectional steel welded, powder coated.
Carcass grey RAL 7035, front blue RAL 5007. Surface durably protected, resistant to impact and scratches, platform made of derived timber material boards, surface beech grain.

2 swivel and 2 fixed-wheel castors with TPE tyres, hubs with groove ball bearing or pneumatic tyres, additional charge.

Swivel castors with wheel locks, according to the European Standard EN 1757-3 (safety of platform trolleys).

Shelf heights: TPE tyres: 270/900 mm Pneumatic tyres: 285/915 mm Capacity upper shelf 200 kg.

# 2432 | 2433

1 lockable steel cupboard with leaf door, 1 fixed and 2 adjustable shelves:

2432: 500 mm wide, 700 mm deep, 600 mm high

2433: 600 mm wide, 800 mm deep, 600 mm high

Powder coated, grey carcass RAL 7035, front blue RAL 5007.

# 2474

1 centrally lockable drawer cupboard with 3 drawers 120 mm high and 1 drawer 180 mm high. Ball bearing slide. 4/5-pull-out. 500 mm wide, 700 mm deep and 600 mm high.

# 2475

2 lockable steel cupboards with 1 fixed and 2 adjustable shelves, 500 mm wide, 700 mm deep and 600 mm high.

# 2476

1 steel cupboard and 1 drawer cupboard as 2432/2474.

Capacity per shelf in cupboards 30 kg, per shelf 25 kg.

\* Please add order no. of the respective cart to this order no. (e.g.: 2148-2474)













# Steel plate drawer

Add-on kit for table top carts, with ball pull-out and cylinder lock.

Height x Width x Depth inside: 105 x 410 x 475 mm.

Can not be retrofited.



# Drawer subdivision-set

Made of galvanized steel sheet, insertable. 2 longitudinal partitions and 6 dividing sheets. For drawers in cupboards order no. 2148\*. For single drawers order no. 2148/ES.



# Table tops

For all types (not suitable for 2433) on this page beech plywood 22 mm, size 1150 x 750 mm, to be bolted onto existing platform.

	Order no.	Capacity kg	Wheel-Ø mm	Platform size L x W mm	Outside dimensions L x W x H mm	Net weight kg	
Workshop carts	2432	600	200	1050 x 700	1197 x 709 x 900	79	
	2433	600	200	1250 x 800	1397 x 809 x 900	86	
	2474	600	200	1050 x 700	1197 x 709 x 900	89	
	2475	600	200	1050 x 700	1197 x 709 x 900	102	
	2476	600	200	1050 x 700	1197 x 709 x 900	114	
Steel plate drawer	2149	-	_	-	-	6	
Drawer subdivision-set*	2148	-	_	-	-	3	
Drawer subdivision-set	2148/ES	-	_	-	-	3	
Table tops	2140	-	_	1150 x 750	-	14	

# **ROLLING DESKS**





# **Rolling desks**

Steel tube and sectional steel welded, bolted construction, powder coated blue RAL 5007. 4 swivel castors with TPE tyres 125 x 32 mm, 2 wheel locks, hubs with plain bearings.

Easy movement across angles and barriers because of the big wheels.

### 5833

Surface made of derived timber material, 605 mm wide und 589 mm deep.

2 screw-down shelves, upper shelf centred shrewable for the possibility of 2 folders on top of each other.

Capacity per shelf 50 kg.

Horizontal writing surface with cut-out as a pen tray.

# 5834

Surface made of derived timber material, 605 mm wide und 589 mm deep.

2 screw-down shelves, upper shelf centred shrewable for the possibility of 2 folders on top of each other.

Capacity per shelf 50 kg.

Writing surface inclined approx. 10°, with stop bar.

# 5835

As 5833, but with 1 lockable steel cupboard (W x D x H: 500 x 600 x 600 mm) with leafdoor. 1 fixed and 2 adjustable shelves. Powder coated carcass RAL 7035, blue front RAL 5007. Capacity per shelf in cupboard 30 kg.

# 5836

As 5834, but with 1 lockable steel cupboard (W x D x H: 500 x 600 x 600 mm) with leafdoor. 1 fixed and 2 adjustable shelves. Powder coated carcass RAL 7035, blue front RAL 5007. Capacity per shelf in cupboard 30 kg.











**Example of use** 

	Order no.	Capacity kg	Wheel-Ø mm	Platform size W x D mm	Outside dimensions W x D x H mm	Surface height mm	Net weight kg	
Rolling	5833	100	125	500 x 600	605 x 610 x 1195	1195	25	
desks	5834	100	125	500 x 600	605 x 610 x 1195	1100, 1195	25	
	5835	100	125	500 x 600	605 x 610 x 1195	1195	46	
	5836	100	125	500 x 600	605 x 610 x 1195	1100, 1195	46	

# **ROLLING DESKS**











### Outside dimensions W x D x H mm Order no. Capacity kg Wheel-Ø Platform size Surface height Net weight WxDmm kg mm mm Rolling 5839 150 125 650 x 650 650 x 650 x 1110 1110 53 desks 5844 150 125 500 x 600 600 x 615 x 1320 1150, 1320 42 5837 100 125 1000 x 600 1105 x 610 x 1195 1100, 1195 39 5838 100 125 1000 x 600 1105 x 610 x 1195 1100, 1195 60

# Rolling desks

Steel tube and sectional steel welded, bolted construction, powder coated blue RAL 5007. 4 swivel castors with TPE tyres 125 x 32 mm, 2 wheel locks, hubs with plain bearings.

Easy movement across angles and barriers because of the big wheels.

### 5839

As 5836, but additionally with 1 lockable keyboard drawer with full extension and pull-out mouse pad. Horizontal writing desk, with cable slots in desktop and cupboard.

Delivery without decoration.

# 5844

1 writing desk made of sheet steel, powder coated carcass RAL 7035. Desktop foldable, with stick-on writing pad, lockable.

2 screw-down shelves, upper shelf centred shrewable for the possiility of 2 folders on top of each other.

Capacity per shelf 50 kg.

Writing surface inclined approx. 18°, with stop bar.

# 5837

surface 1100 mm wide und 589 mm deep, with stop bar.
2 screw-down shelves, upper shelf centred shrewable for the possiility of 2 folders on above each other.

Capacity per shelf 50 kg.

# 5838

As 5837, but with 1 lockable steel cupboard (W  $\times$  D  $\times$  H: 500  $\times$  600  $\times$  600 mm) with leafdoor. 1 fixed and 2 adjustable shelves. Powder coated carcass RAL 7035, blue front RAL 5007.

Capacity per shelf in cupboard 30 kg.









# Roller cupboards 2445

Leaf-door cupboard, lockable, 1 fixed and 2 adjustable shelves, 500 mm wide, 600 mm deep and 600 mm high.

Surface composite panel, 19 mm thick with skirting on 3 sides, 80 mm high.

2 swivel and 2 fixed-wheel castors, TPE tyres.

Swivel castors with wheel locks, according to the European Standard EN 1757-3 (safety of platform trolleys).

Powder coated, grey carcass RAL 7035, blue front RAL 5007. Surface height 800 mm.



Cupboard of drawers, centrally lockable, 3 drawers 120 mm high and 1 drawer 180 mm high. Ball pull-out and pull-out lock otherwise as 2445.

# Rolling desks 2448

As 2445 but instead of a work surface it has a fit-on desk-top made of powder coated steel plate. Desktop foldable.

Surface height 1034/1197 mm.

Writing surface inclined approx. 18°, with stop bar.

# 2449

As 2446 but instead of a work surface it has a fit-on desk-top made of powder coated steel plate. Desktop foldable. Surface height 1034/1197 mm Capacity per shelf in cupboards 30 kg, 25 kg per drawer. Writing surface inclined approx. 18°, with stop bar.

\* Please add order no. of the respective cart to this order no. (e.g.: 2148-2446)











**Drawer subdivision-set\***Made of galvanized steel sheet, insertable. 2 longitudinal partitions and 6 dividing sheets.

	Order no.	Capacity kg	Wheel-Ø mm	Platform size W x D mm	Outside dimensions W x D x H mm	Net weight kg		
Roller cupboards	2445	150	125	650 x 550	650 x 550 x 875	35		
	2446	150	125	650 x 550	650 x 550 x 875	54		
Rolling desks	2448	150	125	-	650 x 550 x 1200	41		
	2449	150	125	_	650 x 550 x 1200	60		
Accessorie	2148*		Drawer subdivison-set					



5862













**Detailed view keyboard drawer** for rolling table 5866.



Blotting pad
For the table board, blue, size 485 x 485 mm.

# Rolling tables 5862

Steel tube and sectional steel welded, bolted construction, powder coated blue RAL 5007. Table board composite panel, 20 mm thick, surface out of beech decoration.

2 screw-down shelves, variable distance of 50 mm, 1 x folder height possible.

4 swivel castors with TPE tyres 125 x 32 mm, 2 wheel locks, hubs with plain bearings.

Capacity per shelf 50 kg.

Table height 910 mm.

Screw-down shelves 300 und 670 mm high, variable distance of 50 mm.

# 5864

As 5862, but with 1 lockable steel cupboard with leaf-door, 1 fixed and 2 adjustable shelves.

Width 500 mm

Depth 600 mm

Height 600 mm

Powder coated, carcass RAL 7035, blue front RAL 5007.

Capacity per shelf in cupboard 30 kg.

# 5866

As 5864, but instead of the middle shelf 1 lockable keyboard drawer, with full extension and pull-out mouse pad.

Table board with cable slot.

Capacity per shelf in cupboard 30 kg.

# 5868

As 5864, but with 2 lockable steel cupboards.

Capacity per shelf in cupboards 30 kg.

	Order no.	Capacity kg	Wheel-Ø mm	Outside dimensions W x D x H mm	Net weight kg	
Rolling tables	5862	150	125	1120 x 650 x 910	42	
	5864	150	125	1120 x 650 x 910	59	
	5866	150	125	1120 x 650 x 910	68	
	5868	150	125	1120 x 650 x 910	76	
Blotting pad	5880	-	_	485 x 485	0,5	

# C+C CARTS



# **CASH AND CARRY CARTS**











**Clip board broadsize DIN A4**See also page 185.



For small items, 600 x 140 x 200 mm. See also page 185.



Deposit locks

Made of high-quality plastic, to be operated easily and safely.

be operated easily and safely.
Suitable for 1 Euro coins.
Wall securing chain

For deposit lock, length 1.20 m.

# Cash and carry carts

Nesting trolleys, thereby reducing storage space by 75%.

Tubular steel construction, powder coated, platform made of anti-skid waterproof plywood boards.

2 swivel and 2 fixed-wheel castors, TPE tyres.

Swivel castors with wheel locks, according to the European Standard EN 1757-3 (safety of platform trolleys).

# 2960 | 2961 | 2962

Platform height: with wheel-Ø 160 = 265 mm with wheel-Ø 200 = 310 mm

# 2970 | 2971 | 2972

As 2960/2961/2962, but with 2 shelves. Shelf heights with: wheel-Ø 160 = 265/775 mm with: wheel-Ø 200 = 310/820 mm Capacity upper shelf 80 kg.

# 2980 | 2981 | 2982

As 2960/2961/2962, but instead of tubular pushbar 2 lateral frames, 680 mm high, on the side of the fixed wheels also 2 lateral frames, 500 mm high.

Platform interior width: 435/535/635 mm

Platform height: with wheel-Ø 160 = 265 mm with wheel-Ø 200 = 310 mm

	Order No.	Capacity kg	Wheel-Ø mm	Platform size L x W mm	Outside dimensions L x W x H mm	Net weight kg	
Cash and carry carts	2960	400	160	850 x 500	1045 x 643 x 959	26	
	2961	500	200	1000 x 600	1212 x 743 x 1004	31	
	2962	500	200	1000 x 700	1212 x 843 x 1004	34	
	2970	400	160	850 x 500	1045 x 643 x 959	33	
	2971	500	200	1000 x 600	1212 x 743 x 1004	39	
	2972	500	200	1000 x 700	1212 x 843 x 1004	44	
	2980	400	160	850 x 500	1045 x 643 x 949	28	
	2981	500	200	1000 x 600	1212 x 743 x 990	33	
	2982	500	200	1000 x 700	1212 x 843 x 990	36	
Clip board upright	1290	-	-	_	_	1	
Clip board broadsize	1390	-	-	_	_	1,3	
Wire basket	1291	-	-	_	_	1,8	
Deposit locks	2910	-	_	_	_	0,24	
Wall securing chain	2913	_	_	_	_	0,28	

# **SHELVED TROLLEYS**









# 8301 | 8302 | 8303



	Order no.	Capacity kg	Wheel-Ø mm	Platform size L x W mm	Outside dimensions L x W x H mm	Shelf heights mm	Net weight kg	
Shelved	8100	500	160	850 x 500	1019 x 509 x 1111	228, 628, 1028	42	
rolleys	8101	600	200	1000 x 600	1169 x 609 x 1152	269, 669, 1069	53	
	8102	600	200	1000 x 700	1169 x 709 x 1152	269, 669, 1069	58	
	8103	600	200	1200 x 800	1369 x 809 x 1152	269, 669, 1069	71	
	8200	500	160	850 x 500	1019 x 509 x 1511	228, 628, 1028, 1428	54	
	8201	600	200	1000 x 600	1169 x 609 x 1552	269, 669, 1069, 1469	64	
	8202	600	200	1000 x 700	1169 x 709 x 1552	269, 669, 1069, 1469	71	
	8203	600	200	1200 x 800	1369 x 809 x 1552	269, 669, 1069, 1469	88	
	8301	600	200	1000 x 600	1169 x 609 x 1800	269, 669, 1069, 1469	64	
	8302	600	200	1000 x 700	1169 x 709 x 1800	269, 669, 1069, 1469	69	
	8303	600	200	1200 x 800	1369 x 809 x 1800	269, 669, 1069, 1469	86	
	8240	500	160	850 x 500	1019 x 509 x 1511	228, 528, 828, 1128, 1428	57	
	8241	600	200	1000 x 600	1169 x 609 x 1552	269, 569, 869, 1169, 1469	74	
	8242	600	200	1000 x 700	1169 x 709 x 1552	269, 569, 869, 1169, 1469	82	
	8243	600	200	1200 x 800	1369 x 809 x 1552	269, 569, 869, 1169, 1469	102	
	8341	600	200	1000 x 600	1169 x 609 x 1800	269, 569, 869, 1169, 1469	75	
	8342	600	200	1000 x 700	1169 x 709 x 1800	269, 569, 869, 1169, 1469	83	
	8343	600	200	1200 x 800	1369 x 809 x 1800	269, 569, 869, 1169, 1469	104	

8341 | 8342 | 8343

# Shelved trolleys Modular system

made of tubular and sectional steel, welded and powder coated blue RAL 5007, bolted construction. Ends of tubular construction in 3 heights.

1 fix and 2, 3 or 4 shelves made of special wood material boards, surface beech grain.

Variable use of shelves, in a grid of 100 mm.

Capacity per shelf 90 kg.

2 swivel and 2 fixed-wheel castors, TPE tyres 160 x 40 or 200 x 40 mm, hubs with groove ball bearing.

Swivel castors with wheel locks, according to the European Standard EN 1757-3 (safety of platform trolleys).

# **Shelves**

Additional charge or price reduction for shelves including 1 pair of support brackets.

Size mm	Order no.
850 x 500	E8100ETAW
1000 x 600	E8101ETAW
1000 x 700	E8102ETAW
1200 x 800	E8103ETAW

# Reinforcement struts for shelved trolleys

With flanges for two-point screw attachment.
Stabilises the upper structure and increases the capacity of the inserted shelves.

1 pair per trolley is included.



# Capacity per shelf is 150 kg instead of 90 kg.

The shelf located on top of the longitudinal connector struts has a carrying capacity of 150 kg due to the support.

If more shelves need to have an increased capacity, please order reinforcement struts correspondingly.

# Reinforcement struts 1 additional pair for 1 shelf

Size mm	Order no.
850 x 500	E8100VK
1000 x 600	E8101VK
1000 x 700	E8102VK
1200 x 800	E8103VK

Accessories on pages 183-185



# Shelved trolleys Modular system

made of tubular and sectional steel, welded and powder coated blue RAL 5007, bolted construction. Ends of tubular construction with intermediate uprights at intervals of approx. 130 mm.

1 fix and 3 or 4 shelves made of special wood material boards, surface beech grain.

Variable use of shelves, in a grid of 100 mm.

Capacity per shelf 90 kg.

2 swivel and 2 fixed-wheel castors, TPE tyres 200 x 40 mm, hubs with groove ball bearing.

Swivel castors with wheel locks, according to the European Standard EN 1757-3 (safety of platform trolleys).



Additional charge or price reduction for shelves including 1 pair of support brackets.

Size mm	Order no.
850 x 500	E8100ETAW
1000 x 600	E8101ETAW
1000 x 700	E8102ETAW
1200 x 800	E8103ETAW

# Reinforcement struts for shelved trolleys

1 pair per trolley is included. Details see on page 55.



Capacity per shelf is 150 kg instead of 90 kg.

# Reinforcement struts 1 additional pair for 1 shelf

Size mm	Order no.
850 x 500	E8100VK
1000 x 600	E8101VK
1000 x 700	E8102VK
1200 x 800	E8103VK











	Order no.	Capacity kg	Wheel-Ø mm	Platform size L x W mm	Outside dimensions L x W x H mm	Shelf heights mm	Net weight kg	
Shelved	8311	600	200	1000 x 600	1169 x 609 x 1800	269, 669, 1069, 1469	73	
trolleys	8312	600	200	1000 x 700	1169 x 709 x 1800	269, 669, 1069, 1469	83	
	8313	600	200	1200 x 800	1369 x 809 x 1800	269, 669, 1069, 1469	98	
	8351	600	200	1000 x 600	1169 x 609 x 1800	269, 569, 869, 1169, 1469	82	
	8352	600	200	1000 x 700	1169 x 709 x 1800	269, 569, 869, 1169, 1469	94	
	8353	600	200	1200 x 800	1369 x 809 x 1800	269, 569, 869, 1169, 1469	115	
	8311-1	600	200	1000 x 600	1169 x 630 x 1800	269, 669, 1069, 1469	85	
	8312-1	600	200	1000 x 700	1169 x 730 x 1800	269, 669, 1069, 1469	95	
	8313-1	600	200	1200 x 800	1369 x 830 x 1800	269, 669, 1069, 1469	114	
	8351-1	600	200	1000 x 600	1169 x 630 x 1800	269, 569, 869, 1169, 1469	95	
	8352-1	600	200	1000 x 700	1169 x 730 x 1800	269, 569, 869, 1169, 1469	107	
	8353-1	600	200	1200 x 800	1369 x 830 x 1800	269, 569, 869, 1169, 1469	128	

















	Order no.	Capacity kg	Wheel-Ø mm	Platform size L x W mm	Outside dimension L x W x H mm	Shelf heights mm	Net weight kg	
Shelved	8120	500	160	850 x 500	1019 x 509 x 1111	228, 628, 1028	49	
trolleys	8121	600	200	1000 x 600	1169 x 609 x 1152	269, 669, 1069	62	
	8122	600	200	1000 x 700	1169 x 709 x 1152	269, 669, 1069	68	
	8123	600	200	1200 x 800	1369 x 809 x 1152	269, 669, 1069	84	
	8220	500	160	850 x 500	1019 x 509 x 1511	228, 628, 1028, 1428	58	
	8221	600	200	1000 x 600	1169 x 609 x 1552	269, 669, 1069, 1469	73	
	8222	600	200	1000 x 700	1169 x 709 x 1552	269, 669, 1069, 1469	81	
	8223	600	200	1200 x 800	1369 x 809 x 1552	269, 669, 1069, 1469	100	
	8321	600	200	1000 x 600	1169 x 609 x 1800	269, 669, 1069, 1469	74	
	8322	600	200	1000 x 700	1169 x 709 x 1800	269, 669, 1069, 1469	82	
	8323	600	200	1200 x 800	1369 x 809 x 1800	269, 669, 1069, 1469	101	

# **Shelved trolleys** Modular system

made of tubular and sectional steel, welded and powder coated blue RAL 5007, bolted construction. Ends of tubular construction in 3 heights.

1 fix and 2 or 3 shelves made of special wood material boards, surface beech grain.

Variable use of shelves, in a grid of 100 mm.

Capacity per box 120 kg.

Box height 60 mm. Interior measure of boxes with platform in mm:

 $850 \times 500 = 815 \times 455 \times 45$  $1000 \times 600 = 965 \times 555 \times 45$ 

 $1000 \times 700 = 965 \times 655 \times 45$ 

1200 x 800 = 1165 x 755 x 45

2 swivel and 2 fixed-wheel castors, TPE tyres 160 x 40 or 200 x 40 mm, hubs with groove ball bearing.

Swivel castors with wheel locks, according to the European Standard EN 1757-3 (safety of platform trolleys).

# Boxes for shelved trolleys

Additional charge or price reduction for shelves including 1 pair of support brackets.

Size mm	Order no.
850 x 500	E8120ETAW
1000 x 600	E8121ETAW
1000 x 700	E8122ETAW
1200 x 800	E8123ETAW

# Reinforcement struts for shelved trolleys

1 pair per trolley is included. Details see on page 55.



Capacity per shelf is 150 kg instead of 90 kg.

# **Reinforcement struts** 1 additional pair for 1 shelf

Size mm	Order no.
850 x 500	E8100VK
1000 x 600	E8101VK
1000 x 700	E8102VK
1200 x 800	E8103VK

**Accessories** on pages 183-185





# **Shelved trolleys** Modular system

Made of tubular and sectional steel, welded and powder coated blue RAL 5007, bolted construction.

1 fix and 3 shelves made of special wood material boards, surface beech grain.

Variable use of shelves, in a grid of 100 mm.

Capacity per shelf 90 kg.

2 swivel and 2 fixed-wheel castors, TPE tyres 200 x 40 mm, hubs with groove ball bearing. Swivel castors with wheel locks, according to the European Standard EN 1757-3 (safety of platform trolleys).

# 8411 | 8412 | 8413

End panels closed, made of wire lattice 100 x 100 x 5 mm.

# 8411-1 | 8412-1 | 8413-1

Ends and sides closed, made of wire lattice 100 x 100 x 5 mm.

# 8581-3DE | 8582-3DE | 8583-3DE

as 8411-1, 8412-1, 8413-1, but with double wing doors and roof made of tubular steel frame with wire lattice 100 x 100 x 5 mm. Integrated bolt lock, doors lockable with padlock (not included in delivery), wing doors turnable till side panels.

# **Shelves**

Additional charge or price reduction for shelves including 1 pair of support brackets.

Size mm	Order no.
1000 x 600	E8101ETAW
1000 x 700	E8102ETAW
1200 x 800	E8103ETAW



8411 | 8412 | 8413



8411-1 | 8412-1 | 8413-1



8581-3DE | 8582-3DE | 8583-3DE





Made of tubular steel frame with wire lattice 100 x 100 x 5 mm, powder coated.



**Bolt lock** Integrated bolt lock, doors lockable with padlock.

	Order no.	Capacity kg	Wheel-Ø mm	Platform size L x W mm	Outside dimensions L x W x H mm	Shelf heights mm	Net weight kg	
Shelved	8411	600	200	1000 x 600	1169 x 609 x 1800	269, 669, 1069, 1469	74	
trolleys with side	8412	600	200	1000 x 700	1169 x 709 x 1800	269, 669, 1069, 1469	79	
panels made of	8413	600	200	1200 x 800	1369 x 809 x 1800	269, 669, 1069, 1469	97	
wire lattice	8411-1	600	200	1000 x 600	1169 x 609 x 1800	269, 669, 1069, 1469	82	
	8412-1	600	200	1000 x 700	1169 x 709 x 1800	269, 669, 1069, 1469	85	
	8413-1	600	200	1200 x 800	1369 x 809 x 1800	269, 669, 1069, 1469	103	
Shelved	8581-3DE	600	200	1000 x 600	1169 x 630 x 1800	269, 569, 869, 1169, 1469	104	
trolleys with doors	8582-3DE	600	200	1000 x 700	1169 x 730 x 1800	269, 569, 869, 1169, 1469	115	
and roof	8583-3DE	600	200	1200 x 800	1369 x 830 x 1800	269, 569, 869, 1169, 1469	140	

# **PARCEL CARTS**

# Push handle:

Mountable on both sides, also usable without handle.



Many versions:

Available with open longitudinal side, with double wing door, with roof.

The innovative easy-running TPEcastor in the attractive fetra design is non-marking and odourless. Particularly smooth-running groove ball bearing.



Inserts:

Made of wire lattice or tubular steel.



Parcel cart 8582-1

# 10 years warranty TOTALSTOP FIX TOP

# Parcel carts Modular system

made of tubular and sectional steel, welded and powder coated blue RAL 5007, bolted construction.

Ends of tubular construction in 2 heights with intermediate uprights at intervals of approx. 130 mm or with ends and sides made of wire lattice 100 x 100 x 5 mm.

8381-1 | 8382-1 | 8383-1 with detachable side panels.

Platform made of special wood material boards, surface beech grain.

2 swivel and 2 fixed-wheel castors, TPE tyres 200 x 40 mm, hubs with groove ball bearing.

Swivel castors with wheel locks, according to the European Standard EN 1757-3 (safety of platform trolleys).

Total height/Useful height 1552 mm/1280 mm 1800 mm/1530 mm

# Shelves

Additional charge or price reduction for shelves including 1 pair of support brackets.

Size mm	Order no.
1000 x 600	E8101ETAW
1000 x 700	E8102ETAW
1200 x 800	E8103ETAW



8481-1 | 8482-1 | 8483-1



8581-1 | 8582-1 | 8583-1



	Order no.	Capacity kg	Wheel-Ø mm	Platform size L x W mm	Outside dimensions L x W x H mm	Shelf heights mm	Net weight kg	
Parcel carts	8481-1	600	200	1000 x 600	1169 x 609 x 1552	269	44	
	8482-1	600	200	1000 x 700	1169 x 709 x 1552	269	49	
	8483-1	600	200	1200 x 800	1369 x 809 x 1552	269	55	
	8581-1	600	200	1000 x 600	1169 x 609 x 1800	269	46	
	8582-1	600	200	1000 x 700	1169 x 709 x 1800	269	49	
	8583-1	600	200	1200 x 800	1369 x 809 x 1800	269	58	
	8381-1	600	200	1000 x 600	1169 x 630 x 1800	269	58	
	8382-1	600	200	1000 x 700	1169 x 730 x 1800	269	63	
	8383-1	600	200	1200 x 800	1369 x 830 x 1800	269	70	













8481-3D | 8482-3D | 8483-3D





8581-3D | 8582-3D | 8583-3D





Made of tubular steel frame with wire lattice 100 x 100 x 5 mm, powder coated.

	Order no.	Capacity kg	Wheel-Ø mm	Platform size L x W mm	Outside dimensions L x W x H mm	Shelf heights mm	Net weight kg	
Parcel carts	8481-3	600	200	1000 x 600	1169 x 630 x 1552	269	58	
with double wing doors	8482-3	600	200	1000 x 700	1169 x 730 x 1552	269	61	
	8483-3	600	200	1200 x 800	1369 x 830 x 1552	269	65,5	
	8581-3	600	200	1000 x 600	1169 x 630 x 1800	269	62	
	8582-3	600	200	1000 x 700	1169 x 730 x 1800	269	63	
	8583-3	600	200	1200 x 800	1369 x 830 x 1800	269	70,5	
Parcel carts with double	8481-3D	600	200	1000 x 600	1169 x 630 x 1552	269	60,5	
with double wing doors	8482-3D	600	200	1000 x 700	1169 x 730 x 1552	269	63,5	
and roof	8483-3D	600	200	1200 x 800	1369 x 830 x 1552	269	75	
	8581-3D	600	200	1000 x 600	1169 x 630 x 1800	269	65	
	8582-3D	600	200	1000 x 700	1169 x 730 x 1800	269	67,5	
	8583-3D	600	200	1200 x 800	1369 x 830 x 1800	269	79	

# **Parcel carts** Modular system 8481-3 | 8482-3 | 8483-3 8581-3 | 8582-3 | 8583-3

with end and sides made of wire lattice. Made of tubular and sectional steel, welded and powder coated blue RAL 5007, bolted construction. Ends and sides made of wire lattice 100 x 100 x 5 mm.

With double wing doors at the open side panel. Tubular steel frame with wire lattice 100 x 100 x 5 mm. Integrated bolt lock, doors lockable with padlock (not included in delivery), wing doors turnable till side panels.

Platform made of special wood material boards, surface beech grain.

2 swivel and 2 fixed-wheel castors, TPE tyres 200 x 40 mm, hubs with groove ball bearing.

Swivel castors with wheel locks, according to the European Standard EN 1757-3 (safety of platform trolleys).

Total height/ Useful height 1552 mm / 1280 mm 1800 mm / 1530 mm

8481-3D | 8482-3D 8483-3D | 8581-3D 8582-3D | 8583-3D

Construction as above, but additionally with roof made of wire lattice.

# **Shelves**

Additional charge or price reduction for shelves including 1 pair of support brackets.

Size mm	Order no.
1000 x 600	E8101ETAW
1000 x 700	E8102ETAW
1200 x 800	E8103ETAW

**Accessories** on pages 183-185

# SHELVED TROLLEYS WITH DETACHABLE SHELVES





















# Shelved trolleys with detachable shelves

with horizontal or inclined, detachable shelves.

Tubular/sectional steel design, powder coated.

Fixed and detachable shelves made of derived timber material boards, surface beech gain, put into an angle steel frame with 15 mm high skirting at both sides. Detachable shelves variably insertable, distance between support rods 120 mm. Possible angle when inclined 15° or 30°.

2 swivel and 2 fixed-wheel castors, TPE tyres 200 x 40 mm, hubs with groove ball bearing.

Swivel castors with wheel locks, according to the European Standard EN 1757-3 (safety of platform trolleys).

Capacity per shelf 80 kg. **German Patent 102 55 281** 

# 4495 | 4496

as above, but with fixed and detachable shelves with welded wire lattice 140 x 40 mm, powder coated blue RAL 5007.

Capacity per shelf 50 kg.

								Add. sł	nelves
	Order no.	Capacity kg	Wheel-Ø mm	Platform size L x W mm	Outside dimensions L x W x H mm	No. of shelves	Net weight kg	Order no.	
Shelved	4295	500	200	1250 x 610	1430 x 620 x 1560	3	68	E4195ET	
trolleys	4296	500	200	1650 x 610	1830 x 620 x 1560	3	85	E4196ET	
	4255	500	200	1250 x 610	1430 x 620 x 1560	4	83	E4195ET	
	4256	500	200	1650 x 610	1830 x 620 x 1560	4	105	E4196ET	
	4395	500	200	1250 x 610	1430 x 620 x 1800	4	86	E4195ET	
	4396	500	200	1650 x 610	1830 x 620 x 1800	4	108	E4196ET	
	4495	500	200	1250 x 610	1430 x 620 x 1800	4	73	E4495ET	
	4496	500	200	1650 x 610	1830 x 620 x 1800	4	87	E4496ET	

Accessories on pages 183-185

# **ESD TRANSPORT EQUIPMENT**









B9116V







9503

600

200



276

38

	Order no.	Capacity kg	Height mm	Blade depth mm	Blade width mm	Total width mm	Solid rubber tyres mm	Net weight kg	
ESD-Tubular steel	B9116V	250	1150	300	480	590	260 x 56	18	
trucks	B9125V	200	1150	250	320	570	260 x 56	14	
	B9331V	300	1300	300	480	580	260 x 56	20	
	Order no.	Capacity kg	Wheel-Ø mm	Platform size L x W mm		dimensions 'x H mm	Shelf heights mm	Net weight kg	
ESD-Dolly	1820	250	125	600 x 450	860 x 4	150 x 875	195, 770	15	
ESD-Open carts	9500	500	160	850 x 500	970 x	509 x 950	235	24	
	9501	600	200	1000 x 600	0 1120 x	609 x 990	276	30	
	9502	600	200	1000 x 700	0 1120 x	709 x 990	276	33	

1200 x 800

1320 x 809 x 990

# ESD-Tubular steel trucks B9116V | B9125V | B9331V

Electric static discharge

construction
(ESD = Electrostatic Discharge).
Handy tubular steel trucks
with steel sheet blades, sturdy
welded construction, conductive powder coating, slate grey,
RAL 7015. Safety grips. Steel
sheet front shovel mountable,
therefore exchangeable. ESDSolid rubber tyres on synthetic

# ESD-Dolly with gooseneck handle 1820

rims, hubs with roller bearings. Bar and transversal struts.

Made of tubular steel welded, handle bolted on.

Capacity of upper shelf 100 kg.

# ESD-Open carts 9500 | 9501 | 9502 | 9503

Electric static discharge construction (ESD = Electrostatic Discharge).

Tubular steel and sectional steel welded, conductive powder coating, slate grey, RAL 7015.
Screw and plug type construction. Shelves made of electrically conductive wood material according to DIN 68765, light grey.

2 swivel and 2 fixed-wheel castors with TPE-ESD tyres (thermoplastic elastomer), electrically conductive. Hubs with precision groove ball bearing. Castors with wheel lock, according to the European Standard EN 1757-3 (safety of platform trolleys). Maximum comfort: Very low starting, rolling and swivelling resistance. Low noise operation on level floors. Tyres are nonmarking.



Accessories on pages 183-185

# **ESD-TABLE TOP CARTS**

# 10 years warranty

# **ESD-Trolleys**

Electric static discharge construction (ESD = Electrostatic Discharge).

Tubular steel and sectional steel welded, conductive powder coating, slate grey, RAL 7015. Screw and plug type construction.

2 swivel and 2 fixed-wheel castors with TPE-ESD tyres (thermoplastic elastomer), electrically conductive. Hubs with precision groove ball bearing. Castors with wheel lock, according to the European Standard EN 1757-3 (safety of platform trolleys).

Maximum comfort: Very low starting, rolling and swivelling resistance. Low noise operation on level floors. Tyres are non-marking.

# ESD-Table top carts 1840 - 1851

Shelves made of electrically conductive wood material according to DIN 68765, light grey. Shelves with rim 5 mm high.

Capacity of upper and middle shelves 80 kg.

# ESD-Table top carts 9400 | 9401 | 9402 | 9403

Shelves made of electrically conductive wood material according to DIN 68765, light grey.

Capacity upper shelf 200 kg.











	Order no.	Capacity kg	Wheel-Ø mm	Platform size L x W mm	Outside dimensions L x W x H mm	No. of shelves	Shelf heights mm	Net weight kg	
ESD-	1840	300	125	850 x 500	986 x 511 x 1039	2	200, 820	30	
table top carts	1841	300	125	1000 x 600	1136 x 611 x 1039	2	200, 820	39	
	1850	300	125	850 x 500	986 x 511 x 1039	3	200, 510, 820	39	
	1851	300	125	1000 x 600	1136 x 611 x 1039	3	200, 510, 820	54	
ESD-	9400	500	160	850 x 500	1047 x 509 x 867	2	228, 860	38	
table top carts	9401	600	200	1000 x 600	1197 x 609 x 908	2	270, 900	47	
	9402	600	200	1000 x 700	1197 x 709 x 908	2	270, 900	52	
	9403	600	200	1200 x 800	1397 x 809 x 908	2	270, 900	61	























### Order no. Capacity kg Wheel-Ø Platform size Outside dimensions No. of shelves Shelf heights Net weight ESD-9820 400 160 850 x 500 1021 x 500 x 870 2 207, 829 36 table top carts 9822 400 200 1000 x 700 1171 x 700 x 910 2 248, 870 47 9830 400 160 850 x 500 1021 x 500 x 870 3 207, 519, 829 46 9832 400 200 1000 x 700 1171 x 700 x 910 3 248, 560, 870 61 9920 400 160 850 x 500 986 x 500 x 1065 2 207, 829 37 9922 400 200 1000 x 700 1136 x 700 x 1105 2 248, 870 50 9930 400 160 850 x 500 986 x 500 x 1065 3 207, 519, 829 47 9932 400 200 1000 x 700 1136 x 700 x 1105 3 248, 560, 870 64

# **ESD-Table top carts** with trays

Electric static discharge construction (ESD = Electrostatic Discharge).

Steel construction, welded. Tubular steel hoop and steel plate trays screwed. Trays oiltight, rim 40 mm high, powder coated slate grey RAL 7015.

2 swivel and 2 fixed-wheel castors. Wheels electrically conductive (anti-static) with TPE-ESD tyres (thermoplastic elastomer). Hubs with groove ball bearing. Swivel castors with wheel locks, according to the **European Standard EN 1757-3** (safety of platform trolleys). Capacity of middle and upper shelves 200 kg.

9820 - 9832 with a horizontal push bar.

9920 - 9932 with a high push bar.

**Accessories** on pages 183-185









# **ESD-Shelved trolleys**

Electric static discharge construction

(ESD = Electrostatic Discharge).

Tubular steel and sectional steel welded, conductive powder coating, slate grey, RAL 7015. Screw and plug type construction. Shelves made of electrically conductive wood material according to DIN 68765, light grey.

Wheels electrically conductive (anti-static) with TPE-ESD tyres (thermoplastic elastomer).

Hubs with precision deep groove ball bearing.

Castors with wheel lock, according to the European Standard EN 1757-3 (safety of platform trolleys).

Capacity per shelf 50 kg.




Additional charge or price reduction for shelves including 1 pair of support brackets.

Size mm	Order no.
850 x 500	E9100ETAW
1000 x 600	E9101ETAW
1000 x 700	E9302ETAW
1200 x 800	E9303ETAW

# Reinforcement struts for shelved trolleys

1 pair per trolley is included.



Capacity per shelf is 110 kg instead of 50 kg.

# Reinforcement struts 1 additional pair for 1 shelf

Size mm	Order no.
850 x 500	E9100VK
1000 x 600	E9101VK
1000 x 700	E9102VK
1200 x 800	E9103VK

# ESD-Ends made of wire lattice

Available on request.
All shelved trolleys can be equipped with ends made of wire lattice (see page 58 shelved trolleys).

a) both ends made of wire lattice 100 x 100 x 5 mm.

b) both ends and one side panel made of wire lattice 100 x 100 x 5 mm.

Accessories on pages 183-185











	Order no.	Capacity kg	Wheel-Ø mm	Platform size L x W mm	Outside dimensions L x W x H mm	No. of shelves	Shelf heights mm	Net weight kg	
ESD-	9100	500	160	850 x 500	1019 x 509 x 1111	3	235, 635, 1035	42	
shelved trolleys	9101	600	200	1000 x 600	1169 x 609 x 1152	3	276, 676, 1076	57	
•	9200	500	160	850 x 500	1019 x 509 x 1511	4	235, 635, 1035, 1435	48	
	9201	600	200	1000 x 600	1169 x 609 x 1552	4	276, 676, 1076, 1476	65	
	9301	600	200	1000 x 600	1169 x 609 x 1800	4	276, 676, 1076, 1476	66	
	9302	600	200	1000 x 700	1169 x 709 x 1800	4	276, 676, 1076, 1476	73	
	9303	600	200	1200 x 800	1369 x 809 x 1800	4	276, 676, 1076, 1476	106	
	9341	600	200	1000 x 600	1169 x 609 x 1800	5	276, 576, 876, 1176, 1476	72	
	9342	600	200	1000 x 700	1169 x 709 x 1800	5	276, 576, 876, 1176, 1476	84	
	9343	600	200	1200 x 800	1369 x 809 x 1800	5	276, 576, 876, 1176, 1476	121	



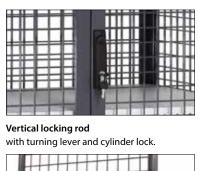














TOTALSTOP - the fetra central brake system With only one foot the rotation of wheels and the swivelling movement of both swivel castors can be securely locked. The brake pedal is always visible to the operator.

Standard with TOTALSTOP.













	Order no.	Capacity kg	Wheel-Ø mm	Platform size L x W mm	Shelf heights mm		Net weight kg	
ESD-box carts	9392	750	200	1000 x 680	292, 582, 882, 1182,	1482	144	
	9393	750	200	1200 x 780	292, 582, 882, 1182,	1482	175	
	Order no.	Capacity kg	Wheel-Ø mm	Platform size L x W mm	For pallet size L x W mm	Height mm	Net weight kg	
ESD-pallet dollies	23799	750	200	810 x 610	800 x 600	282	30	
	23800	750	200	1010 x 810	1000 x 800	282	33	
	23801	750	200	1210 x 810	1200 x 800	282	34	
	23802	750	200	1210 x 1010	1200 x 1000	282	35	
	Order no.	Capacity kg	Wheel-Ø mm	Platform size L x W mm	Shelf heights mm		Net weight kg	
ESD-mobile	1890	150	75	605 x 405	720 – 995		17	
tilting stand*	1891	150	75	510 x 410	500 – 775		18	
	1892	150	75	510 x 410	755 – 1105		18	

# **ESD-Box carts** 9392 | 9393

Electric static discharge construction (ESD = Electrostatic Discharge).

Aangle steel construction with tubular handlebar. conductive powder coating, slate grey, RAL 7015. Ends, 1 side and top fitted with wire lattice 40 x 40 x 4 mm, completely welded and powder coated. 1 fixed and 4 detachable wood material shelves, surface beech grain. 2 swivel and 2 fixed-wheel castors with electrically conductive (anti-static) TPE-ESD tyres (thermoplastic elastomer). hubs with groove ball bearing.

TOTALSTOP central braking system standard on swivel castors, according to the European Standard EN 1757-3 (safety of platform trolleys).

Delivery includes 4 shelves.

Clearance between shelves 280 mm.

Variable use of shelves, in a grid of 100 mm.

Capacity per shelf 50 kg.

# **ESD-Pallet dollies** 23799 | 23800 | 23801 | 23802

Pallet dollies for pallets and lattice boxes. Sturdy sectional steel construction with 4 catch corners for stacking.

# **ESD-Mobile tilting** stands 1890\*

For plastic boxes, steel plate boxes, wire baskets etc., adjustable in height and mobile.

Sectional steel-/ tubular construction with steel plate platform. Steel plate platform with all side rim, 20 mm high. Not inclinable, adjustable in height in intervals of 25 mm.

4 swivel castors with TPE-ESD tyres, hubs groove ball bearing, 2 wheels with locks.

# 1891\* | 1892\*

Steel plate platform with single-sided lay-on edge, straight or inclinable by 15° und 30°, adjustable in height in intervals of 25 mm.

\*Can not be fitted with TOTALSTOP or FIXSTOP.

**Accessories** on pages 183-185

# 10 years Warranty

# ESD-Rollers | ESD-Trolleys

Electric static discharge construction (ESD = Electrostatic Discharge).

Tubular steel and sectional steel welded, conductive powder

coating, slate grey, RAL 7015.

Shelves made of electrically conductive wood material according to DIN 68765, light

Wheels electrically conductive (anti-static) with TPE-ESD tyres (thermoplastic elastomer). Hubs with precision deep groove ball bearing. Castors with wheel lock, according to the European Standard EN 1757-3 (safety of platform trolleys).

### **ESD-Euro box rollers**

Suitable for euro boxes 600 x 400 mm, 4 swivel castors. 2 with wheel lock.

# 93580

Open angle steel construction.

### 93581

Angle steel construction with platform made of electrically conductive (anti-static) HPL composite, rim 7 mm high.

# 93540

With 2 platforms with shelves made of electrically conductive (anti-static) wood material, rim 7 mm high. Clearance between platforms 400 mm. Capacity upper shelf 100 kg.

### 935400

As 93540, but with tubular push bar.

# **ESD-Storage trolleys**

Tubular steel and steel section construction. 2 swivel and 2 fixed-wheel castors, swivel castors with wheel locks.

Capacity upper and middle shelves 50 kg.

# 92900 | 92910

Open frames without board.

# 92910 | 92911

With tiltable platforms. Upper and middle platforms tiltable to both sides by 15° and 30°, locked by spring catch.

# 92901 | 92911

With 3 electrically conductive (anti-static) HPL composite shelves, rim 7 mm high.

















	Order no.	Capacity kg	Wheel-Ø mm	Platform size L x W mm	Outside dimensions L x W x H mm	Loading heights mm	Net weight kg	
ESD-euro box	93580	250	125	605 x 405	610 x 415 x 209	182	9	
rollers	93581	250	125	605 x 405	610 x 415 x 209	201	12	
	93540	250	125	605 x 405	676 x 415 x 639	201, 630	21	
	935400	250	125	605 x 405	746 x 415 x 970	201, 630	22	
ESD-storage	92900	200	125	605 x 405	821 x 455 x 1178	197, 652, 1152	23	
trolleys	92901	200	125	605 x 405	821 x 455 x 1178	216, 671, 1171	33	
	92910	200	125	605 x 405	821 x 455 x 1178	197, 652, 1152	26	
	92911	200	125	605 x 405	821 x 455 x 1178	216, 671, 1171	36	







9381











	Order no.	Capacity kg	Wheel-Ø mm	Platform size L x W mm	Outside dimensions L x W x H mm	Loading heights mm	Net weight kg	
ESD-euro box	9380	250	125	410 x 610	525 x 666 x 1101	238, 538, 838	31	
carts	9381	250	125	410 x 610	525 x 666 x 1101	257, 557, 857	41	
	9390	250	125	820 x 610	935 x 666 x 1101	238, 538, 838	38	
	9391	250	125	820 x 610	935 x 666 x 1101	257, 557, 857	55	
	9383	400	160	1240 x 610	1372 x 685 x 1686	298, 598, 898, 1198, 1498	73	
	9384	400	160	1240 x 610	1372 x 685 x 1686	317, 617, 917, 1217, 1517	123	

# **ESD-Euro box carts**

Electric static discharge construction

 $(\mathsf{ESD} = \mathsf{Electrostatic}\ \mathsf{Discharge}).$ 

Tubular steel and sectional steel welded, conductive powder coating, slate grey, RAL 7015.

Shelves made of electrically conductive wood material according to DIN 68765, light grey.

Wheels electrically conductive (anti-static) with TPE-ESD tyres (thermoplastic elastomer). Hubs with precision deep groove ball bearing. Castors with wheel lock, according to the European Standard EN 1757-3 (safety of platform trolleys).

# 9380 | 9390

3 shelf frames for 1 or 2 Euro boxes each 600 x 400 mm.

Variable use of shelf frames, distance 50 mm, angle when inclined up to 15° and 30°. Capacity per shelf 80 kg.

# 9381 | 9391

as 9380 | 9390, but with 3 platforms with shelves made of electrically conductive (anti-static) wood material, rim 7 mm high.

# 9383

5 shelf frames for 3 Euro boxes each 600 x 400 mm.

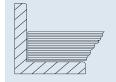
Variable use of shelf frames, distance 50 mm, angle when inclined up to 15° and 30°. Capacity per shelf 80 kg.

# 9384

As 9383, but with 5 platforms with shelves made of electrically conductive (anti-static) HPL composite, rim 7 mm high.

# 9381 | 9391 | 9384

Rim 7 mm high.



# **OFFICE TROLLEYS**

















	Order no.	Capacity kg	Wheel-Ø mm	Platform size L x W mm	Outside dimensions L x W x H mm	Shelf heights mm	Net weight kg	
Office trolleys	4870	150	125	720 x 350	810 x 385 x 1100	260, 620, 980	22	
	4871	150	125	720 x 350	810 x 385 x 1100	260, 620, 980	25	
	4872	150	125	720 x 350	810 x 385 x 1100	260, 620, 980	23	
	4873	150	125	720 x 350	810 x 385 x 1100	260, 620, 980	26	
	4878	150	125	1080 x 350	1165 x 385 x 1100	260, 620, 980	34	

# Office trolleys

in a bolted, tubular steel construction, powder coated light grey RAL 7035. Shelves and panels made of derived material timber board, pale grey.

4 swivel castors, pneumatic tyres 125 x 32 mm, hubs with roller bearings, trackless.

2 tyres with wheel locks, according to the European Standard EN 1757-3 (safety of platform trolleys).

Flat packed for easy self assembly.

Capacity per shelf 50 kg.

#### 4871

With longitudinal wall (back wall).

#### 4872

With separating plate.

#### 4873

With separating plate and longitudinal wall (back wall).

#### 4878

With 2 separating plates and longitudinal wall (back wall).

# Wheels with pneumatic tyres

150 x 30 mm, tyres blue-grey "trackless"

Order no. 5097

Shelf heigths increase + 20 mm





in a bolted tubular steel construction, powder coated light grey RAL 7035. Shelves and panels made of derived material timber board, pale grey.

4 swivel castors, pneumatic tyres 125 x 32 mm, hubs with roller bearings, trackless .

2 tyres with wheel lock, according to the European Standard EN 1757-3 (safety of platform trolleys).

Flat packed for easy self assembly.



Capacity per shelf 50 kg.

#### 4891

with shelves inclined to the rear. Back wall in a right angle to the shelf.

Inclination approx. 27 mm. Capacity per shelf 50 kg. With back wall.

# Wheels with pneumatic tyres

150 x 30 mm, tyres blue-grey "trackless"

Order no. 5097

Shelf heigths increase +20 mm







	Order no.	Capacity kg	Wheel-Ø mm	Platform size L x W mm	Outside dimensions L x W x H mm	Shelf heights mm	Net weight kg	
Office trolleys	4880	150	125	800 x 500	900 x 535 x 925	260, 800	19	
	4882	150	125	800 x 500	900 x 535 x 925	260, 530, 800	24	
	4891	150	125	770 x 320	855 x 400 x 1218	246, 606, 1016	31	

# **STAINLESS STEEL TROLLEYS**



# STAINLESS STEEL TROLLEYS





#### Stainless steel trolleys

Shelved trolley (tea-cart) with tubular push bar made of CNS (chrome-nickel steel) and deep-drawn shelves made of CS (chrome steel), with all-round skirting, lined for sound reduction.

Protective edges and wheels.

Rustproof wheels according to DIN 18867 part 8.

4 swivel castors with TPEwheels 125 x 32 mm, elastic and easy running, trackless. Hubs with ball bearings, 2 swivel castors with wheel locks.

Flat packed for easy self assembly.

Capacity per shelf 80 kg.

# Wheels with pneumatic tyres

150 x 30 mm, tyres blue-grey "trackless"

Order no. 50

Shelf heigths increase +20 mm









	Order no.	Capacity kg	Wheel-Ø mm	No. of shelves	Platform size L x W mm	Outside dimensions L x W x H mm	Clearance between shelves mm	Shelf heights mm	Net weight kg	
Stainless	5036	120	125	2	630 x 400	700 x 470 x 950	585	230, 850	12	
steel trolleys	5038	150	125	3	630 x 400	700 x 470 x 950	275	230, 540, 850	14,5	
·	5001	120	125	2	800 x 500	870 x 570 x 950	585	230, 850	15	
	5011	120	125	2	1000 x 500	1070 x 570 x 950	585	230, 850	16	
	5017	120	125	2	1000 x 600	1070 x 670 x 950	585	230, 850	17	
	5005	150	125	3	800 x 500	870 x 570 x 950	275	230, 540, 850	17	
	5013	150	125	3	1000 x 500	1070 x 570 x 950	275	230, 540, 850	19	
	5019	150	125	3	1000 x 600	1070 x 670 x 950	275	230, 540, 850	22	

# **BOX CARTS**

#### Safe and stable:

Small-meshed wire lattice  $40 \times 40 \times 40 \times 40$  mm. This results in significantly enhanced stability and higher access safety compared to the usual mesh size  $50 \times 50 \times 4$  mm.



#### **Vertical locking rod:**

With sleek turning lever and cylinder lock.



#### Many versions:

Also available with steel sheet, aluminium sheet and transparent plastic.

#### TPE castor:

The innovative easy-running TPE-castor in the attractive fetra design is non-marking and odourless.
Particularly smooth-running groove ball bearing.



#### **TOTALSTOP-central brake system:**

Apart from the rotation of the wheels, also the swivelling movement of both swivel castors is securely locked with only one push by foot.
European Patent EP 2743097





#### **Box carts**

Tubular steel and profile steel welded, powder coated blue RAL 5007. Platform made of derived timber material board, surface beech grain.

2 swivel and 2 fixed-wheel castors, TPE tyres, hubs with groove ball bearing. Swivel castors with wheel locks, according to the European Standard EN 1757-3 (safety of platform trolleys).

#### Wire cage carts 2772 | 2773

with tubular steel superstructure, wire lattice 50 x 50 x 4 mm, welded. Bolted modular version, powder coated.
Useful height: 700 mm
Flat packed delivery.

# Wire cage carts with cover 2762 | 2763

with angular steel superstructure, wire lattice 50 x 50 x 4mm, welded. Cover double collapsible. Ring-eyelets for padlocks.
Useful height: 806 mm

# Wooden box carts 2872 | 2873

as 2772 | 2773, but all sides of derived timber material boards, surface beech grain. Flat packed delivery.

# Wooden box carts with cover 2852 | 2853

as 2762 | 2763, but sides and cover made of derived timber material boards, surface beech grain.



2772 | 2773



2762 | 2763





	Order no.	Capacity kg	Wheel-Ø mm	Platform size L x W mm	Outside dimensions L x W x H mm	Net weight kg	
Wire cage carts	2772	600	200	1000 x 700	1060 x 715 x 1069	51	
	2773	600	200	1200 x 800	1260 x 815 x 1069	60	
Wire cage carts	2762	600	200	1000 x 700	1130 x 725 x 1113	70	
with cover	2763	600	200	1200 x 800	1330 x 825 x 1113	82	
Wooden box carts	2872	600	200	1000 x 700	1060 x 715 x 1069	64	
	2873	600	200	1200 x 800	1260 x 815 x 1069	76	
Wooden box carts	2852	600	200	1000 x 700	1130 x 725 x 1113	90	
with cover	2853	600	200	1200 x 800	1330 x 825 x 1113	105	













2862 | 2863





#### Sheet steel box carts

Tubular steel and profile steel welded, powder coated blue RAL 5007. Platforms made of sheet steel, powder coated or galvanized.

2 swivel and 2 fixed-wheel castors, TPE tyres, hubs with deep groove ball bearing. Swivel castors with wheel locks, according to the European Standard EN 1757-3 (safety of platform trolleys).

## Sheet steel box carts 2842 | 2843

angle steel construction, sides made of sheet steel, welded and powder coated.

Useful height: 816 mm

# Sheet steel box carts with cover 2862 | 2863

Construction as 2842 | 2843, but with one-piece cover, to be opened by means of gas pressure spring, ring eyelets for padlocks.

## Sheet steel box carts 2822 | 2823

Construction as 2842 | 2843, but with sides of galvanized steel plates, glued in place. Useful height: 816 mm

# Sheet steel box carts with cover 2832 | 2833

Construction as 2822 | 2833, but with one-piece cover as with 2862 | 2863.

	Order no.	Capacity kg	Wheel-Ø mm	Platform size L x W mm	Outside dimensions L x W x H mm	Net weight kg	
Sheet steel box carts	2842	600	200	1000 x 700	1130 x 725 x 1069	83	
	2843	600	200	1200 x 800	1330 x 825 x 1069	95	
Sheet steel box carts	2862	600	200	1000 x 700	1150 x 730 x 1113	95	
with cover	2863	600	200	1200 x 800	1350 x 830 x 1113	114	
Sheet steel box carts	2822	600	200	1000 x 700	1130 x 725 x 1069	69	
	2823	600	200	1200 x 800	1330 x 825 x 1069	80	
Sheet steel box carts	2832	600	200	1000 x 700	1150 x 730 x 1113	80	
with cover	2833	600	200	1200 x 800	1350 x 830 x 1113	93	

Accessories on pages 183-185

# 10 years Warranty FIXSTOP

#### **Box carts**

in angle steel construction with tubular handlebar. Ends, 1 side and top fitted with wire lattice 40 x 40 x 4 mm, completely welded and powder coated. 1 fixed and 4 detachable wood material shelves, surface beech grain.

2 swivel and 2 fixed-wheel castors with TPE tyres (thermoplastic elastomer), hubs with groove ball bearing.

TOTALSTOP central braking system standard on swivel castors, according to the European Standard EN 1757-3 (safety of platform trolleys).

Maximum comfort: Very low starting, rolling and swivelling resistance. Low noise operation on level floors. Tyres are non-marking (trackless).

Delivery includes 4 shelves.

Shelf heights: 292, 582, 882, 1182, 1482 mm

Clearance between shelves 280 mm.

Variable use of shelves, in a grid of 100 mm.

Capacity per shelf 90 kg.

### 3392 | 3393

with open side panel.

#### 5392 | 5393 | 4392 | 4393


As 3392 | 3393, but with 2-leaf door of angle steel with welded wire lattice on open side.

Delivery includes 4 shelves.

#### Small-meshed wire mesh 40 x 40 x 4 mm

20% more wire than with the typical mesh width of  $50 \times 50 \times 4$  mm.

This results in significantly enhanced stability and higher access safety.



Accessories on pages 183-185



3392 | 3393



4392 | 4393 Padlock lockable rod system



5392 | 5393 Vertical locking rod



Vertical locking rod
With turning lever and cylinder lock.




Padlock lockable rod system Easy to handle, replaceable locks. Locking rod does not project.

Delivery without padlocks.



#### TOTALSTOP - the fetra central brake system

With only one foot the rotation of the wheels and the swivelling movement of both swivel castors can be securely locked. The brake pedal is always visible to the operator.







								Add. sr	ielves
	Order no.	Capacity kg	Wheel-Ø mm	No. of shelves	Platform size L x W mm	Outside dimensions L x W x H mm	Net weight kg	Order no.	
Box carts	3392	750	200	5	1000 x 680	1170 x 700 x 1792	133	1325	
	3393	750	200	5	1200 x 780	1370 x 800 x 1792	151	1926	
	4392	750	200	5	1000 x 680	1170 x 740 x 1792	154	1325	
	4393	750	200	5	1200 x 780	1370 x 840 x 1792	176	1926	
	5392	750	200	5	1000 x 680	1170 x 745 x 1792	144	1325	
	5393	750	200	5	1200 x 780	1370 x 845 x 1792	175	1926	



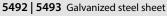








5592 | 5593 Aluminium sheet

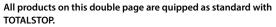






#### TOTALSTOP - the fetra central brake system

With only one foot the rotation of the wheels and the swivelling movement of both swivel castors can be securely locked. The brake pedal is always visible to the operator.







# Box carts 5492 | 5493

in angle steel construction with tubular handlebar, powder coated. Ends, 1 side, folding door and roof covered.

Double wing door made of angle steel with vertical locking rod and integrated cylinder lock. 1 fixed and 4 detachable wood material shelves, surface beech grain.

2 swivel and 2 fixed-wheel castors with TPE tyres (thermoplastic elastomer), hubs with groove ball bearing.

TOTALSTOP central braking system standard on swivel castors, according to the European Standard EN 1757-3 (safety of platform trolleys).

Maximum comfort: Very low starting, rolling and swivelling resistance. Low noise operation on level floors. Tyres are non-marking (trackless).

Delivery includes 4 shelves.

Shelf heights: 292, 582, 882, 1182, 1482 mm

Clearance between shelves 280 mm.

Variable use of shelves, in a grid of 100 mm.

Capacity per shelf 90 kg.

#### 5492 | 5493

with galvanized 1 mm steel sheet.

#### 5592 | 5593

As 5492 | 5493, but ends, side, folding door and roof covered with 1,5 mm aluminium sheet. Delivery includes 4 shelves.

#### 5792 | 5793

As 5492 | 5493, but doors covered with 4 mm break-resistant transparent plastic (polycarbonate).

								Add. sł	nelves
	Order no.	Capacity kg	Wheel-Ø mm	No. of shelves	Platform size L x W mm	Outside dimensions L x W x H mm	Net weight kg	Order no.	
Box carts	5492	750	200	5	1000 x 680	1170 x 745 x 1792	162	1325	
	5493	750	200	5	1200 x 780	1370 x 845 x 1792	199	1926	
	5592	750	200	5	1000 x 680	1170 x 745 x 1792	141	1325	
	5593	750	200	5	1200 x 780	1370 x 845 x 1792	173	1926	
	5792	750	200	5	1000 x 680	1170 x 745 x 1792	151	1325	
	5793	750	200	5	1200 x 780	1370 x 845 x 1792	177	1926	

Accessories on pages 183-185

# **STOREROOM TROLLEYS**



Shelves can be inserted horizontal or inclined in a 100 mm grid. One longitudinal side with rim, the other flush.

# Smooth, corrosion-protected and visually appealing thanks to bright galvanised finish.

#### groove ball bearings and

4 swivel castors with TPE wheels, groove ball bearings and thread protection. High manoeuvrability, low rolling resistance, non-marking. Deflective TPU rings prevent bumping damage.

Smooth running castors:

#### Large variety of accessories:

Surface:

Allows customisation for multiple requirements.






















	Order no.	Capacity kg	Wheel-Ø mm	Platform size L x W mm	Outside dimensions L x W x H mm	Loading height mm	Net weight kg	
Storeroom	28100	200	125	650 x 510	891 x 590 x 1225	193	22	
trolleys	28101	300	125	850 x 610	1091 x 690 x 1225	193	25	
	28102	300	125	1250 x 610	1491 x 690 x 1225	193	28	
	28200	200	125	650 x 510	891 x 590 x 1625	193	25	
	28201	300	125	850 x 610	1091 x 690 x 1625	193	28	
	28202	300	125	1250 x 610	1491 x 690 x 1625	193	31,5	
	28301	300	125	850 x 610	1091 x 690 x 1825	193	30	
	28302	300	125	1250 x 610	1491 x 690 x 1825	193	33	

# Storeroom trolleys Modular system

Sectional/tubular steel construction, completely electrolytically galvanised.

End panels made of tubular steel of wire lattice, mesh width 100 x 50 mm, reinforced by 2 longitudinal bracings.

Lower shelve fixed to base frame with wire lattice, mesh width 120 x 30 mm.

2 push bars on front side, vertically screwable.

4 smooth running swivel castors with TPE tyres with plastic rim, hubs with groove ball bearings and thread protection. 2 swivel castors with wheel locks, according to the European Standard EN 1757-3 (safety of platform trolleys).

4 protective rings made of TPU (thermoplastic polyurethane) on the swivel castors.

#### 28100 | 28101 | 28102

Height 1225 mm

28200 | 28201 | 28202

Height 1625 mm

#### 28301 | 28302

Height 1825 mm

# Accessories for storeroom trolleys

- · Clip board
- · Identification board
- Bottle holder
- Scanner holder
- · Shelves made of wire lattice
- Guide roller
- Shaft and tow hitch
- Steps
- Separating grid shelves made of wire lattice
- Separating grid for base frame shelve
- Screwable back wall
- Folding door and double folding door
- Handles for lateral shifting
- Tablet holder
- Notebook holder
- Document box

Accessories on pages 84-87





# Shelve made of wire lattice

Shelve made of wire lattice with mesh width 120 x 30 mm, electrolytically galvanised.

On the long sides with 23 mm upward folded rim, on the other side 23 mm downward folded rim.

Variable use of shelves, in a grid of 100 mm horizontal or tilted insertable.

Capacity of shelf 40 resp. 80 kg.

# Separating grid for shelves

As divider for shelves. With welded clamping lug.

Wire lattice, electrolytically galvanised.

Size: W x H 506/606 x 95 mm Mesh width: 25 mm

### Separating grid for base frame

As divider for base frame. With welded clamping lug.

Wire lattice, electrolytically galvanised.

Size: W x H 506/606 x 95 mm Mesh width: 25 mm

#### Steps

3 steps, upper step 600 mm high, grip height approx. up to 2.800 mm.

Tubular steel frame, steps made of non-slip wood.

In loaded position steps stand firmly on the ground. Therefore the trolley is automatically blocked. At low load an engaging lock prevents the tilting of the trolley. The steps can be tilted assisted by a gas spring.

Also included in delivery of the steps are 2 more protruding and higher push bars to hold tight and lean. Total length of trolley increases by 100 mm.

Not combinable with shaft and tow hitch.

Utility model 20 2014 009 975.8

# Guide roller

A fifth TPE tyre on a springloaded arm made of tubular steel. As guide roller for good directional stability.

Turning on the spot stays possible.

Accessories on pages 85-87







Shelves made of wire lattice



Separating grid for shelves

Separating grid for base frame

3










Shaft and tow hitch



# **ACCESSORIES STOREROOM TROLLEYS**













Fig.	Description		For platform size L x W mm	Order no.	
1	shelves made of wire lattice	40 kg capacity	650 x 510	28DG0	
		80 kg capacity	850 x 610	28DG1	
		80 kg capacity	1250 x 610	28DG2	
5	Guide roller		650 x 510	28SP0	
	Ø 125 mm		850 x 610	28SP1	
			1250 x 610	28SP2	
7	Handle for lateral shifting			28SQ	

		Platform wid	th 510 mm	Platform width 610 n	
Fig.	Description	Order no.		Order no.	
2	Separating grid for shelves made of wire lattice	28TG5B		28TG6B	
3	Separating grid for base frame shelve	28TG5F		28TG6F	
4	Steps	28TS5		28TS6	
6	Shaft and tow hitch	28DK5		28DK6	

			Height 12	225 mm	Height 16	525 mm	Height 18	325 mm
Fig.	Description	For platform size L x W mm	Order no.		Order no.		Order no.	
8	Screwable back wall	650 x 510	28RW10		28RW20		-	
		850 x 610	28RW11		28RW21		28RW31	
		1250 x 610	28RW12		28RW22		28RW32	
9	Wing door	650 x 510	28FT10		28FT20		-	
		850 x 610	28FT11		28FT21		28FT31	
10	Double wing door	1250 x 610	28FT12		28FT22		28FT32	

#### Shaft and tow hitch

For moving with max. 3 storeroom trolleys in a train.

2 swivel castors without wheel locks will bereplaced by 2 fixed-wheel castors.

Shaft made of sheet steel. Shaft raises automatically via gas spring into vertical resting position.

Robust coupling pin on the fixed-wheel side. Connection via foot operation possible.

Max. train speed 6 km/h.

Not combinable with steps.

# Handle for lateral shifting

Push bars with softgrip can be screwed vertical at the outside of the end panels. Therefore lateral shifting of the storeroom trolleys becomes easier.

#### **Back wall**

As long panel screwable.

Made of wire lattice, electrolytically galvanised. Mesh width of end panel 100 x 50 mm.

3 heights and 3 widths, suitable for the various trolley types and measures.

## Wing door and double wing door

Wire frame galvanic bright galvanized, mesh width 100 x 50 mm. Hinges can be screwed on. Door wings can be folded by  $180^{\circ}$  to the car body. 2 wire iron closures lockable by means of padlock (not included).

# **ACCESSORIES STOREROOM TROLLEYS**





#### Clip board

Can be clipped to the wire lattice of side panels, inclination adjustable via support brackets. With paper clamp. Steel sheet, powder coated grey RAL 7035.

Effect. size: W x H 335 x 352 mm

#### **Identification board**

Steel sheet, matt black powder coated, suitable for writing with chalk.

Can be clipped to wire lattice of side panels. With paper clamp.

Effect. size: H x W 210 x 330 m

#### **Bottle holder**

Made of plastic with steel mounting. Stable and flexible. Suitable for all commercially available beverage bottles and cans from 0,33 to 1,5 litres content.

#### Scanner holder

Steel sheet, powder coated RAL 7035.

With adjustable bolt-on points at the back and sides. Tubular strut with multiple holes, with clamping bracket for attaching the scanner bag onto almost any position.

Scanner intake W x D x H: 120 x 87 x 150 mm Front opening: 40 mm wide

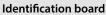








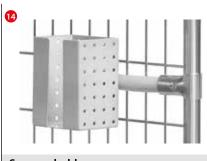














**Example of use** 





Fig.	Description	Order no.	
1	Clip board	28ST3	
12	Identification board	28KT3	
13	Bottle holder	28FH	
14	Scanner holder	1392	

# **ACCESSORIES STOREROOM TROLLEYS**







**Dokument box** 



**Example of use** 



Notebook holder



Example of use



**Tablet holder** 



Example of use



#### **Document box**

Steel sheet galvanised. Can be clipped to the wire lattice of side panels. Due to two insertable divider up to three compartments possible.
Recessed pic up area. Window as occupancy display.
Inside dimensions W x H x D: 300 x 170 mm (Depth of compartments during use of dividers 13 mm)

#### Notebook holder

Steel sheet galvanised. Can be clipped to the wire lattice of side panels. Ventilation slots at sides and bottom.
Inside dimensions W x D x H:
460 x 322 x 16 mm

#### **Tablet holder**

Steel sheet galvanised. Can be clipped to the wire lattice of side panels. Inclination adjustable via support brackets. Tablets and Smartphones fixed by eccentric levers safe and gentle. Clamping bar padded with foam rubber, anti-slip covering strips for individual self mounting.

Clamping area W x H x D: 200 x 15-295 x 14 mm

Fig.	Description	Order no.	
15	Dokument box	28DB	
16	Notebook holder	28NH	
17	Tablet holder	28TH	







## Storeroom trolleys with steps

Welded tubular and sectional steel, powder coated. Shelves made of derived timber material boards in angle steel frame, 12 mm high skirting.

2 swivel and 2 fixed-wheel castors, TPE tyres. Hubs with groove ball bearing.

Swivel castors with wheel locks, according to the European Standard EN 1757-3.

Capacity upper and middle shelves 80 kg.

At the face ends wooden steps lifting automatically when released and standing firmly on the floor when under load, whereby the trolley is automatically locked. You can hold onto or lean against the safety handle provided. Steps can be tilted when in rest position.

**Utility model** 20 2014 009 975.8

#### 2105 | 2106

When steps are fold out the total lenght increases by 185 mm.

#### 2107 | 2108

When steps are fold out the total lenght increases by 430 mm.



#### Scanner holder 1392

Steel sheet, powder coated RAL 7035.

With adjustable bolt-on points at the back and sides. Tubular strut with multiple holes, with clamping bracket for attaching the scanner bag onto almost all of our products in virtually any position.

Scanner intake W x D x H: 120 x 87 x 150 mm Front opening: 40 mm wide



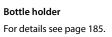














**Tablet holder** For details see page 87.



Scanner holder Virtually any position.



Order no.	Capacity kg	Wheel-Ø mm	Platform size L x W mm	Outside dimensions L x W x H mm	No. of shelves	Height of step mm	Clearance betw. steps	Shelf heights mm	Net weight kg	
2105	250	125	1000 x 600	1322 x 611 x 1155	2	504	252	200, 820	45	
2106	250	125	1000 x 600	1322 x 611 x 1155	3	504	252	200, 510, 820	57	
2107	250	125	1000 x 600	1322 x 611 x 1880	3	928	232	200, 825, 1445	64	
2108	250	125	1000 x 600	1322 x 611 x 1880	4	928	232	200, 680, 1155, 1630	77	
1392	-	_	_	_	_	_	_	_	1	



# **EURO BOX CARTS**

#### Robust:

400 kg capacity due to stable tubular and sectional steel construction and high-quality castors.

#### Selves:

Can be bolted in a 100 mm grid, either horizontal or inclined. Support struts for easier loading and unloading.



#### 4 TPE swivel castors:

High-quality non-marking fetra TPE tyres with groove ball bearing. High manoeuvrability due to 4 swivel castors.

# 10 years warranty

#### Euro box roller

Suitable for Euro boxes 600 x 400 mm, powder coated, blue RAL 5007, 4 swivel castors with TPE tyres, hubs with groove ball bearing. 2 swivel castors with wheel locks, according to the European Standard EN 1757-3 (safety of platform trolleys).

#### 13580 | 13680

Open angle steel construction.

#### 13585

Steel plate tray leak-proof welded. Rim 22 mm high. Especially adapted for the transport of open-worked boxes with lubricated or wet parts. Nothing drips on the floor.

#### 13581

With platform made of derived timber boards, rim 15 mm high.

#### 13582

With platform made of derived timber material board, flush with frame.

#### 13590

Box roller made of plastic (ABS 1st choice). Colour blue. 4 swivel castors, 2 swivel castors with wheel locks, wheels made of polyamide, hubs with glide bearing. Flat packed delivery.

# Insertable shaft 13560

insertable shaft for 13580 | 13581 | 13585 | 13680.













Accessories on pages 184-185

	Order no.	Capacity kg	Wheel-Ø mm	Platform size L x W mm	Loading height mm	Type	Net weight kg	
Euro box	13580	250	125	605 x 405	182	open frame	9	
rollers	13680	250	125	810 x 610	182	open frame	11	
	13585	250	125	605 x 405	182	steel plate platform	13	
	13581	250	125	605 x 405	194	with boards	11	
	13582	250	125	605 x 405	209	with boards	12	
	13590	250	100	605 x 405	145	open frame	4	
	13560	-	-	-	-	_	1,4	













#### Euro box roller

with push handle. Suitable for Euro boxes 600 x 400 mm, powder coated, blue RAL 5007, 4 swivel castors with TPE tyres, hubs with groove ball bearing. 2 swivel castors with wheel locks, according to the European Standard EN 1757-3 (safety of platform trolleys).

#### 135800

Open angle steel construction.

#### 135810

With platform made of derived timber boards, rim 15 mm high.

#### 135820

With platform made of derived timber material board, flush with frame.

#### 13587

Open angle steel construction with tubular push bar. The face end of the frame opposite the push bar is open (without rim), so that boxes can be drawn on or off.

	Order no.	Capacity kg	Wheel-Ø mm	Platform size L x W mm	Loading height mm	Туре	Net weight kg	
Euro box rollers	135800	250	125	605 x 405	182	open frame	11	
	135810	250	125	605 x 405	182	with boards	13	
	135820	250	125	605 x 405	209	with boards	14	
	13587	250	125	605 x 405	182	open frame	11	

Euro boxes on page 100

Accessories on pages 184-185





Compatible for Euro boxes 600 x 400 mm, powder coated blue RAL 5007.

4 swivel castors with TPE tyres, hubs with groove ball bearing. 2 wheels with locks, according to European Standard EN 1757-3 (safety of platform trolleys).

Flat packed delivery.

#### 13540

Roller with 2 platforms. Both platforms of derived timber material board housed in frames, rim 15 mm high. Clearance between platforms 400 mm, total height 638 mm. Capacity of upper shelf 100 kg.

#### 13550

As 13540, but platforms flush with top edge of frame.

Capacity of upper shelf 100 kg.

#### 135400

As 13540, but with tubular push bar, total height 970 mm. Capacity of upper shelf 100 kg.

#### 135500

as 13550, but with tubular push bar, total height 970 mm. Capacity of upper shelf 100 kg.

# 135600

Roller with 2 shelf frames for Euro boxes. Cearance between shelf frames 500 mm, total height 970 mm.

Capacity of upper shelf 80 kg.

#### 135610

As 135600, but with shelves of derived timber material board housed in frames, rim 15 mm high.

Capacity of upper shelf 80 kg.













Accessories on pages 184-185

	Order no.	Capacity kg	Wheel-Ø mm	Platform size L x W mm	Loading heights mm	Туре	Net weight kg	
Euro box rollers	13540	250	125	605 x 408	194, 623	with boards	17	
	13550	250	125	605 x 405	209, 638	with boards	19	
	135400	250	125	605 x 408	194, 623	with boards	18	
	135500	250	125	605 x 405	209, 638	with boards	21	
	135600	250	125	605 x 405	182, 712	open frames	15	
	135610	250	125	605 x 405	194, 724	with boards	19	









2390

# Euro box carts Modular system

Tubular and sectional steel construction, bolted, powder coated.

4 swivel castors with TPE tyres, hubs with groove ball bearing, 2 wheels with locks, according to European Standard EN1757-3 (safety of platform trolleys).

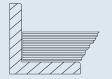
Variable use of shelf frames, distance 50 mm, angle when inclined up to 15° and 30°. Capacity per shelf 80 kg.



3 shelf-frames for 1 – 2 Euro boxes each 600 x 400 mm. Delivery without boxes.

# 2381 | 2391

With 3 platforms made of derived timber material boards, rim 13 mm high.



2382 | 2392

Open frames with 3 or 6 Euro boxes 600 x 400 x 145 mm.







2382



	Order no.	Capacity kg	Wheel-Ø mm	Platform size L x W mm	Outside dimensions L x W x H mm	Туре	Loading heights mm	Net weight kg	
Euro box	2380	250	125	410 x 610	525 x 666 x 1101	open frames	238, 538, 838	27	
carts	2390	250	125	820 x 610	935 x 666 x 1101	open frames	238, 538, 838	33	
	2381	250	125	410 x 610	525 x 666 x 1101	with boards	251, 551, 851	35	
	2391	250	125	820 x 610	935 x 666 x 1101	with boards	251, 551, 851	48	
	2382	250	125	410 x 610	525 x 666 x 1101	with boxes	238, 538, 838	32	
	2392	250	125	820 x 610	935 x 666 x 1101	with boxes	238, 538, 838	53	

Euro boxes on page 100

Accessories on pages 183-185 (No bigger wheel-Ø possible)



# Euro box carts Modular system

Euro box carts, tubular and sectional steel construction, bolted, powder coated blue RAL 5007.

4 swivel castors with TPE tyres, hubs with groove ball bearing, 2 wheels with locks, according to European Standard EN1757-3 (safety of platform trolleys).

Variable use of shelf frames, distance 100 mm, angle when inclined 15° and 30°.

Shelf heights: 300, 600, 900, 1200, 1500 mm Capacity per shelf 80 kg.

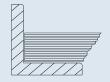
#### 1370

5 shelf-frames for every 2 euro boxes each 600 x 400 mm.

Delivery without boxes.

#### 1371

With 5 platforms made of derived timber material boards, rim 13 mm high.



# **1372** with 10 euro boxes 1335, 600 x 400 x 145 mm.







	_			
Furo	boxes	Λn	nage	100

Accessories on pages 183-185 (No bigger wheel-Ø possible)

	Order no.	Capacity kg	Wheel-Ø mm	Platform size L x W mm	Outside dimensions L x W x H mm	Туре	Loading heights mm	Net weight kg	
Euro	1370	400	160	820 x 610	935 x 666 x 1686	open frames	298, 598, 898, 1198, 1498	59	
box carts	1371	400	160	820 x 610	935 x 666 x 1686	with boards	311, 611, 911, 1211, 1511	84	
	1372	400	160	820 x 610	935 x 666 x 1686	with boxes	298, 598, 898, 1198, 1498	68	













## **Euro box carts** Modular system

Euro box carts, tubular and sectional steel construction, bolted, powder coated blue RAL 5007.

4 swivel castors with TPE tyres, hubs with groove ball bearing, 2 wheels with locks, according to European Standard EN1757-3 (safety of platform trolleys).

Variable use of shelf frames, distance 100 mm, angle when inclined 15° and 30°.

Shelf heights: 300, 600, 900, 1200, 1500 mm Capacity per shelf 80 kg.

#### 1383

5 shelf-frames for 3 euro boxes each 600 x 400 mm. Delivery without boxes.

#### 1384

With 5 platforms made of derived timber material boards, rim 13 mm high.



## 1398

With euro boxes

3 boxes 600 x 400 x 145 mm 6 boxes 600 x 400 x 170 mm 6 boxes 600 x 400 x 220 mm.

## 1399

With 15 euro boxes 1335, 600 x 400 x 145 mm.

	Order no.	Capacity kg	Wheel-Ø mm	Platform size L x W mm	Outside dimensions L x W x H mm	Type	Loading heights mm	Net weight kg	
Euro	1383	400	160	1240 x 610	1372 x 685 x 1686	open frames	298, 598, 898, 1198, 1498	70	
box carts	1384	400	160	1240 x 610	1372 x 685 x 1686	with boards	311, 611, 911, 1211, 1511	109	
	1398	400	160	1240 x 610	1372 x 685 x 1686	with boxes	298, 598, 898, 1198, 1498	97	
	1399	400	160	1240 x 610	1372 x 685 x 1686	with boxes	298, 598, 898, 1198, 1498	96	

Euro boxes on page 100

Accessories on pages 183-185 (No bigger wheel-Ø possible)



# Storage trolleys Modular system

Tubular steel and steel section construction, powder coated. 2 swivel and 2 fixed-wheel castors, TPE tyres, 125 x 32 mm, hubs with groove ball bearing.

Swivel castors with wheel locks, according to the European Standard EN 1757-3 (safety of platform trolleys).

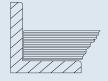
Capacity upper and middle shelf 50 kg.

# 32900 | 32910

Open frames without board. Loading heights: 197, 652, 1152 mm

#### 32901 | 32911

With 3 platforms made of derived timber material boards, rim 13 mm high. Loading heights: 209, 664, 1164 mm



#### 32902 | 32912

With 3 plastic boxes, 1 pc. 600 x 400 x 145 mm 2 pcs. 600 x 400 x 220 mm.

Loading heights: 197, 652, 1152 mm

# 32910 | 32911 | 32912

Storage trolley with tiltable surfaces. Upper and middle platform tiltable to both sides by 15° and 30°, locked by spring catch.











Order no.

Capacity



Туре

Net weight

			кg	mm	L X VV IIIIII	LXWXHIIIII		кg	
	Storage trolleys	32900	200	125	605 x 405	821 x 455 x 1178	open frames	22	
		32910	200	125	605 x 405	821 x 455 x 1178	open frames	24	
- h 100		32901	200	125	605 x 405	821 x 455 x 1178	with boards	31	
o boxes on page 100		32911	200	125	605 x 405	821 x 455 x 1178	with boards	33	
essories		32902	200	125	605 x 405	821 x 455 x 1282	with boxes	28	
nage: 183-185		32912	200	125	605 x 405	821 x 455 x 1282	with boxes	30	

Platform size

Outside dimensions

Wheel-Ø

Euro

Acce on pages 183-185



32920









# Storage trolleys Modular system

Made of tubular and sectional steel, welded and powder coated blue RAL 5007, bolted construction.

2 swivel and 2 fixed-wheel castors, TPE tyres, 125 x 32 mm, hubs with groove ball bearing.

2 wheels with locks, according to European Standard EN1757-3 (safety of platform trolleys).

Flat packed delivery. Loading heights: 285, 540, 795, 1050 mm Capacity per shelf 60 kg.

#### 32920

4 shelves of derived timber board, rim 10 mm high.

#### 32921

Design as 32920, but additinally with 4 storage boxes 1786, dimensions  $L \times W \times H$ : 500/450  $\times$  310  $\times$  200 mm.

#### 32930

4 shelves of derived timber board, rim 10 mm high.

#### 32931

Design as 32930, but additinally with 8 storage boxes 1786, dimensions  $L \times W \times H$ : 500/450 x 310 x 200 mm.

	Order no.	Capacity kg	Wheel-Ø mm	Platform size L x W mm	Outside dimensions L x W x H mm	Туре	Net weight kg	
Storage	32920	250	125	320 x 470	430 x 513 x 1130	with boards	24	
trolleys	32921	250	125	320 x 470	430 x 513 x 1250	with boxes	29	
	32930	250	125	630 x 470	740 x 513 x 1130	with boards	32	
	32931	250	125	630 x 470	740 x 513 x 1250	with boxes	43	

Storage boxes on page 100





# Storage trolleys Modular system

Made of tubular and sectional steel, welded and powder coated blue RAL 5007, bolted construction.

2 swivel and 2 fixed-wheel castors, TPE tyres, 125 x 32 mm, hubs with groove ball bearing.

2 wheels with locks, according to European Standard EN1757-3 (safety of platform trolleys).

Flat packed delivery. Loading heights: 285, 540, 795, 1050 mm Capacity per shelf 60 kg.

# 32940

4 shelves of derived timber boards, rim 10 mm high.

#### 32941

Design as 32940, but additionally with 12 storage boxes 1786, dimensions L x W x H: 500/450 x 310 x 200 mm.

#### 32950

4 shelves of derived timber board, rim 10 mm high.

#### 32951

Design as 32950, but additionally with 16 storage boxes 1786, dimensions L x W x H: 500/450 x 312 x 200 mm.









	Order no.	Capacity kg	Wheel-Ø mm	Platform size L x W mm	Outside dimensions L x W x H mm	Туре	Net weight kg	
Storage	32940	250	125	940 x 470	1050 x 513 x 1130	with boards	42	
trolleys	32941	250	125	940 x 470	1050 x 513 x 1250	with boxes	58	
	32950	250	125	1250 x 470	1360 x 513 x 1130	with boards	50	
	32951	250	125	1250 x 470	1360 x 513 x 1250	with boxes	71	















Order no.	Capacity kg	Platform size L x W mm	Outside dimensions L x W x H mm	Type	No. of shelves	Loading heights mm	Net weight kg	
2881	250	900 x 315	1050 x 362 x 1205	with boards	3	370, 670, 970	33	
2882	250	900 x 315	1050 x 362 x 1205	with boxes	3	370, 670, 970	40	
2883	250	1240 x 415	1355 x 477 x 1197	with boards	3	370, 670, 970	46	
2884	250	1240 x 415	1355 x 477 x 1197	with boxes	3	370, 670, 970	58	
2891	300	1280 x 2 x 315	1420 x 740 x 1530	with boards	4	370, 670, 970, 1270	96	
2892	300	1280 x 2 x 315	1420 x 740 x 1530	with boxes	4	370, 670, 970, 1270	123	

## Assembly trolleys Modular system

Made of tubular and sectional steel, welded and powder coated blue RAL 5007, bolted construction.

4 swivel castors with TPE tyres 125 x 32 mm, hubs with groove ball bearing, according to European Standard EN1757-3 (safety of platform trolleys).

Variable use of shelves, steel frame with inserted derived timber material board, surface beech grain, 12 mm high skirting. Distance 100 mm, angle continuously adjustable of 0° to 35°. Secure locking by handle screws.

Capacity per shelf 60 kg.

German Patent 10 2005 062 391

#### 2881 | 2883

One-sided construction, 3 shelves made of derived material timber board, 12 mm high skirting.

#### 2882

Construction as 2881, but additionally with 12 storage boxes; dimensions L x W x H  $230/200 \times 147 \times 132$  mm and  $4 \text{ boxes } 350/300 \times 210 \times 145$  mm.

#### 2884

Construction as 2883, but additionally with 12 Euro boxes size L x W x H 400 x 300 x 145 mm.

#### 2891

Two-sided construction, two-part shelves made of derived material timber board, 12 mm high skirting.

## 2892

Construction as 2891, but additionally with 16 storage boxes; dimensions L x W x H 230/200 x 147 x 132 mm and 24 boxes 350/300 x 210 x 145 mm and 12 boxes 350/300 x 210 x 200 mm.

#### **Additional shelves**

Add. shelf for	Order no.
2881   2882	2888
2883   2884	2899
2891   2892	2898

Euro and Storage boxes on page 100

# STORAGE BOXES | EURO BOXES

# 10 years warranty

## Storage boxes 1781 - 1786

Made of robust impactresistant synthetic material, smooth surface and therefore easy to clean. Colour grey.

#### Euro boxes 1308 - 1339

In standard Euro dimensions, made of high-quality, shock-resistant plastic, mainly Polyethylene (PE) and Polypropylene (PP). These materials are resistant to all common alkaline solutions and acids, neutral to smell and taste, physiologically recognized as safe and remain in the temperature range between – 40° and +100° stable as far as dimensions and material is concerned. Colour grey.

# Cover for euro boxes 1315 | 1338

Hinge lid with 2 spring locks, lid can be security-sealed.















1335



1330



1336

1339







	Order no.	Outside dimensions L x W x H mm	Inside dimensions L x W x H mm	Content litres	Capacity kg	Net weight kg	
Storage boxes	1781	170/145 x 102 x 78	-	-	1	0,1	
	1782	230/200 x 147 x 132	-	_	3,2	0,3	
	1783	350/300 x 210 x 145	_	-	8	0,6	
	1784	350/300 x 210 x 200	_	-	10,5	0,8	
	1786	500/450 x 310 x 200	_	-	24,5	1,4	
Euro boxes	1309	400 x 300 x 145	366 x 264 x 130	12	15	0,9	
	1335	600 x 400 x 145	558 x 358 x 142	28	20	1,6	
	1330	600 x 400 x 170	558 x 358 x 165	33	20	3,3	
	1336	600 x 400 x 220	558 x 358 x 216	43	20	1,8	
	1339	600 x 400 x 280	558 x 358 x 275	55	20	2,3	
	1308	600 x 400 x 325	558 x 358 x 320	64	20	3,8	
	1337	600 x 400 x 425	570 x 370 x 422	89	20	3,6	
Cover	1315	400 x 300	-	-	_	0,4	
	1338	600 x 400	_	_	_	0,7	

# **MOBILE TILTING STANDS**



# **MOBILE TILTING STANDS**



# Mobile tilting stands

For plastic boxes, steel plate boxes, wire baskets etc., adjustable in height and mobile.

Sectional steel-/ tubular construction with steel plate platform. Powder coated blue RAL 5007. 4 swivel castors with TPE tyres, hubs with bush bearing, 2 wheels with locks.

#### 3260 | 3270

Steel plate platform with all side rim, 20 mm high. Not inclinable, adjustable in height in intervals of 25 mm.

# 3280 | 3282

Steel plate platform with single-sided lay-on edge, straight or inclinable by 15° und 30°, adjustable in height in intervals of 25 mm.











	Order no.	Capacity kg	Wheel-Ø mm	Platform size L x W mm	Height adjustable from – to mm	Net weight kg	
Mobile tilting stands	3260	150	75	605 x 405	524-774	17	
	3270	150	75	605 x 405	720 – 995	17	
	3280	150	75	510 x 410	500 – 775	18	
	3282	150	75	510 x 410	755 – 1105	18	

# **MOBILE TILTING STANDS | ROLLER SUPPORT**













#### Platform size L x W mm Order no. Wheel-Ø Height adjustable Net weight kg Capacity Mobile tilting stands 250 125 750 x 450 655 - 1025 35 3285 3286 250 125 750 x 450 720 - 1080 39 3290 150 75 510 x 410 510 - 700 24 3291 150 75 510 x 410 720 - 1070 28 150 75 3191 780 – 1130 21 Roller support

#### Mobile tilting stands

For plastic boxes, steel plate boxes, wire baskets etc., adjustable in height and mobile.

Sectional steel-/ tubular construction with steel plate platform. Powder coated blue RAL 5007. 4 swivel castors with TPE tyres, hubs with bush bearing, 2 wheels with locks.

#### 3285

Steel plate platform with single-sided lay-on edge, straight or inclinable by 15° und 30°, continuously adjustable in height via rack and pinion jack, even under load. 2 telescopic pillars.

#### 3286

Steel plate platform with single-sided lay-on edge, straight or inclinable by 15° und 30°, continuously adjustable in height via hydraulic pump, even under load. Operated via pedal, precisely adjustable via lowering valve.

#### 3290 | 3291

Steel plate platform with single-sided lay-on edge, straight or inclinable by 15° und 30°, continuously adjustable in height, rotatable and lockable, with pneumatic lowering damping.

# Roller support 3191

To support long materials on saws, presses, drills etc. Continuously adjustable in height, rotatable and lockable, with pneumatic lowering damping. Mobile. Supporting roller of tubular steel 450 mm, 60 mm Ø, ball bearing mounted. Loose gravity-stops on both sides 20 mm above top edge of roller (automatically turn away for wide work pieces).

4 swivel castors with locks. Flat packed for easy self assembly.

Disassembled delivery, easy self-assembly. Warranty for 3286, 3290/3291 and 3191 2 years.

# **HEAVY-DUTY CARTS**











# Super-MultiVario-Transporter Modular System

The Super-MultiVariotransporter is especially designed for heavy loads.

High-quality elasticated solid-rubber wheels and hubs with ball bearings guarantee an extreme manoeuvrability and a smooth run.

Steel tube and sectional steel welded, powder coated, blue RAL 5007. Platforms and ends made of antislip waterproof plywood boards (insert type of board).

2 swivel and 2 fixed-wheel castors, elasticated solid rubber tyres 200 x 50 mm, blue-grey "trackless", hubs with ball bearings.

Swivel castors with wheel locks, according to the European Standard EN 1757-3 (safety of platform trolleys). Usable height 283 mm.

#### Stanchioned trolleys 12582 - 12586

With 4 insertable stanchions. Usable height 600 mm.

	Order no.	Capacity kg	Wheel-Ø mm	Platform size L x W mm	Outside dimensions L x W x H mm	Net weight kg	
Platform trolleys	12592	1200	200	1000 x 700	1076 x 700 x 283	38	
	12593	1200	200	1200 x 800	1276 x 800 x 283	42	
	12595	1200	200	1600 x 800	1676 x 800 x 283	56	
	12596	1200	200	2000 x 800	2076 x 800 x 283	86	
Stanchioned trolleys	12582	1200	200	1000 x 700	1076 x 700 x 887	42	
	12583	1200	200	1200 x 800	1276 x 800 x 887	46	
	12585	1200	200	1600 x 800	1676 x 800 x 887	60	
	12586	1200	200	2000 x 800	2076 x 800 x 887	90	
Open carts	12502	1200	200	1000 x 700	1155 x 700 x 1005	42	
	12503	1200	200	1200 x 800	1355 x 800 x 1005	47	
	12505	1200	200	1600 x 800	1755 x 800 x 1005	60	
	12506	1200	200	2000 x 800	2155 x 800 x 1005	87	

Accessories on pages 183-185

#### **HEAVY CARTS**



# Super-MultiVario-Transporter Modular System

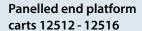
The Super-MultiVariotransporter is especially designed for heavy loads.

High-quality elasticated solid-rubber wheels and hubs with ball bearings guarantee an extreme manoeuvrability and a smooth run.

Steel tube and sectional steel welded, powder coated, blue RAL 5007. Platforms and ends made of antislip waterproof plywood boards (insert type of board).

2 swivel and 2 fixed-wheel castors, elasticated solid rubber tyres 200 x 50, blue-grey "trackless" hubs with ball bearings.

Swivel castors with wheel locks, according to the European Standard EN 1757-3 (safety of platform trolleys).



Side panels made of antislip waterproof. Side panel height: 500 mm

#### Table top cart 12497

Square platforms.

Capacity upper platform 500 kg.

Table top cart 12402 - 12406 12422 - 12426

Rectangular platforms.

Capacity upper and middle platform 500 kg.

#### Add-on kit 2149

Steel plate drawer with ball pull-out and cylinder lock.
Height x Width x Depth inside 105 x 410 x 475 mm
(2 kits per cart possible,

for type 12497 1 kit per cart).

Accessories on pages 183-185











Add-on kit for table top carts

steel plate drawer with ball pullout and cylinder lock.

Height x Width x Depth inside 105 x 410 x 475 mm.



### Drawer subdivision-set

made of galvanized steel sheet, insertable. 2 longitudinal partitions and 6 dividing sheets.

	Order no.	Capacity kg	Wheel- Ø mm	Platform size L x W mm	Outside dimensions L x W x H mm	Shelf heights mm	Net weight kg	
Panelled end	12512	1200	200	1000 x 700	1155 x 700 x 1005	283	45	
platform carts	12513	1200	200	1200 x 800	1355 x 800 x 1005	283	52	
	12515	1200	200	1600 x 800	1755 x 800 x 1005	283	64	
	12516	1200	200	2000 x 800	2155 x 800 x 1005	283	96	
Table top carts	12497	1200	200	700 x 700	910 x 700 x 925	283, 925	54	
	12402	1200	200	1000 x 700	1210 x 700 x 925	283, 925	67	
	12403	1200	200	1200 x 800	1410 x 800 x 925	283, 925	77	
	12405	1200	200	1600 x 800	1810 x 800 x 925	283, 925	100	
	12406	1200	200	2000 x 800	2210 x 800 x 925	283, 925	156	
	12422	1200	200	1000 x 700	1210 x 700 x 925	283, 604, 925	97	
	12423	1200	200	1200 x 800	1410 x 800 x 925	283, 604, 925	108	
	12425	1200	200	1600 x 800	1810 x 800 x 925	283, 604, 925	144	
	12426	1200	200	2000 x 800	2210 x 800 x 925	283, 604, 925	228	
Sheet steel drawer	2149	-	_	_				
Subdivision-set	2148/ES	_	_	_			_	







18212-1 | 18213-1





# Super-MultiVario-Transporter Modular System

The Super-MultiVariotransporter is especially designed for heavy loads.

Steel tube and sectional steel welded, powder coated, blue RAL 5007.

1 fix and 3 shelves made of waterproof stable plywood boards. 1 side anti-slip the other side smooth.

Variable use of shelves, minimum distance 100 mm.

Shelf heights: 283, 688, 1088, 1488 mm

# Capacity per shelf 180 kg.

High-quality elasticated solid-rubber wheels and hubs with ball bearings guarantee an extreme manoeuvrability and a smooth run.

2 swivel and 2 fixed-wheel castors, elasticated solid rubber tyres 200 x 50, blue-grey "trackless" hubs with ball bearings.

Swivel castors with wheel locks, according to the European Standard EN 1757-3 (safety of platform trolleys).

# Shelved trolleys 18212 -1 | 18213-1 18312 -1 | 18313-1

Ends of tubular construction with intermediate uprights at intervals of approx. 130 mm. Detachable side panels, also with intermediate uprights.

#### **Shelves**

Additional charge or price reduction for shelves including 1 pair of support brackets.

Size mm	Order no.
1000 x 700	E18202ETAW
1200 x 800	E18203ETAW

	Ordern no.	Capacity kg	Wheel-Ø mm	Platform size L x W mm	Outside dimensions L x W x H mm	Net weight kg	
Shelved trolleys	18202	1200	200	1000 x 700	1173 x 700 x 1583	85	
	18203	1200	200	1200 x 800	1373 x 800 x 1583	101	
	18212-1	1200	200	1000 x 700	1184 x 724 x 1583	103	
	18213-1	1200	200	1200 x 800	1384 x 824 x 1583	121	
	18302	1200	200	1000 x 700	1173 x 700 x 1817	84	
	18303	1200	200	1200 x 800	1373 x 800 x 1817	103	
	18312-1	1200	200	1000 x 700	1184 x 724 x 1817	110	
	18313-1	1200	200	1200 x 800	1384 x 824 x 1817	128	

Accessories on pages 183-185

# **TROLLEYS WITH CARRIER SPARS**



### TROLLEYS WITH CARRIER SPARS











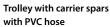
4614 | 4615 | 4616





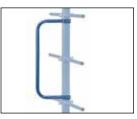
4624 | 4625 | 4626







Anti-skidding device



Push handle

						carrier spars r coated		carrier spars with PVC hose
	Capacity kg	Frame L x W mm	TPE tyres mm	Outside dimensions L x W x H mm	Order no.		Order no.	
Trollies	500	1200 x 800	200 x 40	1400 x 800 x 1807	4614		4614-1	
with carrier spars	500	1600 x 800	200 x 40	1800 x 800 x 1807	4615		4615-1	
	500	2000 x 800	200 x 40	2200 x 800 x 1807	4616		4616-1	
	500	1200 x 800	200 x 40	1400 x 800 x 1807	4624		4624-1	
	500	1600 x 800	200 x 40	1800 x 800 x 1807	4625		4625-1	
	500	2000 x 800	200 x 40	2200 x 800 x 1807	4626		4626-1	

### Trolleys with carrier spars Modular system

A very versatile system for transport and storage of long goods. Carrier spars steplessly adjustable. Trolley completely bolted.

Frame made of sturdy square tube. Cross beams, posts and bars connected with solid screwed joints. Carrier spars made of tubular steel Ø 27 mm with screwed joints. Powder coated blue RAL 5007.

2 swivel and 2 fixed-wheel castors, TPE tyres, hubs with groove ball bearing. Swivel castors with wheel locks, according to EN 1757-3.

Flat packed delivery.

### 4614 | 4615 | 4616

12 one-side carrier spars, useful length 600 mm, useful height of stand 1450 mm.

Carrying capacity per level 80 kg.

### 4624 | 4625 | 4626

24 carrier spars on both sides (12 per side), useful length 370 mm, useful height of stand 1450 mm.

Carrying capacity per level 120 kg (60 kg per side).

### Special version: PVC hose

Carrier spars covered with PVC hose, 3 mm thick, as anti-skid protection. Facilitates the careful handling of the goods.

#### Anti-skidding device

Insertable as a stopper at the end of the carrier spar. Useful height: 30 mm Useful height of PVC hose: 27 mm

Additional charge per trolley with

- one-side carrier spars
- carrier spars on both sides

Additional charge anti-skidding device for single carrier spar Add "AS" to order no. of the trolleys or carrier spar, e.g. "4614AS" or "E4614TAAS".

### **Push handle**

can be bolted onto the outer post of the trolley by means of clamping brackets.

Order no. 4680

Accessories on pages 110, 183-185



### Modules for trolleys with carrier spars

Trolleys can be completed with these modules as often as required, e. g. with further posts and carrier spars or cross beams.

### Shelves for trolleys with carrier spars

Platform of waterproof plywood 15 mm thick, usable on both sides, one side is smooth, the other side an anti-slip surface (plywood), with fastening clamps.


# Carrier spars for trolleys with carrier spars 600 mm long

Not suitable for double-sided mounting.





Modules for trolleys with carrier spars



			Order no.	
Modules for trolleys	1	Horizontal bar 1200 mm long	E4614HS	
with carrier spars		Horizontal bar 1600 mm long	E4615HS	
		Horizontal bar 2000 mm long	E4616HS	
	2	External post	E4614AP	
	3	Middle post	E4614MP	
	4	Cross beam (without rolls)	E4614RT	
	5	Carrier spar 370 mm long (1 set = 2 pieces)	E4624TA	
		Carrier spar 370 mm long with PVC-hose (1 set = 2 pieces)	E4624-1TA	
	6	Carrier spar 600 mm long	E4614TA	
		Carrier spar 600 mm long with PVC-hose	E4614-1TA	

			For carrier spars	without PVC hose	For carrier spars	s with PVC hose
		Size	Order no.		Order no.	
Shelves for trolleys	7	1200 x 600 mm	E4614ET		E4614-1ET	
with carrier spars		1600 x 600 mm	E4615ET		E4615-1ET	
		2000 x 600 mm	E4616ET		E4616-1ET	
	8	1200 x 370 mm	E4624ET		E4624-1ET	
		1600 x 370 mm	E4625ET		E4625-1ET	
		2000 x 370 mm	E4626ET		E4626-1ET	

### **WORK PIECE TROLLEYS**











#### 1301

Workpiece trolley, in sectional steel, with welded wire lattice 75 x 75 mm, powder coated, blue RAL 5007. Continuous platform of derived timber material board, surface beech

2 swivel and 2 fixed-wheel castors, TPE tyres, hubs with precision deep groove ball bearing. Swivel castors with wheel locks, according to the European Standard EN 1757-3 (safety of platform trolleys).

Height of superstructure 1250 mm Total height 1536 mm Wire lattice frame inclined at 11%.



Steel welded, powder coated, grey RAL 7035

#### Thorn bracket

10 mm Ø, Length 200 and 300 mm, Capacity 10 kg

#### **Tubular bracket**

16 mm Ø, Length 300 mm, Capacity 15 kg 22 mm Ø, Length 300 mm, Capacity 15 kg 27 mm Ø, Length 300 mm, Capacity 25 kg

### **Corrugated bracket**

Corrugation spacing, 55 mm, Length 320 mm, Capacity 25 kg

### Forked bracket

Clearance 50 mm, Length 300 mm, Capacity 25 kg

### **Material box**

L x W x H, 250 x 150 x 80 mm Capacity 25 kg

### Material tub

 $L \times W \times H = 1200 \times 250 \times 40 \text{ mm}$ Capacity 50 kg


### Storage box, open

Polypropylene blue, L x W x H 300 x 230 x 150 mm

**Accessories** on pages 183-185



1301 with accessories



Thorn bracket 1310



**Tubular bracket 1302** 



Corrugated bracket 1314



**Tubular bracket 1312** 



**Tubular bracket 1303** 



Forket bracket 1305



Material box 1306



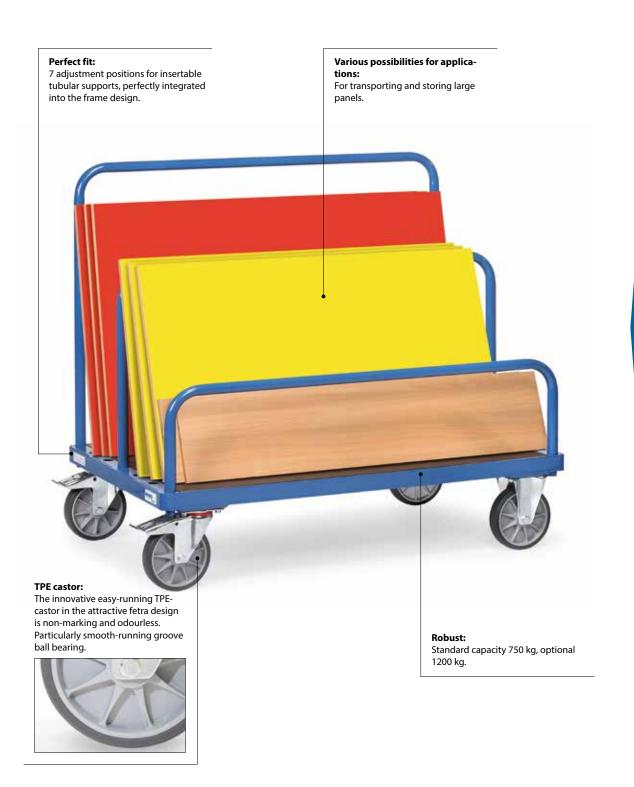
Material tub 1316



Storage box 1307

	Order no.	Capacity kg	Platform size L x W mm	TPE tyres mm	Net weight kg	
Workpiece trolleys	1301	600	1200 x 800	200 x 40	90	
	Order no.	Capacity kg	Size mm		Net weight kg	
Thorn bracket	1310	10	10 Ø x 200 l	length	0,3	
	1311	10	10 Ø x 300 l	length	0,4	
Tubular bracket	1312	15	16 Ø x 300 l	length	0,3	
	1302	25	22 Ø x 300 l	length	0,4	
	1303	25	27 Ø x 300 l	length	0,5	
Corrugated bracket	1314	25	320 leng	gth	0,6	
Forket bracket	1305	25	50 mm clearance x 3	300 mm length	1,0	
Material box	1306	25	L x W x H = 250	x 150 x 80	1,1	
Material tub	1316	50	L x W x H = 1200	) x 250 x 40	7,0	
Storage box, open	1307		L x W x H = 300 x	x 230 x 150	0,5	

### **SHEET MATERIAL TRANSPORT**



### **DOLLIES FOR SHEET MATERIAL**



### Dollies for sheet material 4155 | 4156

Dolly for sheet material with clamping jaws. Steel-welded construction, powder coated blue RAL 5007.

Jaw surface with felt coating. Wheels with either solid rubber or pneumatic tyres, hubs with roller bearings.

Secure clamping by the weight of the load on the clamping construction. Maximal clamping width: 0-60 mm



As 4155 | 4156, but clamping width 30-95 mm (suitable for windows).

### Dollies for sheet material 4165 | 4166

Dolly for sheet material in U-form. Steel sheet construction, powder coated blue RAL 5007, interior surface with felt coating.

Wheels with either solid rubber or pneumatic tyres, hubs with roller bearings.

Clear width: 150 mm

### 4175 | 4176

Dolly for sheet material as 4165 | 4166, but with support and push bar.

Clear width: 150 mm



4155 | 4156



4157 | 4158



4165 | 4166



4175 | 4176



Example of use

	Order no.	Capacity kg	Height mm	Lifting blade length mm	Lifting blade width mm	Total width mm	Solid rubber tyres mm	Pneumatic tyres mm	Net weight kg	
Dollies for	4155	250	305	300	60	284	260 x 56	-	8	
sheet material	4156	250	305	300	60	298	_	260 x 85	6	
	4157	250	307	300	95	319	260 x 56	_	8	
	4158	250	307	300	95	333	-	260 x 85	6	
	4165	500	260	500	150	343	260 x 56	_	8	
	4166	400	260	500	150	357	_	260 x 85	6	
	4175	500	905	500	150	343	260 x 56	-	10	
	4176	400	905	500	150	357	-	260 x 85	8	







### 2075 | 2076

### Carts for sheet material 1075 | 1076

Carts for longitudinal transport of bulky wooden boards and plastic sheets. Tubular steel construction with steel sheet blade, powder coated blue RAL 5007.

Wheels with either solid rubber or pneumatic tyres. Hubs with roller bearings.

2 support wheels 50 mm Ø. Flat packed delivery.

### 2075 | 2076

Cart for sheet material as 1075 | 1076 but fitted with rubber strip (nonskid). With holding-down clamp as tilt lock.



	Order no.	Capacity kg	Height mm	Lifting blade length mm	Lifting blade width mm	Total width mm	Solid rubber tyres mm	Pneumatic tyres mm	Net weight kg	
Carts for	1075	400	1430	500	200	680	250 x 60	_	18	
sheet material	1076	350	1440	500	200	680	_	260 x 85	16	
	2075	400	1450	500	200	680	250 x 60	_	20	
	2076	350	1460	500	200	680	_	260 x 85	18	

### TROLLEYS FOR SHEET MATERIAL



# Trolleys for sheet material 4411 | 4412 | 4413

With fixed tubular supports. Tubular steel and profile steel welded, powder coated blue RAL 5007. Platform made of derived timber material board, surface beech grain. Bolted tubular steel superstructure. 2 swivel and 2 fixed-wheel castors, TPE tyres, hubs with groove ball bearing. Swivel castors with wheel locks.

Effective height: 1050 mm Height retaining bracket: 300 mm

### 4431 | 4432 | 4433

as 4411 | 4412 | 4413, but platform with glued-on fine rubber. Slip-resistant. Saves sensitive transport goods.

### 4445

Welded profile steel and steel tube. Anti-skid loading platform of waterproof plywood. 2 swivel and 2 fixed-wheel castors, TPE tyres, hubs with groove ball bearing. Swivel castors with wheel locks.

Effective height: 1150 mm







	Order no.	Capacity kg	Wheel-Ø mm	Platform size L x W mm	Outside dimensions L x W x H mm	Net weight kg	
Trolleys for sheet material	4411	600	200	1070 x 335	1070 x 610 x 1321	36	
	4412	600	200	1070 x 435	1070 x 710 x 1321	41	
	4413	600	200	1270 x 535	1270 x 810 x 1321	45	
Trolleys for sheet material	4431	600	200	1070 x 335	1070 x 610 x 1321	34	
	4432	600	200	1070 x 435	1070 x 710 x 1321	39	
	4433	600	200	1270 x 535	1270 x 810 x 1321	43	
Trolleys for sheet material	4445	500	200	1500 x 400	1500 x 710 x 1510	59	

### TROLLEYS FOR SHEET MATERIAL











Pallet feet 2021



	Order no.	Capacity kg	Wheel-Ø mm	Platform size L x W mm	Outside dimensions L x W x H mm	Net weight kg	
Sheet material trolleys	4463	750	200	1200 x 800	1320 x 800 x 295	41	
for insertable tubular supports	4463-1*	1200	200	1200 x 800	1320 x 800 x 295	46	
(without tubular sup- ports)	4465	750	200	1600 x 800	1720 x 800 x 295	60	
ports)	4465-1*	1200	200	1600 x 800	1720 x 800 x 295	66	
Sheet material stands	4363	1200	-	1200 x 800	1365 x 800 x 100	45	
(without tubular supports)	4365	1200	-	1600 x 800	1765 x 800 x 100	51	
	Order no.		ngth nm	Height mm	Net	weight kg	
Insertable tubular	3012	12	200	300		5	
supports for sheet material trolleys and for	6012	12	200	600		6	
sheet material stands	9012	12	200	900		7,5	
	3016	16	500	300		6	
	6016	16	500	600		7	
	9016	16	500	900		8,5	
Pallet feet	2021		_	_		6	

### Trolleys for sheet material 4463 | 4463-1 4465 | 4465-1

Up to 1200 kg capacity

Welded sectional and tubular steel, powder coated, with wooden platform. 7 positions for insertable tubular supports. Clearance between supports 90 mm.

2 castor wheels and 2 fixed wheels, castors wheels with wheel lock. **Delivery without tubular supports.** 

750 kg = TPE tyres, hubs with groove ball bearing

1200 kg = elasticated solidrubber tyres, blue-grey "trackless", hubs with ball bearings.

Loading height: 295 mm

### Sheet material stands 4363 | 4365

1200 kg capacity

Welded sectional and tubular steel, powder coated, with wooden platform. 4 rubber feet. 7 positions for insertable tubular supports. **Delivery without tubular supports.**Clearance between tubular

supports 90 mm.
One face end fitted with

6-piece pick-up roller.

#### Pallet feet 2021

As accessory for sheet material stands. Access 100 mm, for pallet truck or fork-lift access.

\*Can not be fitted with FIXSTOP.

Accessories on pages 183-185

### TROLLEYS FOR SHEET MATERIAL



### Glass panel trolleys and trolleys for sheet material

for safe transport of glass panels, wood or plastic panels as well as complete windows or doors.

Trolleys for sheet material. Welded sectional and tubular steel. Powder coated blue RAL 5007.

2 swivel and 2 fixed-wheel castors, elasticated solid rubber tyres, blue-grey "trackless", hubs with ball bearings.

Swivel castors with wheel locks, according to the European Standard EN 1757-3 (safety of platform trolleys).

For up to 1200 kg capacity.

### 4454 | 4455 | 4456

One-sided.

Fitted with rubber strip on one side only.

### 4474 | 4475 | 4476

Double-sided.

Fitted with rubber strip on two sides.



4454 | 4455 | 4456



	Order no.	Capacity kg	Wheel-Ø mm	Outside dimensions LxWxHmm	Loading surface L x W mm	Support height mm	Net weight kg	
Sheet material	4454	1200	200	1276 x 800 x 1788	1276 x 430	1450	66	
trolleys (one-sided)	4455	1200	200	1676 x 800 x 1788	1676 x 430	1450	74	
	4456	1200	200	2076 x 800 x 1788	2076 x 430	1450	99	
Sheet material trol-	4474	1200	200	1276 x 800 x 1783	1276 x 2x 230	1450	72	
leys (double-sided)	4475	1200	200	1676 x 800 x 1783	1676 x 2x 230	1450	80	
	4476	1200	200	2076 x 800 x 1783	2076 x 2x 230	1450	103	

### **TROLLEYS FOR LONG GOODS**



### TROLLEYS FOR LONG GOODS



### **Trolleys for long goods**

Sectional steel construction, with insertable tubular steel stanchions, powder coated.

### 2110

Platform of anti-slipping, waterproof plywood. 4 heavy duty castor wheels, elasticated solid rubber tyres, blue-grey "trackless", hubs with ball bearings. 2 castors with wheel lock.

#### 2111

2 cradles, centre clear for crane or fork-lift loading.
Rhombic arrangement of wheels, on centre 2 fixed wheels, at each end 1 castor wheel with polyurethane tyre 200 x 50 mm.
Hubs with ball bearings. Wheel lock on centre axle.


#### 2113

2 cradles, centre clear for crane or fork-lift loading.

Wheels: on centre axle elasticated solid rubber tyres 360 x 75 mm, at each end 1 castor wheel with elasticated solid rubber tyre 200 x 50 mm, blue-grey "trackless". Wheel lock on centre axle.

### 2123

As 2113, but wheels with polyurethane tyre.









	Order no.	Capacity kg	Outside dimesions L x W x H mm	Loading height mm	Usef. length of stanchions mm		Tyres mm	Net weight kg	
Trolleys for	2110	1500	700 x 700 x 895	338	550	510	200 x 50	61	
long goods	2111	1500	2000 x 600 x 850	350	500	500	200 x 50	74	
	2113	2500	2500 x 700 x 920	420	500	600	360 x 75 / 200 x 50	175	
	2123	3000	2500 x 700 x 920	420	500	600	360 x 75 / 200 x 50	178	

# SHEET METAL DUMP TRUCKS | SELF-TILTING BOXES | TIPPING CONTAINERS

#### Safety and handling:

Separate, ergonomically arranged handles for pushing and tilting. 4 castors for a safe stand in any situation. Equipped as standard with TOTALSTOP-central brake system for safe tipping operation.

#### **Uncompromising quality:**

High-quality sheet steel welded oil-tight by robot, shot-blasted, top finish by means of powder coating.



### Future-proof:

Drainage tap and filter can be easily retrofitted at low cost.



### SHEET METAL DUMP TRUCKS







### Sheet metal dump trucks 4701 - 4703 | 4701/7016 - 4703/7016

Sheet metal dump trucks made of 2 mm thick steel sheet, with double-folded top rim. Welded oil-tight.

Chassis made of 3 mm thick canted steel sheet, with integrated stacker pockets. Kickplate and tilt lock, tubular steel handle. Powder coated blue RAL 5007 or anthracite RAL 7016.

Fitted with 2 swivel and 2 fixed-wheel castors, TPE tyres 200 x 40 mm, hubs with groove ball bearing.

Eqipped as standard with TOTALSTOP - central brake system on swivel castors, according to the European Standard EN 1757-3 (safety of platform trolleys).

Suitable for pushing and for stacking.

### 4704 | 4704/7016

Fitted with 2 swivel and 2 fixed-wheel castors, elasticated solid rubber tyres 200 x 50 mm, blue-grey "trackless", hubs with ball bearings.

Eqipped as standard with TOTALSTOP - central brake system on swivel castors, according to the European Standard EN 1757-3 (safety of platform trolleys).

Details see page 5.

Suitable for pushing and for stacking.

Tilting process starts manually. For emptying with a forklift or with heavy loading we recommend a self-tilting box or a tipping container.

### **Accessories:**

#### Drainage tap

Can be retrofitted. With filter to separate liquids from solids. Add an 'A' suffix to the order number of the relevant truck (e.g. 4701A).

### Safety chain

As anti-skidding and safety device with tow hook.

Order no. 4707





4701 | 4701/7016





4702 | 4702/7016 - 4704 | 4704/7016



**Safety chain**As anti-skidding and safety device with tow hook.



TOTALSTOP – central brake system
Eqipped as standard on swivel castors.



**Drainage tap and filter**With filter to separate liquids from solids. Can be retrofitted.



Dimensions of for	klift sleeves	Order no.		Contents litres	A mm	B mm	C mm	D mm
	Ô	4701	4701/7016	250	194	203	603	72
		4702	4702/7016	450	194	203	603	72
· A ·	8 A	4703	4703/7016	600	194	327	727	72
	c	4704	4704/7016	800	194	577	977	72

						blue RAL 5007	anthracite RAL 7016
Content litres	Capacity kg	Box size L x W x H mm	Outside dimensions L x W x H mm	Dumping edge height in mm	Net weight kg	Order no.	Order no.
250	750	1200 x 652 x 413	1359 x 713 x 780	780	70	4701	4701/7016
450	750	1214 x 669 x 708	1374 x 730 x 1072	733	83	4702	4702/7016
600	750	1321 x 794 x 735	1458 x 855 x 1099	843	95	4703	4703/7016
800	800	1321 x 1044 x 735	1458 x 1105 x 1099	843	118	4704	4704/7016

### **COVER FOR SHEET METAL DUMP TRUCKS**











47D1 | 47D1/7016







47D2 | 47D2/7016 - 47D4 | 47D4/7016





**Example of use:** Sheet metal dump truck as bin.

			blue RAL 5007	anthracite RAL 7016
	For box size L x W x H mm	Net weight kg	Order no.	Order no.
Cover for sheet material dump truck	1200 x 652 x 413	12,5	47D1	47D1/7016
	1214 x 669 x 708	14,5	47D2	47D2/7016
	1321 x 794 x 735	17,5	47D3	47D3/7016
	1321 x 1044 x 735	22,0	47D4	47D4/7016

### Cover for sheet metal dump trucks 47D1 - 47D4 47D1/7016 - 47D4/7016

Hinged cover for dump truck, can be opened on 2 sides.

When closed (fig. 1), the cover can be locked in place with spring hooks.

When flipped open, the front part (fig. 2) can be secured with spring hooks to prevent unwanted slamming during tilting.

The flipped open back part (fig. 3) of the cover can also be locked in place.

Folded handle rail on front and back of the cover.

Steel sheet 1.5 mm, internally reinforced with 15 x 3 mm steel strip braces.

No external protrusions to avoid any shearing risk.

Powder coated in blue RAL 5007 or anthracite RAL 7016.

Can be retro-fitted.

Surcharge per dump truck.





### Selt-tilting boxes 6030 | 6060 | 6090 | 6120

Self-tilting, fully-emptying boxes for tipping bulk goods automatically.

Self-tilting boxes need not to be lifted for emptying. The empty box moves automatically back into loading position.

Sturdy welded 3 mm sheetsteel design, powder coated in RAL 5007 blue.

Standard-fitted robust fork-lift sleeves, anti-roll safety device and tilt lock.

Link chain as anti-skidding and safety device. Traction cable to activate tilting mechanism, operated from fork-lift truck driver's seat.

#### Set of wheels

2 swivel and 2 fixed-wheel castors made of polyamide, size 200 x 50 mm, fitted underneath the fork-lift sleeves. Swivel castors with wheel locks, according to the European Standard EN 1757-3 (safety of platform trolleys).

Capacity	Order no.
for 6030/6060	
1500 kg	1567
for 6090/6120	
2500 kg	1568

### **Drainage tap**

With filter to separate liquids from solids. Add 'A' suffix to the order number of the relevant truck (e.g. 6030A). Can be retrofitted.

### Replacement safety chain

Safety chain as anti-skidding and safety device with tow hook.

Order no. 4707



6030 | 6060 | 6090 | 6120




Self-tilting box with set of wheels.



Self-tilting box as waste bin with fork-lift.





Drainage tap and filter

With filter to separate liquids from solids. Can be retrofitted.

Dimensions of forklift sleeves	Order no.	Contents litres	A mm	B mm	C mm	D mm
<u>\$</u>	6030	350	190	192	592	90
	6060	600	190	582	982	90
	6090	900	190	582	982	90
	6120	1200	190	582	982	90

	Order no.	Contents litres	Capacity kg	Box size L x W x H mm	Outside dimensions L x W x H mm	Dumping edg without rollers		Net weight kg	
Self-tilting	6030	350	1000	1237 x 666 x 703	1294 x 731 x 833	744	981	126	
boxes	6060	600	1500	1237 x 1076 x 703	1294 x 1141 x 833	744	981	155	
	6090	900	2000	1237 x 1596 x 703	1294 x 1660 x 833	744	989	184	
	6120	1200	2500	1699 x 1157 x 997	1755 x 1222 x 1127	1043	1288	230	









6230 | 6250 | 6275



Tipping container with set of wheels.



Tipping container as a waste container with fork-lift.





Drainage tap and filter

With filter to separate liquids from solids. Can be retrofitted.

Dimensions of forklift sleeves	Order no.	Contents	Α	В	C	D
Ď		litres	mm	mm	mm	mm
— · —	6230	300	192	82	482	72
	6250	500	192	282	682	72
с	6275	750	192	502	902	72

	Order no.	Contents litres	Capacity kg	Box size L x W x H mm	Outside dimensions L x W x H mm	Dumping edge without rollers		Net weight kg	
Tipping	6230	300	750	1088 x 630 x 498	1313 x 690 x 576	418	655	78	
containers	6250	500	1000	1164 x 831 x 598	1389 x 890 x 676	519	756	86	
	6275	750	1000	1164 x 1241 x 598	1390 x 1300 x 676	519	756	108	

### Tipping container 6230 | 6250 | 6275

For tipping bulk goods - even extremely light goods automatically.

#### Particularly low construction.

Tipping containers must be lifted with a fork lift for emptying. By dropping the box to the ground the container will be adjusted automatically and moved back into loading position. Sturdy welded 2 mm sheetsteel design, powder coated in RAL 5007 blue. Standard-fitted fork-lift sleeves, anti-roll safety device and tilt lock. Safety chain as anti-skidding and safety device. Traction cable to activate tilting mechanism, operated from fork-lift truck driver's seat.

### Set of wheels

2 swivel and 2 fixed-wheel castors, made of polyamide, size 200 x 50 mm, fitted underneath the fork-lift sleeves. Swivel castors with wheel locks, according to the European Standard EN 1757-3 (safety of platform trolleys).

Capacity	Order no.
for 6230/6250/6275	
1500 ka	1567

### Drainage tap

With filter to separate liquids from solids. Add 'A' suffix to the order number of the relevant truck (e.g. 6230A). Can be retrofitted.

### Replacement safety chain

Safety chain as anti-skidding and safety device.

Order no. 4708

### **PALLET TRANSPORT**

















\* All special equipments on page 128/129 (stacking frames, tubular push handle, self-locking push handle and shaft and tow hitch) are not suitable.

\*\* 22699-22702 are not suitable for TOTALSTOP.

FIXSTOP only possible on pallet dollies with TPE.

	Order no.	Capacity kg	Outside dimensions L x W x H mm	Platform size L x W mm	For pallet size L x W mm	Height mm	Net weight kg	
Light pallet dolly TPE tyres*	22501*	500	1240 x 830 x 238	1230 x 820	1200 x 800	216	29	
Pallet dollies	22799	750	855 x 655 x 329	810 x 610	800 x 600	282	30	
TPE-tyres	22800	750	1055 x 855 x 329	1010 x 810	1000 x 800	282	33	
	22801	750	1255 x 855 x 329	1210 x 810	1200 x 800	282	34	
	22802	750	1255 x 1055 x 329	1210 x 1010	1200 x 1000	282	35	
Pallet dollies	22879	1050	855 x 655 x 329	810 x 610	800 x 600	282	29	
Polyamide	22880	1050	1055 x 855 x 329	1010 x 810	1000 x 800	282	32	
	22881	1050	1255 x 855 x 329	1210 x 810	1200 x 800	282	33	
	22882	1050	1255 x 1055 x 329	1210 x 1010	1200 x 1000	282	35	
Pallet dollies	22809	1200	855 x 655 x 329	810 x 610	800 x 600	282	31	
Elasticated solid rubber	22810	1200	1055 x 855 x 329	1010 x 810	1000 x 800	282	34	
	22811	1200	1255 x 855 x 329	1210 x 810	1200 x 800	282	35	
	22812	1200	1255 x 1055 x 329	1210 x 1010	1200 x 1000	282	36	
Pallet dollies	22699	2200	855 x 655 x 333	810 x 610	800 x 600	286	39	
Polyurethane**	22700	2200	1055 x 855 x 333	1010 x 810	1000 x 800	286	42	
	22701	2200	1255 x 855 x 333	1210 x 810	1200 x 800	286	43	
	22702	2200	1255 x 1055 x 333	1210 x 1010	1200 x 1000	286	44	

### Light pallet dollies 22501\*

For pallets and lattice boxes. 500 kg capacity.

2 swivel and 2 fixed-wheel castors 160 x 40 mm, TPE tyres, castors with wheel lock, according to the European Standard EN 1757-3 (safety of platform trolleys).

Flat steel frame with downstand beam, without catch corners, powder coated, blue RAL 5007. Because of the decreased bearing profile (20 mm) the revolving frame securely takes the pallets and lattice boxes.

#### **Pallet dollies**

For pallets and lattice boxes. Sturdy sectional steel construction with 4 catch corners for stacking, powder coated, blue RAL 5007.

2 swivel and 2 fixed-wheel castors. Castors with wheel lock, according to the EN 1757-3 (safety of platform trolleys).

22799 | 22800 22801 | 22802

### Capacity 750 kg

TPE tyres 200 x 40 mm, hubs with ball bearings. Very low starting, rolling and swivelling resistance. Tyres are nonmarking (trackless). Low-noise running on even flooring.

22879 | 22880 22881 | 22882

Capacity 1050 kg

Polyamide wheels 200 x 50 mm, hubs with roller bearings. Low rolling resistance, high chemical resistance, non marking. Road noise.

22809 | 22810 22811 | 22812

Capacity 1200 kg

Elasticated solid rubber tyres 200 x 50 mm, blue-grey "trackless", hubs with ball bearings. Low rolling resistance, easy movement, no road noise.

22699 | 22700 22701 | 22702 Capacity 2200 kg

Reinforced version.
Polyurethane tyres 200 x 50 mm, hubs with ball bearings.
Very low rolling resistance, smooth running, no road noise.





### Stacking frames for pallet dollies\*

For parking flat pallets and pallet cages at an ergonomically comfortable level.

Angle steel construction with catch corners, sturdy tubular supports with base plates.

Stable support tubes with foot plates, to be inserted into corner sleeves at the stacking frame. Powder coated, blue RAL 5007.

**4 sizes:** 800 x 600 mm

1000 x 800 mm 1200 x 800 mm 1200 x 1000 mm

#### 3 loading heights:

without pallet dolly:

140 mm

270 mm

370 mm

with pallet dolly:

422 mm

552 mm

652 mm

Stacking frames can be bolted tight with the pallet dolly via base plates and bolting set (included in delivery).





22899-22922

22921



Example of use

Stacking frames					Loading h	eight mm	
for pallet dollies	Order no.	Capacity kg	Platform size L x W mm	For pallet size mm	without pallet dolly	with pallet dolly	Net weight kg
140/422 mm high	22899	1200	810 x 610	800 x 600	140	422	13
	22900	1200	1010 x 810	1000 x 800	140	422	16
	22901	1200	1210 x 810	1200 x 800	140	422	17
	22902	1200	1210 x 1010	1200 x 1000	140	422	18
270/552 mm high	22909	1200	810 x 610	800 x 600	270	552	14
	22910	1200	1010 x 810	1000 x 800	270	552	17
	22911	1200	1210 x 810	1200 x 800	270	552	18
	22912	1200	1210 x 1010	1200 x 1000	270	552	19
370/652 mm high	22919	1200	810 x 610	800 x 600	370	652	15
	22920	1200	1010 x 810	1000 x 800	370	652	18
	22921	1200	1210 x 810	1200 x 800	370	652	19
	22922	1200	1210 x 1010	1200 x 1000	370	652	20





















22890* Push handle* 22892 Self-locking push handle 22894* Shaft and tow hitch* 22895* Shaft and tow hitch*	Order no.		
22894* Shaft and tow hitch*	22890*	Push handle*	
	22892	Self-locking push handle	
22895* Shaft and tow hitch*	22894*	Shaft and tow hitch*	
	22895*	Shaft and tow hitch*	

### Push handle\* 22890

Strong adjustable push handle can be attached at the castor end. The sleeves are welded together with the chassis.

### Self-locking push handle 22892

Self-locking push handle for pallet dollies from 800 mm width. For comfortable and ergonomic moving of empty and loaded pallet dollies. Sturdy tubular steel construction with strong support claws. Handle and cross tube with softgrip. In unlocked position movable via two auxiliary rollers.

Utility patent 20 2014 010 367

### Shaft and tow hitch\* 22894

For the transport with towing vehicles up to 6 km/h. Transports up to 5 pallet dollies possible.

Maximum train weight 2000 kg.

Shaft made of sheet steel. Shaft raises automatically via gas springs into vertical resting position. Robust coupling pin on the fixed-wheel side. Connection via foot operation possible.

### Shaft and tow hitch\* 22895

For the transport with towing vehicles up to 6 km/h. Transports up to 5 pallet dollies possible.

Maximum train weight 2000 kg.

Shaft made of sheet steel. In resting position shaft can be folded frame. Robust coupling pin on the fixed-wheel side. Connection via foot operation possible.

German Patent 10 2004 061 440

All accessories are not suitable for the the light pallet dolly 22501. \*Optional extras can only be purchased with pallet dollies because they are welded together.





### Pallet dollies as tugger train

#### 22601

For pallets and lattice boxes in European standard sizes.

Easy loading and unloading from the side with forklift.

Sturdy sectional steel construction with 4 catch corners for stacking. Powder coated blue RAL 5007.

2 swivel and 2 fixed-wheel castors, with robust steel carriages suitable for tugger trains, wheels with PU tyres on aluminium rims, hubs with precision ball bearings. Swivel castors with wheel locks.

Tyres are non-marking (trackless). Low-noise running on even flooring.

Capacity 1000 kg.

- This coupling system guarantees the best possible directional stability
- Tractors must have front wheel steering and tugger train drawbar!
- Max. 5 pallet dollies per train
- · Max. train speed 6 km/h
- · Max. train weight 3000 kg

German patent 10 2016 108 182

Warranty for tugger trains 3 years.







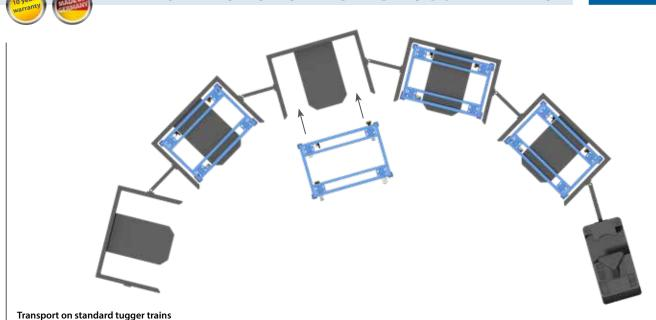
Detail tow hitch and shaft

On the swivel wheel side there is a strong coupling pin Ø 25 mm with leading jaws and automatic safety lock. Coupling height 205 mm

Self-securing flat steel drawbar on the fixed-wheel side. Drawbar eye Ø 26.5 mm. Comfortable foot operation. Automatically rebounds into vertical resting position by means of gas spring.

	Order no.	Capacity kg	Outside dimensions LxWxHmm	Platform size L x W mm	For pallet size L x W mm	Height mm	Net weight kg	
Pallet dollies as tugger train	22601	1000	1327 x 855 x 783	1210 x 810	1200 x 800	290	50	

### TROLLEYS FOR STANDARD TUGGER TRAINS









Extra charge for 1 swivel castor with directional locking device instead of 1 swivel castor without locking device.

4 x 90 degrees locking provides good directional stability in longitudinal and transversal direction. Fixed operating lever underneath the frame, not protruding. To be operated from the long side. Easy reach in any castor position.

German patent 10 2016 110 300.4



Extra charge for 2 swivel castors with fixed locking device operating levers instead of the swivel castors with pivoting operating levers.

Fixed operating levers underneath the frame, not protruding. To be operated from the long side. Easy reach in any castor position. Ground clearance increased to 237 mm, overall height to 282 mm.

	Order no.	Capacity kg	Outside dimensions L x W x H mm	Platform size L x W mm	For pallet size L x W mm	Loading height mm	Net weight kg	
Pallet dollies	23881	1050	1255 x 855 x 327	1210 x 810	1200 x 800	280	34	
for standard tugger trains	23882	1050	1255 x 1055 x 327	1210 x 1010	1200 x 1000	280	34	
	23891	1050	1255 x 855 x 327	1210 x 810	1200 x 800	280	34	
	23892	1050	1255 x 1055 x 327	1210 x 1010	1200 x 1000	280	34	

Order no.		New loading and total height mm	
23990	1 swivel castor with directional locking device	-	
23991	2 swivel castors with fixed locking device operating levers	282/329	

### Pallet dollies for standard tugger trains

### 23881 | 23882 Capacity 1050 kg

Suitable for transport on standard tugger trains. Resilient angle steel design with corner supports.

Powder coated in blue RAL 5007. 4 swivel castors with polyamide wheels 200 x 50 mm white, hubs wit precision ball bearings. 2 swivel castors with full locking device in the lead, diagonal layout.

Ground clearance: 235 mm


### 23891 | 23892

#### Capacity 1050 kg

Construction as in 23881, but 1 castor is electrically conductive, black polypropylene wheel body, hub with precision ball bearings.

Ground clearance: 235 mm

### **HAND CARTS**















#### Bicycle coupling 1297

For hand carts 4091, 4092, 4101 and 4102. Consisting of ball coupling and adapter for seat posts with a diameter of 26 to 31 mm and drawbar with spherical bracket. Load capacity max. 40 kg, fifth wheel load max. 4 kg.

Can not be retrofitted.



Bicycle coupling 1297

For hand carts 6091 and 6101. Construction hot-dip galvanised.

Can not be retrofitted.



#### Reflectors

For hand carts with bicycle couplings, foil reflector strips are included free of charge. 2 x red and 4 x white.

### Hand carts 4091 | 4092

Light hand cart

Made of tubular steel, welded and powder coated blue RAL 5007.

Shaft can be screwed on. Platform made of water-resistant plywood boards.

Wheels with pneumatic tyres, hubs with roller bearings.

Flat packed for easy self assembly.

### 4101 | 4102

Light hand cart with plastic tray. Construction as 4091 | 4092, but without platform made of water-resistant plywood boards.

Red plastic tray: 4101: 90 liters content, L x W x H = 715 x 420 x 320 mm

4102: 200 liters content, L x W x H = 990 x 665 x 476 mm

#### 6091

Construction as 4091, but hot-dip galvanised. Suitable for outdoor area.

#### 6101

Construction as 4101, but hot-dip galvanised. Suitable for outdoor area.

Please add an "V" to the order number when ordering. For surcharge PU tyres see page 186.

	Order no.	Capacity kg	Platform size L x W mm	Outside dimensions L x W x H mm	Pneumatic tyres mm	Net weight kg				
Hand carts with board	4091	200	690 x 356	1381 x 596 x 777	260 x 85	10				
	4092	200	835 x 458	1524 x 682 x 777	260 x 85	13,5				
Hand carts with plastic tray	4101	200	632 x 332	1401 x 596 x 777	260 x 85	9,5				
	4102	200	750 x 425	1566 x 682 x 777	260 x 85	17				
Hand carts with board	6091	200	690 x 356	1381 x 596 x 777	260 x 85	11				
Hand carts with plastic tray	6101	200	632 x 332	1401 x 596 x 777	260 x 85	10,5				
Coupling	1297		for hand carts 4091   4092   4101   4102   6091   6101							





Hand cart, made of tubular steel, welded and powder coated blue RAL 5007.

Rail 180/250 mm high, shaft can be screwed on. Platform made of water-resistant plywood boards.

Wheels with pneumatic tyres, hubs with roller bearings.

### 4107 | 4108 | 4109

Construction as above, but with 4 waterproof box superstructure made of plywood. On request with solid rubber

### 6103L | 6104L | 6105L

6103P | 6104P | 6105P

tyres, without surcharge.

#### Outdoor handcart for outdoor use.

Welded from tubular steel, hotdip galvanized. Platform made of quintet pattern aluminium plate. Railing 180/250 mm high with strong tubular struts. Screw-on drawbar with safety handle and skin-friendly softgrip cover.

Large wheels with galvanized sheet steel rims, optionally with pneumatic or punctureproof polyurethane tyres, hubs with roller bearings. Screwed wheel attachment for easy wheel change.

Please add an "V" to the order number when ordering. For surcharge PU tyres see page 186.







6103 | 6104 | 6105



#### Bicycle coupling 1298

For hand carts 4103 to 4105 and 4107 to 4109. Mounting kit consisting of ball coupling and adapter for seat posts with a diameter of 26 to 31 mm and spherical bracket with bolt-on plates on standard drawbar. Load capacity max. 40 kg, fifth wheel load max. 4 kg.

Can be retrofited.



#### Bicycle coupling 1292

For hand carts 6103 to 6105. Mounting kit consisting of ball coupling and adapter for seat posts with a diameter of 26 to 31 mm and spherical bracket with bolt-on plates on standard drawbar. Load capacity max. 40 kg, fifth wheel load max. 4 kg.

Can be retrofited.



#### Reflectors

For hand carts with bicycle couplings, foil reflector strips are included free of charge. 2 x red and 4 x white.

	Order no.	Capacity kg	Platform size L x W mm	Outside dimensions L x W x H mm	Size of wheel mm	Tyres	Net weight kg	
Hand carts,	4103	200	795 x 445	1476 x 691 x 730	260 x 85	Pneumatic	18	
1 axle	4104	400	845 x 545	1526 x 832 x 801	400 x 100	Pneumatic	22	
	4105	400	1145 x 545	1826 x 832 x 801	400 x 100	Pneumatic	25	
Hand carts with 4	4107	200	795 x 445	1476 x 691 x 730	260 x 85	Pneumatic	21	
boards, 1 axle	4108	400	845 x 545	1526 x 832 x 801	400 x 100	Pneumatic	25	
	4109	400	1145 x 545	1826 x 832 x 801	400 x 100	Pneumatic	31	
Outdoor-Hand carts,	6103L	200	795 x 445	1475 x 682 x 736	260 x 85	Pneumatic	20	
galvanized	6104L	400	845 x 545	1525 x 840 x 811	400 x 100	Pneumatic	24	
	6105L	400	1145 x 545	1825 x 840 x 811	400 x 100	Pneumatic	27	
Outdoor-Hand carts,	6103P	200	795 x 445	1475 x 682 x 736	260 x 85	Polyurethanee	22	
galvanized	6104P	400	845 x 545	1525 x 840 x 811	400 x 100	Polyurethanee	27	
	6105P	400	1145 x 545	1825 x 840 x 811	400 x 100	Polyurethanee	30	
Coupling	1298		for har	nd carts 4103   4104	4105   410	7   4108   4109		
Coupling	1292		fo	or outdoor-hand ca	rts 6103   61	04   6105		













#### Order no. Capacity Platform size Outside dimensions Shelf Pneumatic tyres Net weight L x W mm height mm Hand carts with 4001 500 1060 x 600 1272 x 609 x 1192 308 260 x 85 30 platform 4002 500 1260 x 700 1472 x 709 x 1192 308 260 x 85 38 Hand carts with 4021 500 1000 x 600 1272 x 609 x 1192 308 260 x 85 35 sides 4022 500 1200 x 700 1472 x 709 x 1192 308 260 x 85 45 Hand carts with 4051 500 1000 x 550 1272 x 609 x 1192 308 260 x 85 39 4 sides 4052 500 1200 x 650 1472 x 709 x 1192 308 260 x 85 50 Hand carts with 4122 400 945 x 545 1204 x 600 x 1185 312 260 x 85 36 4 sides 4124 400 1145 x 645 1375 x 700 x 1185 312 260 x 85 44

### Hand carts 4001 | 4002

Made of tubular steel, welded and powder coated blue RAL 5007.

Platform made of waterresistant plywood.

Bogie steering with shaft and handle.

Wheels with pneumatic tyres, hubs with roller bearings.

Shaft with safety handle and with an automatic damped retraction in resting position.

With automatic braking system effective on the front wheels according to the European Standard EN 1757-3.

### 4021 | 4022

Construction as above, but with two ends 300 mm high. Tubular steel frame with waterresistant plywood.

### 4051 | 4052

Construction as above, but with two insertable sides made of waterresistant plywood, 220 mm high.

### 4122 | 4124

Hand cart, made of tubular steel, welded and powder coated blue RAL 5007.

Rail 180/250 mm high, platform, sides and ends made of water-resistant plywood.

Bogie steering with shaft and handle.

Wheels with pneumatic tyres, hubs with roller bearings.

Shaft with safety handle and with an automatic damped retraction in resting position.

With automatic breaking system effective on the front wheels according to the European Standard EN 1757-3.

On request with solid rubber tyres, without surcharge.

Please add an "V" to the order number when ordering.

For surcharge PU tyres see page 186.

### **HAND TRUCKS**











6453V | 6453L | 6454V | 6454L | 6455V | 6455L | 6456V | 6456L

	Order no.	Capacity kg	Platform size L x w mm	Outside dimensions L x W x H mm	Loading height mm	Solid rubber tyres mm	Pneumatic tyres mm	Net weight kg	
Platform	6403V	700	1200 x 800	1545 x 800 x 1125	420	250 x 60	-	66	
	6403L	700	1200 x 800	1545 x 800 x 1130	420	_	260 x 85	62	
	6404V	1000	1200 x 800	1545 x 800 x 1190	490	400 x 80	_	88	
	6404L	1000	1200 x 800	1545 x 800 x 1200	490	-	400 x 100	67	
	6405V	1000	1600 x 900	1945 x 900 x 1190	490	400 x 80	_	98	
	6405L	1000	1600 x 900	1945 x 900 x 1200	490	-	400 x 100	77	
	6406V	1250	2000 x 1000	2345 x 1000 x 1190	490	400 x 80	_	134	
	6406L	1250	2000 x 1000	2345 x 1000 x 1200	490	-	400 x 100	113	
with	6453V	700	1200 x 800	1560 x 825 x 1125	420	250 x 60	_	81	
boards	6453L	700	1200 x 800	1560 x 825 x 1130	420	_	260 x 85	77	
	6454V	1000	1200 x 800	1560 x 825 x 1190	490	400 x 80	_	102	
	6454L	1000	1200 x 800	1560 x 825 x 1200	490	_	400 x 100	80	
	6455V	1000	1600 x 900	1960 x 925 x 1190	490	400 x 80	_	118	
	6455L	1000	1600 x 900	1960 x 925 x 1200	490	-	400 x 100	97	
	6456V	1250	2000 x 1000	2360 x 1025 x 1190	490	400 x 80	-	158	
	6456L	1250	2000 x 1000	2360 x 1025 x 1200	490	-	400 x 100	137	

### Hand trucks Modular system

Made of welded sectional steel, powder coated blue RAL 5007. Surface durably protected, resistant to impact and scratches.

4 tubular sleeves at corners.

Boogie steered by crown gear, scissors-shaped shaft with safety handle with soft rubber grip and with an automatic damped retraction in resting position.

Platform of anti-slipping, waterproof plywood.

Wheels optionally with solid rubber or pneumatic tyres, hubs with roller bearings. With automatic braking system effective on the front wheels according to the European Standard EN 1757-3.

### Hand truck with boards

250/325 mm high, 3 sides tilting, front end fixed. Powder coated tubular steel frame with waterproof plywood platform.

Platform size: length – 60 mm width – 60 mm

### **Traction eye**

On shaft.



Interior-Ø 32 mm.

Add "Z" to order no. of the trolley.

Can not be retrofited.

### Coupling

At rear.



Order no.	1442





### Hand truck with ends and sides made of wire lattice Modular system 6433V - 6436L

600 mm high, sides screwed on platform, Sides mountable and removable. Tubular steel frame with welded wire lattice 40 x 40 x 4 mm, powder coated blue RAL 5007. Platform size =

length - 65 mm, width – 5 mm.

### 6443V - 6446L

As 6433V - 6436L, but 1000 mm high.

### **Traction eye**

On shaft.



Interior-Ø 32 mm.

Add "Z" to order no. of the trolley.

Can not be retrofited.

### Coupling

At rear.



Order no. 1442



6433V | 6433L | 6434V | 6434L | 6435V | 6435L | 6436V | 6436L



6443V | 6443L | 6444V | 6444L | 6445V | 6445L | 6446V | 6446L

	Order no.	Capacity kg	Platform size L x w mm	Outside dimensions L x W x H mm	Loading height mm	Solid rubber tyres mm	Pneumatic tyres mm	Net weight kg	
with sides	6433V	700	1200 x 800	1550 x 850 x 1125	420	250 x 60	_	97	
and ends 600 mm	6433L	700	1200 x 800	1550 x 850 x 1130	420	_	260 x 85	92	
high	6434V	1000	1200 x 800	1550 x 850 x 1190	490	400 x 80	-	116	
	6434L	1000	1200 x 800	1550 x 850 x 1200	490	-	400 x 100	98	
	6435V	1000	1600 x 900	1950 x 950 x 1190	490	400 x 80	-	133	
	6435L	1000	1600 x 900	1950 x 950 x 1200	490	_	400 x 100	115	
	6436V	1250	2000 x 1000	2350 x 1050 x 1190	490	400 x 80	_	166	
	6436L	1250	2000 x 1000	2350 x 1050 x 1200	490	-	400 x 100	142	
with sides and ends	6443V	700	1200 x 800	1550 x 850 x 1415	420	250 x 60	-	108	
1000 mm	6443L	700	1200 x 800	1550 x 850 x 1420	420	-	260 x 85	103	
high	6444V	1000	1200 x 800	1550 x 850 x 1480	490	400 x 80	-	113	
	6444L	1000	1200 x 800	1550 x 850 x 1490	490	-	400 x 100	108	
	6445V	1000	1600 x 900	1950 x 950 x 1480	490	400 x 80	-	148	
	6445L	1000	1600 x 900	1950 x 950 x 1490	490	-	400 x 100	128	
	6446V	1250	2000 x 1000	2350 x 1050 x 1480	490	400 x 80	-	174	
	6446L	1250	2000 x 1000	2350 x 1050 x 1490	490	-	400 x 100	155	

### **SACK TRUCKS**



### Shovel:

Available in various sizes and exchangeable.



### Sack trucks

Handy tubular steel trucks with steel sheet blades, sturdy welded construction, blue RAL 5007. Safety grips. Steel sheet front shovel mountable, therefore exchangeable. Optionally solid rubber, pneumatic tyres or punctereproof polyurethane tyres on synthetic rims, hubs with roller bearings.

Flat packed delivery.

Utility patent 20 2004 010 071.1









	Order no.	Capacity kg	Height mm	Blade depth mm	Blade width mm	Total width mm	Tyre size mm	Tyres	Net weight kg		
Sack trucks	B1115V	250	1150	150	400	590	260 x 56	solid rubber	15		
	B1115L	250	1150	150	400	590	260 x 85	pneumatic	12		
	B1115P	250	1150	150	400	590	260 x 85	polyurethane	12,7		
	B1116V	250	1150	300	480	590	260 x 56	solid rubber	18		
	B1116L	250	1150	300	480	590	260 x 85	pneumatic	15		
	B1116P	250	1150	300	480	590	260 x 85	polyurethane	15,7		
	B1215V	350	1200	150	450	620	260 x 56	solid rubber	19		
	B1215L	350	1200	150	450	620	260 x 85	pneumatic	16		
	B1215P	300	1200	150	450	620	260 x 85	polyurethane	16,7		
	B1216V	350	1200	300	480	620	260 x 56	solid rubber	21		
	B1216L	350	1200	300	480	620	260 x 85	pneumatic	18		
	B1216P	300	1200	300	480	620	260 x 85	polyurethane	18,7		
Handle	1762		with safety loop for tube-Ø 27 mm								

### **STACKING TRUCKS**





### Stacking trucks

Handy tubular steel trucks with steel sheet blades, sturdy welded construction, blue RAL 5007. Safety grips. Steel sheet front shovel mountable, therefore exchangeable.

Optionally solid rubber, pneumatic tyres or punctereproof polyurethane tyres on synthetic rims, hubs with roller bearings.

Curved top bar and transversal struts. For safe transport of circular items such as rolls, cans, buckets etc.

Flat packed delivery.

Utility patent 20 2004 010 071.1



Example of use pneumatic + solid rubber













Solid rubber tyres

Pneumatic-tyres

**PU-tyres** 

	Order no.	Capacity kg	Height mm	Blade depth mm	Blade width mm	Total width mm	Tyre size mm	Tyres	Net weight kg	
Stacking	B1125V	200	1150	250	320	570	260 x 56	solid rubber	14	
trucks	B1125L	200	1150	250	320	570	260 x 85	pneumatic	11	
	B1125P	200	1150	250	320	570	260 x 85	polyurethane	11,7	
	B1325V	300	1300	250	320	580	260 x 56	solid rubber	17	
	B1325L	300	1300	250	320	580	260 x 85	pneumatic	14	
	B1325P	300	1300	250	320	580	260 x 85	polyurethane	14,7	
	B1326V	300	1300	300	480	580	260 x 56	solid rubber	19	
	B1326L	300	1300	300	480	580	260 x 85	pneumatic	16	
	B1326P	300	1300	300	480	580	260 x 85	polyurethane	16,7	
Handle	1762				with safety	loop for tu	be-Ø 27 mm			













### Stacking trucks

Handy tubular steel trucks with steel sheet blades, sturdy welded construction, blue RAL 5007. Safety grips. Steel sheet front shovel mountable, therefore exchangeable.

Optionally solid rubber, pneumatic tyres or punctereproof polyurethane tyres on synthetic rims, hubs with roller bearings.

Curved top bar and transversal struts. For safe transport of circular items such as rolls, cans, buckets etc.

Flat packed delivery.

**Utility patent** 20 2004 010 071.1

### B1330L | B1331L

With replaceable synthetic rockers.

### **Wear parts**

### Plastic skids 1753

1 set with clips. See page 186.

	Order no.	Capacity kg	Height mm	Blade depth mm	Blade width mm	Total width mm	Tyre size mm	Tyres	Net weight kg	
Stacking	B1330V	300	1300	250	320	580	260 x 56	Solid rubber	18	
trucks	B1330L	300	1300	250	320	580	260 x 85	Pneumatic	15	
	B1330P	300	1300	250	320	580	260 x 85	polyurethane	15,7	
	B1331V	300	1300	300	480	580	260 x 56	Solid rubber	20	
	B1331L	300	1300	300	480	580	260 x 85	Pneumatic	17	
	B1331P	300	1300	300	480	580	260 x 85	polyurethane	17,7	
	B1327V	300	1600	250	320	580	260 x 56	Solid rubber	18	
	B1327L	300	1600	250	320	580	260 x 85	Pneumatic	15	
	B1327P	300	1600	250	320	580	260 x 85	polyurethane	15,7	
	B1328V	300	1600	300	480	580	260 x 56	Solid rubber	20	
	B1328L	300	1600	300	480	580	260 x 85	Pneumatic	17	
	B1328P	300	1600	300	480	580	260 x 85	polyurethane	17,7	
Handle	1762				with safety	loop for tu	be-Ø 27 mm			



### **Alu-Stacking trucks**

Aluminium trucks made of tubular aluminium with alu blades, very light and handy to use. Aluminum sheet shovel mountable, therefore exchangeable.

Optionally solid rubber, pneumatic tyres or punctereproof polyurethane tyres on synthetic rims, hubs with roller bearings.

Curved top bar and transversal struts. For safe transport of circular items such as rolls, cans, buckets etc.

Flat packed delivery.



Example of use pneumatic + solid rubber













Solid rubber tyres

Pneumatic-tyres

PU-tyres

	Order no.	Capacity kg	Height mm	Blade depth mm	Blade width mm	Total width mm	Tyre size mm	Tyres	Net weight kg	
Alu-Stacking	A1125V	150	1150	250	320	570	260 x 56	solid rubber	12	
trucks	A1125L	150	1150	250	320	570	260 x 85	pneumatic	9	
	A1125P	150	1150	250	320	570	260 x 85	polyurethane	9,7	
	A1115V	150	1150	150	400	590	260 x 56	solid rubber	11	
	A1115L	150	1150	150	400	590	260 x 85	pneumatic	8	
	A1115P	150	1150	150	400	590	260 x 85	polyurethane	8,7	
	A1116V	150	1150	300	480	590	260 x 56	solid rubber	12	
	A1116L	150	1150	300	480	590	260 x 85	pneumatic	9	
	A1116P	150	1150	300	480	590	260 x 85	polyurethane	9,7	
Handle	1762			\	with safety lo	op for tube-	Ø 27 mm			





A1330L + A1330V







### Alu-Stacking trucks

Aluminium trucks made of tubular aluminium with alu blades, very light and handy to use. Aluminum sheet shovel mountable, therefore exchangeable.

Optionally solid rubber, pneumatic tyres or punctereproof polyurethane tyres on synthetic rims, hubs with roller bearings.

Curved top bar and transversal struts. For safe transport of circular items such as rolls, cans, buckets etc.

Flat packed delivery.

### A1330L | A1331L

With replaceable synthetic rockers.

### **Wear parts**

### Plastic skids 1753

1 set with clips.

	Order no.	Capacity kg	Height mm	Blade depth mm	Blade width mm	Total width mm	Tyre size mm	Tyres	Net weight kg	
Alu-Stacking	A1330V	200	1300	250	320	590	260 x 56	solid rubber	12	
trucks	A1330L	200	1300	250	320	590	260 x 85	pneumatic	9	
	A1330P	200	1300	250	320	590	260 x 85	polyurethane	9,7	
	A1331V	200	1300	300	480	590	260 x 56	solid rubber	13	
	A1331L	200	1300	300	480	590	260 x 85	pneumatic	10	
	A1331P	200	1300	300	480	590	260 x 85	polyurethane	10,7	
	A1325V	200	1300	250	320	590	260 x 56	solid rubber	12	
	A1325L	200	1300	250	320	590	260 x 85	pneumatic	9	
	A1325P	200	1300	250	320	590	260 x 85	polyurethane	9,7	
	A1326V	200	1300	300	480	590	260 x 56	solid rubber	13	
	A1326L	200	1300	300	480	590	260 x 85	pneumatic	10	
	A1326P	200	1300	300	480	590	260 x 85	polyurethane	10,7	
Handle	1762			w	ith safety lo	op for tube	-Ø 27 mm			



### Stairway trucks

Tubular steel, with lifting blades made of steel sheet, sturdy welded construction, powder coated, blue RAL 5007. Safety handles. Steel sheet front shovel mountable.

Flat packed delivery.

### **Utility patent** 20 2004 010 071.1

Curved top bar and transversal struts. For safe transport of circular items such as rolls, cans, buckets etc.

### TK1325 | TK1326

With 2 three-armed wheel spiders, each equipped with 3 TPE tyres 160 mm Ø, hubs with ball bearings.

### TK1327 | TK1328

With 2 pneumatic tyres on synthetic rims, hubs with roller bearings and 2 five-armed wheel spiders, each equipped with 5 TPE wheels 125 mm Ø, hubs with bush bearings.

### Three-arm wheel spider

With 2 three-armed wheel spiders, advantageous for frequent use on stairs and acceptable ground conditions on flat surface.

### Five-arm wheel spider


With 2 pneumatic tyres and 2 five-armed wheel spiders, advantageous for frequent use on bad ground conditions on flat surface and occasional use on stairs.

### Wear parts

### Handle 1762

With safety loop for tube-Ø 27 mm. See page 186.





TK1326

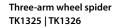






TK1328









Five-arm wheel spider TK1327 | TK1328





Wheel spider lock 1770 Add-on kit for stairway trucks **TK1325** and **TK1326**. For easy moving on 2 wheels on flat surface. Easy self assembly.



Wheel-fixing screwed wheel fixing, easy wheel change.

	Order no.	Capacity kg	Height mm	Lifting blade depth mm	Lifting blade width mm	Total width mm	TPE tyres mm	Pneumatic tyres mm	Net weight kg		
Stairway trucks	TK1325	200	1300	250	320	590	160 x 40	-	18		
	TK1326	200	1300	300	480	590	160 x 40	-	22		
	TK1327	200	1300	250	320	590	-	260 x 85	20		
	TK1328	200	1300	300	480	590	_	260 x 85	22		
Wheel spider lock	1770		for TK1325 and TK1326								
Handle	1762	with safety loop for tube-Ø 27 mm									







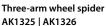






AK1328







AK1327



Five-arm wheel spider AK1327 | AK1328





Wheel spider lock 1770 Add-on kit for stairway trucks **AK1325** and **AK1326**. For easy moving on 2 wheels on flat surface. Easy self assembly.



Wheel-fixing screwed wheel fixing, easy wheel change.

### **Aluminium stairway** trucks

Aluminium tube with aluminium blades, handy welded construction. Safety handles. Aluminium sheet shovel mountable. Flat packed delivery.

Curved top bar and transversal struts. For safe transport of circular items such as rolls, cans, buckets etc.

### AK1325 | AK1326

With 2 three-armed wheel spiders, each equipped with 3 TPE tyres 160 mm Ø, hubs with ball bearings.

### AK1327 | AK1328

With 2 pneumatic tyres on synthetic rims, hubs with roller bearings and 2 five-armed wheel spiders, each equipped with 5 TPE wheels 125 mm Ø, hubs with bush bearings.

### Three-arm wheel spider

With 2 three-armed wheel spiders, advantageous for frequent use on stairs and acceptable ground conditions on flat surface.

### Five-arm wheel spider

With 2 pneumatic tyres and 2 five-armed wheel spiders, advantageous for frequent use on bad ground conditions on flat surface and occasional use on stairs.

	Order no.	Capacity kg	Height mm	Lifting blade depth mm	Lifting blade width mm	Total width mm	TPE tyres mm	Pneumatic tyres mm	Net weight kg			
Stairway trucks	AK1325	200	1300	250	320	590	160 x 40	-	14			
	AK1326	200	1300	300	480	590	160 x 40	-	15			
	AK1327	200	1300	250	320	590	-	260 x 85	15			
	AK1328	200	1300	300	480	590	-	260 x 85	16			
Wheel spider lock	1770		for AK1325 and AK1326									
Handle	1762		with safety loop for tube-Ø 27 mm									

# COMPACT HAND TRUCKS | PARCEL CARTS









# 1735







Fast set-up

	Order no.	Capacity kg	Height mm	Lifting blade depth mm	Lifting blade width mm	Total width mm	Solid rubber tyres mm	Pneumatic tyres mm	Net weight kg	
Compact hand trucks	1730	50	1030	300	385	390	127 x 30	-	3,2	
	1732	125	1090	320	480	488	170 x 35	-	5,2	
	1735	250	1190	450	595	660	_	220 x 70	12,6	

### **Compact hand trucks**

First-class aluminium-steel tube-construction with aluminium blade and premium plastic parts.

Non-marking blue-grey polymer wheels, hubs with roller bearings.

Hand grip made of comfortable non-slip material.

Integral elasticated retaining straps and strip for safe transportation. Blade and wheels foldable with one move, retractable grip. Ready to use within a few seconds.

### 1735

Wheels with pneumatic tyres.

Dimensions folded: Height x Width x Depth (mm)

1730 = 595 x 390 x 50 1732 = 765 x 488 x 64 1735 = 855 x 660 x 135

Dimensions when fully unfolded:

Height x Width x Depth (mm)

1730 = 1030 x 390 x 450 1732 = 1090 x 488 x 490 1735 = 1190 x 660 x 650

### 10 years warranty

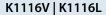
### **Parcel carts**

Handy tubular steel trucks with big collapsible lifting blade. Steel sheet front shovel mountable, therefore exchangeable. Sturdy welded construction, powder coated, blue RAL 5007. Curved top bar and transversal struts. For safe transport of circular items such as rolls, cans, buckets etc.

Optionally solid rubber, pneumatic tyres or punctereproof polyurethane tyres on synthetic rims, hubs with roller bearings.

Flat packed delivery.

Utility patent 20 2004 010 071.1



With tubular steel blade, depth 150 mm, width 400 mm, and collapsible lifting blade made of tubular steel, depth 500 mm, width 330 mm.

### K1326V | K1326L K1331V | K1331L

With tubular steel blade, depth 250 mm, width 320 mm, and collapsible lifting blade made of tubular steel, depth 500 mm, width 250 mm.

### K1331V | K1331L

With replaceable plastic skids.

### **Wear parts**

### Handle 1762

With safety loop for tube-Ø 27 mm. See page 186.

### Plastic skids 1753

1 set with clips. See page 186.







K1326V | K1326L





Wheel-fixing screwed wheel fixing, easy wheel change.



**Shovel fixation**When not in use the collapsible shovel can be fixed.

	Order no.	Capacity kg	Height mm	Lifting blade depth mm	Lifting blade width mm	Total width mm	Tyre size mm	Tyres	Net weight kg	
Parcel carts	K1116V	250	1150	150/500	400/330	620	260 x 56	solid rubber	17,5	
	K1116L	250	1150	150/500	400/330	620	260 x 85	pneumatic	14,5	
	K1116P	250	1150	150/500	400/330	620	260 x 85	polyurethane	15,2	
	K1326V	300	1300	250/500	320/250	580	260 x 56	solid rubber	19,5	
	K1326L	300	1300	250/500	320/250	580	260 x 85	pneumatic	16,5	
	K1326P	300	1300	250/500	320/250	580	260 x 85	polyurethane	17,2	
	K1331V	300	1300	250/500	320/250	580	260 x 56	solid rubber	19,5	
	K1331L	300	1300	250/500	320/250	580	260 x 85	pneumatic	16,5	
	K1331P	300	1300	250/500	320/250	580	260 x 85	polyurethane	17,2	















**PU-tyres** 

### **Chair trucks** B1335V | B1335L | B1335P

For transporting stacked chairs. Of tubular construction. A combination of stacking trolley B1325V | B1325L with chair carrying facility.

Sturdy welded construction, powder coated blue RAL 5007 only. Optionally solid rubber, pneumatic tyres or punctereproof polyurethane tyres on synthetic rims, hubs with roller bearings

Curved top bar and transversal struts. For safe transport of circular items such as rolls, cans, buckets etc.

The carrying arms are engaged to the trolley and can be continuously adjusted in height. The carrying arms are covered with protective hoses.

When not in use as a chair trolley the arms will fold back to the main frame so that the trolley can be used for other purposes (as picture).

Carrier arms:

Depth 500 mm Width 250 mm Capacity 70 kg

German patent 10 2004 034 195

### B1345V | B1345L | B1345P

As B1335V | B1335L | B1335P, but carrier spar can be screwed with clamp to truck.

After loosen the 2 screws the carrier spar can be continuously adjusted in height.

The carrying arms are covered with protective hoses.

Carrier arms:

Depth 500 mm Width 320 mm Capacity 70 kg

	Order no.	Capacity kg	Height mm	Lifting blade depth mm	Lifting blade width mm	Total width mm	Tyre size mm	Tyres	Net weight kg	
Chair	B1335V	300	1300	250	320	580	260 x 56	solid rubber	19	
trucks	B1335L	300	1300	250	320	580	260 x 85	pneumatic	16	
	B1335P	300	1300	250	320	580	260 x 85	polyurethane	16,7	
	B1345V	300	1300	250	320	580	260 x 56	solid rubber	19	
	B1345L	300	1300	250	320	580	260 x 85	pneumatic	16	
	B1345P	300	1300	250	320	580	260 x 85	polyurethane	16,7	





# Trucks for appliances 11040

Truck for transporting appliances, such as stoves, refrigerators, washing machines and dish washers, etc.
Sturdy welded tubular steel construction, powder coated in blue RAL 5007.
Wide rubber pads and non-slip cover on the blades.

Pneumatic tyres. Wheel hubs with roller bearings.

### 11042

As 11040, but with larger frame height and effective height Therefor it is possible to transport 2 machines on top of each other.

### **Accessories**

### Carrier spars 11045

2 handholds with clamps and wide cross strut, welded, powder coated blue RAL 5007.

# Clamping band 11047


For securing the transport goods.

Length 3,30 m, width 25 mm, with quick release fastener.













**Carrier spars 11045** or transport on stairs with 11030 | 11040 | 11042

Clamping band



	Order no.	Capacity kg	Height mm	Lifting blade depth mm	Lifting blade width mm	Total width mm	Pneumatic tyres mm	Net weight kg	
Trucks for appliances	11040	350	1150	150	450	650	260 x 85	15	
	11042	350	1425	150	450	650	260 x 85	18	
Carrier spars	11045	350	850	_	-	570	-	3,2	
Clamping band	11047	-	-	-	-	-	-	-	












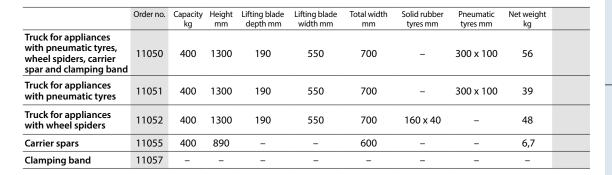






Carrier spars 11055 for transport 11050-11052 with adjusted on stairs with 11050-11052

handlebar



### **Trucks for appliances** 11050 complete

Trucks for appliance for the transport of heavy loads, such as boilers on the same level and especially on stairs.

Very sturdy welded tubular steel construction, powder coated in blue RAL 5007.

Wide rubber pads and non-slip cover on the blades. Complete equipment with:

- Large pneumatic tyres 300 x 100 mm.
- Wheel spiders with 3 TPE tyres each 160 x 40 mm.
- Wheel spiders with 3 bluegrey solid rubber tyres 160 x 40 mm, hubs with roller bearings.
- Pneumatic tyres and wheel spiders can be used alternately on one axle.
- Solid rubber support wheels 160 x 40 mm "trackless". This makes the truck easy to move when lowered.
- Wheel locks on the support wheels, enabling these to be used as brakes when negotiating stairs.
- The handlebar is height adjustable and can be turned through 180°, enabling it to be properly adjusted for any transport situation.
- Carrier spar.
- Tension belt to secure the load.

### 11051 with pneumatic tyres

As 11050, but with pneumatic tyres, wheel hubs with roller bearings. No wheel spiders, no carrier spars, no clamping

If needed order separately.

### 11052 with wheel spiders

As 11050, but with wheel spiders. No pneumatic tyres. no carrier spars, no clamping

If needed order separately.

### Accessories

### Carrier spar 11055

2 handholds with clamps and wide cross strut, welded, powder coated blue RAL 5007.

### Clamping band 11057

For securing the transport goods. Length 5 m, width 25 mm, with ratchet closure.

Accessories on page 186

# **DRUM TRANSPORT**









# 200 ltr. 60 ltr.





### Capacity kg Order no. Wheel-Ø Total height Net weight Drum dollies 1360 250 80 x 35 154 12 1361 250 80 x 35 179 15 13600 250 80 x 35 914 16 13610 250 80 x 35 894 17 13650 250 80 x 35 159 6

### **Drum dollies**

Welded steel construction, powder coated, blue RAL 5007. 4 castor rollers, 2 with wheel lock. Wheels made of polyamide. Hubs with glide bearing. Wheel size 80 x 35 mm.

### 1360

Drum dolly for upright transport of 60 and 200 litres steel drums.

Welded flat steel construction. Cross struts bent down at right angles Ø 420 mm for 60 litres steel drums. Interior of outer race Ø 610 mm for 200 litres steel drums.

### 1361

Drum dolly for upright transport of 200 litres steel drums. With closed sheet steel save-pan, oil-proof welded. Interior-Ø 630 mm, rim 80 mm high.

### 13600

As 1360, but with handle screw-on type, with 2 eyelets and 1 clamping band.

### 13610

As 1361, handle screw-on type, with 2 eyelets and 1 clamping band.

### 13650

Drum dolly for upright transport or storage of 200 litre steel drums.

Welded cross made of square pipe, with anti-slip corners, powder coated blue RAL 5007.



### Drum trolleys 1065 | 1066

Drum trolleys, welded tubular steel, powder coated, RAL blue 5007, durable surface protection.

Wheels either with solid rubber tyres 250 x 60 mm or pneumatic tyres 260 x 85 mm, hubs with roller bearings.

Suitable for all rimmed 200 litre drums. Height: 1600 mm Width: 680 mm

### 1071 | 1072

As for 1066, but with an additional supporting castor wheel made of TPE 200 x 40 mm.

### 2078 | 2079

As for 1066, but with 2 additional supporting castor wheels made of solid rubber blue-grey, 160 x 40 mm.

With this version, filled barrels can easily be loaded and unloaded from pallets.

### 2080 | 2081

Drum trolley for 120-220-litre plastic drums, welded tubular steel, blue RAL 5007, surface durably protected.

Wheels with solid rubber tyres 250 x 60 mm or pneumatic tyres 260 x 85 mm, hubs with roller bearings.

Tension belt to secure the drums. Height: 1300 mm Width: 640 mm

















Trolley with drum in filling position.



	Order no.	Capacity kg	Tyres	Net weight kg	
Drum trolleys	1065	300	Solid rubber	16	
	1066	300	Pneumatic	14	
	1071	300	Solid rubber	22	
	1072	300	Pneumatic	20	
	2078	300	Solid rubber	23	
	2079	300	Pneumatic	21	
	2080	250	Solid rubber	20	
	2081	250	Pneumatic	18	


















Lever handle 2020

### Delivery without lever handle possible (application of multiple drum cradles). Please indicate when ordering: e.g. "2015-2020"



	Order no.	Capacity kg	Outside dimensions L x W x H mm	Net weight kg	
Mobile drum cradles with lever handle	2015	250	900 x 615 x 600	21	
	2016	250	900 x 615 x 600	24	
Oil drain pan	2019	-	-	3,4	
Lever handle (separate)	2020	-	-	4,2	

### Mobile drum cradles

For transporting, storing and draining of 200-litre drums. Tubular steel construction, bolted, powder coated blue RAL 5007. Tension belt to secure the drums. Flat packed for easy self assembly.

### 2015

mobile drum cradle with lever handle, mobile. With rollers for turning the drums. Applying the drums without lever handle, as shown in application below.

2 polyamide swivel castors 125 x 38 mm and 2 polyamide wheels 150 x 40 mm. Swivel castors with wheel locks.

### 2016

As 2015, but with 2 steel rolls 50 mm Ø and 500 mm long.

For easy turning of drums. Particularly suitable for thin walled drums.

### TROLLEYS | WASTE COLLECTORS









### Drum trolley 2702 | 2703

Welded steel construction, oil pan 100 mm high, oil-tight, powder coated blue RAL 5007. Grid flush inserted, mesh size 31 x 31 mm, hot-dip galvanised. 2 swivel and 2 fixed-wheel castors 125 x 38 mm, made of polyamide, hubs with roller bearings.

Swivel castors with wheel locks, according to the European Standard EN 1757-3 (safety of platform trolleys).

For transporting one or two 200-litres drums. Prevents damage in the event of oil leakage. Drain pan 45/54 litres.



Top steel tray 100 mm high, oil-tight. Base with conical drain and drain tap 1/2".

Grid with mesh width of 31 x 31 mm, loosely inserted, flush at the tophot-dip galvanised. Lower steel plate tray 25 mm high, oil-tight.

2 swivel and 2 fixed-wheel castors, TPE tyres, hubs with groove ball bearing. Swivel castors with locks.

Shelf heights: 181/901 mm Capacity upper shelf: 100 kg

### Waste collectors 1385 | 1386

Waste collectors in tubular steel design, powder coated, RAL 7035 grey. PVC lid and clamping ring, aperture Ø 340 mm.

Suitable for 120 litre rubbish bags.

1385 = 4 support legs 1386 = 2 support legs and 2 wheels with solid rubber tyres 150 mm Ø

Flat packed for easy self assembly.

### Waste collector 1397

Waste collector with clamp for tube-Ø 27 mm. Powder coated blue RAL 5007. PVC lid and clamping ring, aperture Ø 340 mm. Suitable for 120 litre rubbish bags.

\*Can not be fitted with FIXSTOP.











	Order no.	Capacity kg	Wheel-Ø mm	Platform size L x W mm	Outside dimensions L x W x H mm	Net weight kg	
Drum trolley	2702*	400	125	1000 x 600	1130 x 611 x 990	37	
	2703*	600	125	1250 x 650	1380 x 661 x 990	55	
Table top cart	2722	300	125	1000 x 600	1136 x 611 x 1030	52	

	Order no.	Height mm	Width mm	Depth mm	Net weight kg	
Waste collectors	1385	960	500	500	5	
	1386	960	500	500	9	
	1397	333	574	376	4	

# **STEEL BOTTLE TROLLEYS**





### Steel bottle trolleys

Welded and powder coated blue RAL 5007, tubular steel design. Bottle support with safety chain. Wheels optionally with solid rubber or pneumatic tyres, hubs with roller bearings.

### 51005

For 2 bottles, each 10 litres contents, Ø 140 mm. Wheels with solid rubber tyres only.

### 51006 | 51007

For 2 bottles, each 20 litres contents, Ø 204 mm.

### 51011 | 51012

For 2 bottles, each 40-50 litres contents, Ø 204-229 mm. Receptacle for welding wire.

### 51021 | 51022

As 51011 | 51012, but with 1 additional supporting castor wheel, TPE tyre 200 x 40 mm.

### **Tool box** 51060

Powder coated RAL 7035 grey Size L x W x H: 450 x 200 x 150 mm Lockable with padlock (not included in delivery).

### Suitable for:

51006 | 51007 51011 | 51012







51011 | 51012









	Order no.	Capacity kg	Height mm	Total width mm	No. of bottles x size in litres or kg	Solid rubber tyres mm	Pneumatic tyres mm	Net weight kg	
Steel bottle trolleys	51005	50	1000	505	2 x 10	200 x 50	-	7,5	
	51006	100	1100	760	2 x 20	250 x 60	-	19,5	
	51007	100	1100	760	2 x 20	-	260 x 85	17	
	51011	150	1300	830	2 x 40 – 50	400 x 80	-	28	
	51012	150	1300	830	2 x 40 – 50	-	400 x 100	18	
	51021	150	1300	830	2 x 40 – 50	400 x 80	-	35	
	51022	150	1300	830	2 x 40 – 50	-	400 x 100	25	
Tool box	51060	-	-	-	-	-	-	5	













### Steel bottle trolleys

Welded and powder coated blue RAL 5007, tubular steel design.

Bottle support with chain.

Wheels optionally with solid rubber or pneumatic tyres, hubs with roller bearings.

### 51091 | 51092

For 1 steel bottle 10 litres content, Ø 140 mm.

### 51101 | 51102

For 1 steel bottle 20, 40 or 50 litres contents, Ø 204-229 mm.

### 51111 | 51112

For 1 propane gas bottle 11 kg contents, Ø 300 mm.

### 51121/51122

For 1 propane gas bottle 33 kg contents, Ø 318 mm.

	Order no.	Capacity kg	Height mm	Total width mm	No. of bottles x size in litres or kg	Solid rubber tyres mm	Pneumatic tyres mm	Net weight kg	
Steel bottle	51091	100	1240	420	1 x 10	250 x 60	-	11	
trolleys	51092	100	1240	430	1 x 10	-	260 x 85	9	
	51101	100	1240	500	1 x 20 – 50	250 x 60	-	11	
	51102	100	1240	510	1 x 20 – 50	_	260 x 85	8,5	
	51111	100	1240	530	1 x 11	250 x 60	-	14	
	51112	100	1240	540	1 x 11	_	260 x 85	11,5	
	51121	100	1240	550	1 x 33	250 x 60	_	14,5	
	51122	100	1240	560	1 x 33	-	260 x 85	12	

### STEEL BOTTLE TRANSPORT





# Steel bottle stairway truck 51325

For transport on stairs.

For 1 steel bottle of 20, 40 and 50 litres contents or 1 propane gas bottle 11 and 33 kg.
Stairway truck TK 1325 is the basis product, additionally equipped with 4 perforated wide cross struts to screw bottle support with safety chain.

With 2 three-armed wheel spiders, each equipped with 3 TPE tyres 160 mm Ø.

Tubular steel, powder coated, blue RAL 5007.

# Steel bottle dolly 51160

Steel bottle dolly for 1 propane gas bottle 11 kg contents, Ø 300 mm. Welded steel construction, powder coated blue RAL 5007. Interior-Ø 310 mm. 4 castor wheels, 2 with wheel locks. TPE tyres 75 x 25 mm, hubs with ball bearings.

### 51161

as 51160, but additionally with a clamp for winding up hose and a holder for shrink wrapping pistols.

### 51162

as 51161, but additionally with a holder for commercially available preheating and flame burners.







51160





Example of use 51161



51162



Example of use 51162

	Order no.	Capacity kg	Height mm	Total width mm	No. of bottles x size in litres or kg	TPE tyres mm	Net weight kg	
Steel bottle stairway truck	51325	200	1300	590	1 x 20 – 50	160 x 40	22	
Steel bottle dollies	51160	80	970	410	1 x 11	75 x 25	7	
	51161	80	970	410	1 x 11	75 x 25	9,7	
	51162	80	970	410	1 x 11	75 x 25	10	









51114 | 51123 | 51132





Capacity kg Height mm Total width No. of bottles Order no. Bottles-Ø Net weight Steel bottle stand 51150 100 1000 550 204-229 15 45 210 51114 Wall mounting 1 140 0,8 51123 45 300 1 230 1,0 51132 45 390 1 320 1,6 420 2 51214 45 140 1,6 51223 45 600 2 230 2,1 51232 45 780 2 320 2,3 3 51314 45 630 140 1,9 51323 45 900 3 230 4,1 51332 45 1170 3 320 4,4 \_

### Steel bottle stand 51150

Stand for 2 bottles, each 40-50 litres contents, Ø 204-229 mm. Steel section/ steel sheet design, powder coated. Secured with chain. Pre-drilled for connecting or for wall fixing.

### Wall mounting 51114 - 51332

Wall mounting for 1-3 steel bottles, bottle-Ø 140, 230 and 320 mm. Steel sheet construction, pre-drilled U-shaped rail for wall fixing, 1-3 bottle clamps, secured with chain, hot-dip galvanized.


# **TYRE TRANSPORT EQUIPMENT**
















Hardware skip

### "TYRE TROLLEY" 4546

Smart dolly for easy transport and effective storage of normal-sized wheels and tyres. Designed for 8 tyres or 4 complete wheel sets. Practical hardware skip for storing small parts. Allows for easy and secure stacking. Compatible with the fetra tyre trucks 2032 and 2033. Platform made of fibreglassreinforced polypropylene, 4 swivel castors with TPE tyres, one with lockable brake. Scaled pricing for 1/2/6 units.

### "TYRE TROLLEY" 4547

Transport dolly for large wheels and tyres as they are used e.g. for SUVs. Castors with larger wheels facilitate transport on uneven surfaces.

Designed for 8 tyres or 4 complete wheel sets.

Practical hardware skip for storing small parts. Allows for easy and secure stacking.

Compatible with the fetra tyre trucks 2032 and 2033. Platform made of fibreglass-reinforced polypropylene, 4 swivel castors with solid rubber tyres, one with lockable brake.

Scaled pricing for 1/2/4 units.

	Order no.	Capacity kg	Wheel-Ø mm	Diameter mm	Height mm	Net weight kg		
"TYRE TROLLEY"	4546	120	75	630	110	3,7		
	4547	180	100	700	140	6,3		





### Tyre trucks 2032 | 2033

Welded tubular steel, powder coated blue RAL 5007, surface durably protected.

Wheels optionally with solid rubber or pneumatic tyres. Hubs with roller bearings.

By activating the hand grips, the truck spreads its carrier spars (made of tubular steel) so that the stack of tyres can be taken up and down directly. Suitable for tyres-Ø 450 to 750 mm. Up to 8 wheels and tyres possible.

Compatible with "TYRE TROLLEY" 4546 and 4547.



as 2032 | 2033, but with pickup rolls. Smoother picking up and putting down of wheel or tyre stacks. The carrier spars roll along the stack. Therefore significant reduced exertion of force for the user. Retrofittable for all fetra tyre trucks.

### 2034 | 2035

as 2032 | 2033, but for larger wheels and tyres like e.g. of SUVs. Suitable for tyres from 450 up to 860 mm Ø.

### 2034A | 2035A

as 2034 | 2035, but with pickup rolls. Smoother picking up and putting down of wheel or tyre stacks. The carrier spars roll along the stack. Therefore significant reduced exertion of force for the user. Retrofittable for all fetra tyre trucks.





2033 | 2033A





Pick-up roll

	Order no.	Capacity kg	Height mm	Lifting blade length mm	Lifting blade width mm	Total width mm	Solid rubber tyres mm	Pneumatic tyres mm	Net weight kg	
Tyre trucks	2032	200	1510	575	500 – 885	730	250 x 60	_	27,5	
	2033	200	1510	575	500 – 885	730	-	260 x 85	24,5	
	2032A	200	1510	575	500 – 885	730	250 x 60	_	28	
	2033A	200	1510	575	500 – 885	730	-	260 x 85	25	
	2034	200	1510	660	500 – 945	730	250 x 60	_	28,5	
	2035	200	1510	660	500 – 945	730	_	260 x 85	25,5	
	2034A	200	1510	660	500 – 945	730	250 x 60	_	29	
	2035A	200	1510	660	500 – 945	730	-	260 x 85	26	
Pick-up rolls	E2034A			Ado	l-on kit for ex	sting tyre tru	cks		0,5	









4596





4562



Roller conveyor



**Extended platform** 



Steps tilted

	Order no.	Capacity kg	Wheel-Ø mm	Platform size L x W mm	Outside dimensions L x W x H mm	Net weight kg	
Tyre trolleys	4586	250	160	1420 x 600	1540 x 670 x 1725	40	
	4596	400	200	1420 x 610	1600 x 620 x 1800	62	
	4588	500	200	1860 x 618	1991 x 671 x 1671	62	
Tyre trolleys	4562	250	125	1000 x 588	1343 x 625 x 1749	63	

### Tyre trolleys

Tubular steel and steel section construction, powder coated blue RAL 5007.

### 4586

Tyre carrier variable adjustable in intervals of 150 mm with clamps on the face ends.

For tyre diameter 250 - 750 mm.

4 swivel castors, TPE tyres, hubs with groove ball bearing. Swivel castors with wheel lock.

### 4596

Shelves with welded wire lattice 140 x 40 mm.

Carriers variably insertable within a distance of 120 mm. Due to the joint-like attachment, the carriers adapt automatically to the tyre size.

For tyre diameter 380 - 750 mm.

2 swivel and 2 fixed-wheel castors, TPE tyres, hubs with groove ball bearing. Swivel castors with wheel locks.

### 4588

As 4586, but reinforced version for heavy duty, e.g. for motorsports as tyre trolley in pit lane.

For tyre diameter 400 - 780 mm.

4 swivel castors with blue-grey elastic tyres, hubs with ball bearing. 2 wheels with locks.

### 4562

For comfortable order picking of wheels and tyres. Tyre carrier with robust roller conveyors with fall through protection for easy moving of loaded wheels and tyres with  $550 - 850 \text{ mm } \emptyset$ .

Upper shelf screwable in height of 1.253 or 1.153 mm, capacity 80 kg.


At face ends 4 wooden steps lifting automatically when released and locking the trolley via rubber feet when under load. Safety stand on upper step by extended platform.

Safety handle to hold onto or lean against. The steps can be completly tilted assisted by a gas spring.

4 swivel castors, TPE tyres, hubs with groove ball bearing. Swivel castors with wheel lock.

Accessories on page 184-185

# LIFTING EQUIPMENT















**Handle** rubber coated.



### Tandem rollers

Two adjustable rollers housed in each fork. Advantageous for uneven surfaces and when going over edges and bumps. Locating wheels at fork tips.

	Oder no.	Capacity kg	Lifting range mm	Fork length mm	Steered wheels	Fork rollers	Net weight kg	
Pallet trucks	2114	2000	85 – 200	1150	Polyurethane	Polyurethane single	60	
	2115	2500	85 – 200	1150	Nylon	Nylon Tandem	73	
	2116	2500	85 – 200	1150	Solid rubber	Nylon Tandem	75	
	2117	2500	85 – 200	1150	Polyurethane	Polyurethane Tandem	76	
	2119	2500	85 – 200	1150	Solid rubber	Polyurethane Tandem	75	

### Pallet trucks

Frames and forks of steel construction, finished powder coated distinct yellow. Hand hydraulic pump with maintenance-free bearing. Strong steel handle with counter bearing for pushing operation. Powder coated black; operating lever for:

lifting, moving, lowering.
Steering lock 2 x 100°
Fork length 1150 mm
Fork width 160 mm
Loading width 540 mm
Lifting range 85-200 mm
Overall length 1540 mm
Steering wheels 200 x 50 mm
Fork rollers 80 x 70 mm
Locating wheels at fork tips.

### 2114

Handle powder coated. Loading width: 540 mm Fork rollers  $\emptyset$  x W = 80 x 93 mm

### Wheels 2114

Steering wheels polyurethane, fork rollers polyurethane single. Low rolling resistance, nonmarking.

### Wheels 2115

Steering nylon, fork rollers tandem nylon. Very little rolling resistance. High chemical resistance, non-marking. Good on even, smooth surfaces. Hard road noise.

### Wheels 2116

Steering elastic-solid rubber wheels, nylon tandem rollers. Low rolling resistance. Easy movement. Good on level and uneven surfaces or when negotiating edges and bumps. Low road noise.

### Wheels 2117

Steering wheels polyurethane. Fork rollers tandem polyurethane. Low rolling resistance. Easy movement. Good on sensitive surfaces. Non-marking. Low road noise.

### Wheels 2119

Steering wheels with elastic solid rubber tyres. Fork rollers tandem polyurethane. Low rolling resistance. Easy movement. Comfortable to operate. Good on sensitive and uneven surfaces. Advantageous when frequently going over edges and bumps. Low road noise.

### Warranty

for pallet trucks 2 years.

# (

### Pallet trucks

Frames and forks of steel construction, finished powder coated distinct yellow. Hand hydraulic pump with maintenance-free bearing. Strong steel handle with counter bearing for pushing operation. Powder coated black; operating lever for: lifting, moving, lowering.

### 2118

### Short type

Fork length 800 mm Total length 1190 mm extremely space saving and suitable for HGVs.

### 2120

### Low type

Lowered height 55 mm Lifting range 55-175 mm, suitable for underclearances from 57 mm. Steered wheels:  $\emptyset \times W = 180 \times 50$  mm Fork rollers:  $\emptyset \times W = 51 \times 70$  mm

### 2116-15 | 2116-18 | 2116-20

### Extra long model.

Fork lengths 1500, 1800 or 2000 mm. Steering wheels 200 x 50 mm solid rubber tyres. Fork rollers 80 x 70 mm nylon tandem. Reduced lifting capacity.

### 2122 with scale

Pallet truck with scale, weighing range of 1- 2000 kg, with a weighing accuracy of  $\pm$  2 kg. Graduation: 1 kg. LCD-display with 18 mm high figures, touch-panel with on-/ off- and tare weight button. Power supply by 4 x 1,5-V-AA-batteries, protection class IP 65. Steering wheels Ø x W =  $180 \times 50$  mm Fork rollers Ø x W =  $70 \times 70$  mm Loading width 550 mm









2116-15 | 2116-18 | 2116-20



Pallet truck with scale

	Order no.	Capacity kg	Lifting range mm	Fork length mm	Total length mm	Steered wheels	Fork rollers	Net weight kg	
Pallet trucks	2118	2500	85 – 200	800	1190	Solid rubbers	Nylon Single	66	
	2120	2000	55 – 175	1150	1540	Solid rubbers	Nylon Tandem	72	
	2116-15	1500	85 – 200	1500	1890	Solid rubbers	Nylon Tandem	97	
	2116-18	1200	85 – 200	1800	2190	Solid rubbers	Nylon Tandem	100	
	2116-20	1000	85 – 200	2000	2390	Solid rubbers	Nylon Tandem	112	
	2122	2000	85 – 205	1150	1550	Polyurethane P	Polyurethane Tandem	117	

# Warranty for pallet trucks 2 years.



6815



6820



6821



Attachable platform for skid lifter 6820 and 6821.

	Order no.	Capacity kg	Lifting range mm	Fork length mm	Steered wheels	Fork rollers	Net weight kg	
High lift pallet truck	6815	1000	85 – 800	1165	Polyurethane	Polyurethane	110	
Skid lifter	6820	500	85 – 830	1115	Polyurethane	Nylon	107	
	6821	1000	85 – 830	1115	Polyurethane	Nylon	135	
Attachable platform	6828	-	-	-	-	-	15	

# High lift pallet truck 6815

Frame and forks made in non-buckling shell-type construction, powder coated, signal yellow. Hydraulic hand pump, service-free bearing. Sturdy tubular steel drawbar with counter bearing for shove operation, powder coated, black, rubber covered handle. Operating lever for the following functions:

Steering lock: 2 x 100°
Carrying capacity: 1000 kg
Fork length: 1165 mm
Fork width: 160 mm
Carrying width: 540 mm
Lifting range: 85-800 mm
Total length: 1540 mm
Steered wheels: Ø x W = 180 x 50 mm

Lifting - moving - lowering

Fork rollers:  $\emptyset \times W = 80 \times 50 \text{ mm}$ Climbing rolls at fork tips.

High lift pallet truck is no longer movable from pumping height of 290 mm.

### Skid lifter 6820

Excellent stability under load and travelling even with lifted load. Frame and forks made in sectional steel construction, powder coated anthracite RAL 7016. Sturdy tubular push handle. Hydraulic pump with chromium-plated piston and overload valve. Operated via pedal control. Lowering valve to be operated via hand lever. 2 castor wheels with polyurethane tyres 150 x 40 mm and 2 fork rollers nylon 70 x 70 mm, castor wheels with lock.

Carrying capacity: 500 and 1000 kg Fork length: 1115 mm Fork width: 153 mm Carrying width: 526 mm Lifting range: 85 - 830 mm Total length: 1550/1640 mm Total width: 526/687 mm

### Skid lifter 6821

Construction as above, but additionally with equipped with a steering shaft.

### Attachable platform

Made of edged steel plate powder coated anthracite RAL 7016, suitable for 6820 and 6821.

Measures (L x W): 1115 x 538 mm

### Warranty

for high lift pallet truck and skid lifter 2 years.

172 STACKERS CE

### **Stackers**

For the occasional use as lifting and transport appliance. Sturdy sectional steel construction with tubular push handles, powder coated anthracite grey RAL 7016.

# Hand winch stacker 6851 | 6852

Lifting by means of safety hand winch. Forks adjustable.
2 castor wheels, wheels with polyurethane tyres 150 x 40 mm and 2 fork rollers nylon
80 x 47 mm. Castor wheels with lock.

Load center distance: 400/500 mm Fork width 6851: 75 mm Fork width 6852: 80 mm Stroke per crank turning: 40/22 mm

# Hydraulic hand stackers 6855 | 6856

Hydraulic pump with chromium-plated piston and overload valve. Operated via drawing shaft.
Lowering valve precisely adjustable via hand lever.
2 castor wheels, wheels with polyurethane tyres 150 x 40 mm and 2 fork rollers polyurethane
80 x 70 mm. Castor wheels with lock.

Load center distance: 585 mm Fork width: 160 mm Stroke per shaft operation: 20/12.5 mm



6851 | 6852



6855 | 6856

	Order no.	Capacity kg	Lifting range mm	Total height mm	Fork length mm	Carrying width mm	Total length mm	Total width mm	Net weight kg	
Hand winch stacker	6851	250	90 – 1560	2030	800	170 – 690	1350	725	140	
Stacker	6852	500	90 – 1560	2030	1000	170 – 690	1550	725	146	
Hydraulic hand stacker	6855	500	88 – 1500	2010	1150	540	1600	794	210	
Stacker	6856	1000	88 – 1500	2010	1150	540	1600	794	220	











Roller conveyor with attachable





Roller conveyor with live ring.

	Order no.	Capacity kg	Lifting range mm	Platform L x W mm	Outside dimensions L x W mm	Wheel-Ø mm	Net weight kg	
Lifting table carts	6831	150	265 – 755	700 x 450	930 x 450	100	41	
	6832	250	330 – 910	830 x 500	1020 x 500	125	78	
	6833	500	435 – 1000	1010 x 520	1275 x 520	150	118	
	6834	750	442 – 1000	1010 x 520	1275 x 520	150	120	
	6835	1000	445 – 950	1010 x 520	1275 x 520	150	137	
	6836	300	435 – 1585	1010 x 520	1275 x 520	150	150	
	6837	500	440 – 1575	1010 x 520	1275 x 520	150	168	
	6838	1000	520 – 2000	1200 x 800	1430 x 800	200	242	
Roller conveyor with attachable frame	6890	500	_	_	_	-	31	
Roller conveyor with live ring	6891	500	_	_	_	-	51	

### Lifting table carts

Sectional steel/steel plate construction, powder coated anthracite grey RAL 7016. Sturdy tubular push handle. Hydraulic pump with chromiumplated piston. Operation via pedal control. Lowering valve precisely

adjustable via hand lever.

Platform 50 mm high.

2 castor and 2 fixed wheels, wheels with polyurethane tyres, castor wheels with lock.

### 6831

Tiltable tubular push handle.

### 6832

Tubular push handle fixed with screws.

### 6833 | 6834 | 6835

Tubular push handle fixed with screws.

### 6836 | 6837 | 6838

Double shears for enlarged lifting range.
Tubular push handle fixed with screws.

### **Accessories**

For platform size 1010 x 520 mm: (6833/6834/6835/6836/6837)

### Roller conveyor 6890

Sectional steel frame with holding angles and 2 upward tilting stops, powder coated anthracite RAL 7016. 9 steel rolls (Ø 57 mm and length 430 mm) with roller bearings.

Distance between axles 112,5 mm, height 64 mm, carrying capacity 500 kg – rigid –

### Roller conveyor 6891

Can be fixed to platform with clamped joint, swivelling by 360°, arrestable.
6 steel rolls (Ø 57 mm and length 430 mm) with roller bearings.
Distance between axles:
110 mm
Height: 92 mm
Carrying capacity 500 kg
– swivelling –

### Warranty

for lifting table carts 2 years.

# (

# Machine lifter 6931/6932

Hydraulic, for lifting of machines and other heavy loads. Easy lifting with lifting claw and end plate by means of installed hydraulic hand pump. Precise lowering via lowering valve, overload valve. Pump lever detachable. Swivelling of housing by 360°, variable range of application. Sturdy compact steel construction, coating blue RAL 5007.

### Transport roller 6943 | 6944 | 6945

For the easy and safe transport of heavy goods such as containers, boxes, machines etc.

Sturdy welded steel construction with handles made of round or tubular steel, powder coated blue RAL 5007.

Carrying platforms with anti-slip rubber cover.

Big nylon rolls with roller bearings.

High carrying capacity combined with low net weight.











	Order no.	Carrying capacity to	Lifting range at lifting claw mm	Lifting range at end plate mm	Net weight kg	
Machine lifters	6931	5	25 – 230	368 – 573	25	
	6932	10	30 – 260	420 – 650	35	

	Order no.	Carrying capacity kg	Carrying platform L x W mm	Outside dimensions L x W x H mm	Axles	Rolls	Size of rolls Ø x W mm	Net weight kg	
Transport rollers	6943	2500	210 x 100	275 x 120 x 100	2	2	85 x 90	4	
	6944	3000	330 x 220	400 x 228 x 100	2	4	85 x 85	9,5	
	6945	6000	260 x 200	415 x 210 x 100	3	6	85 x 85	12	

# **Warranty** for machine lifters and transport rollers 2 years.







# Moving gear, adjustable 6951 | 6952

for the easy and safe transport of machines and other heavy goods. Sturdy welded steel

construction with handles made of round steel, powder coated blue RAL 5007. Carrying platforms with anti-slip rubber cover. Big nylon rolls with roller bearings.

### 6953

As 6951/6952, but with a traction eye at the shaft.

### Adjustable range:

6951 = 500-1190 mm

6952 = 700-1190 mm

6953 = 850-1190 mm

Scope of delivery: 2 transport rollers and 2 connecting rods made of round steel.

	Order no.	Capacity to	Carrying platform L x W mm	Outside dimensions L x W x H mm	Axles	Rolls	Size of rolls Ø x W mm	Net weight kg	
Moving gears,	6951	6	250 x 200	320 x 268 x 110	4	8	85 x 90	30	
adjustable	6952	12	350 x 200	420 x 268 x 110	4	12	85 x 90	38	
	6953	24	425 x 220	495 x 288 x 110	4	16	83 x 85	88	

**Warranty** for moving gears 2 years.



### Moving gear, steerable 6956 | 6957 | 6958

for the easy and safe transport of machines and other heavy goods.

Sturdy welded steel construction, powder coated blue RAL 5007.

Carrying platforms swivelling and with anti-slip rubber cover. With drawing shaft.

Big nylon rolls with roller bearings.

### 6956

Shaft with handles.

### 6957

With a traction eye at the shaft.

### 6958

as 6957, but with big steel wheels with ball bearings.

### Scope of delivery:

1 transport roller with swivelling platform and drawing shaft.







6957





Example of use

	Order no.	Capacity to	Carrying platform L x W mm	Outside dimensions L x W x H mm	Axles	Rolls	Size of rolls Ø x W mm	Net weight kg	
Moving gears,	6956	3	185 x 150	300 x 200 x 104	2	4	85 x 90	15	
steerable	6957	6	400 x 220	640 x 534 x 115	2	8	85 x 90	50	
	6958	12	400 x 220	640 x 566 x 115	2	8	83 x 85	66	









### **Dollies for furniture** 2350 | 2352

With platform made of beech plywood, with non-slip coating. 4 swivel castors with polyamide wheels 100 mm Ø.

VE = packing unit = 2 pieces

### 2351 | 2353

As 2350 | 2352, but with 4 swivel castors, wheels with solid rubber tyres 100 mm Ø.

VE = packing unit = 2 pieces

### 2358

Dollies for furniture with platform made of plywood, with non-slip coating. 4 swivel castors, wheels with solid rubber tyres 125 mm Ø, blue-grey "trackless".

### 2359

Dollies for furniture with platform made of plywood, non-slip. 4 swivel castors with polyamide wheels 125 mm Ø.

### **Furniture lifting rollers** 6980

Manual crank for one man transport of cupboards, lockers etc.

Steel tubular construction, powder coated blue RAL 5007. Winch with manual crank arm. Crank protected by a C-profile. Adjustable supports with protective covering. Loading surface with anti-slip covering, lowered 10 mm high. Two steering wheels with non-marking polyurethane tyres and non-tracking elasticated solid rubber tyres, hub with roller bearings. One fixed 5 m long strap. Delivered in pairs.









Example of use

	Order no.	Capacity kg	Length mm	Width mm	Height mm	Polyamide tyres mm	Solid rubber tyres mm	Net weight kg per piece	
Dollies for	2350	350	600	300	140	100 x 30	-	4,5	
furniture	2351	250	600	300	140	-	100 x 38	5	
	2352	500	600	350	140	100 x 30	-	5,5	
	2353	300	600	350	140	_	100 x 38	6	
	2358	500	800	600	175	_	125 x 38	10	
	2359	600	800	600	175	125 x 40	_	10	
		Order no Cana	rity ner St	roke Outsi	ide dimensions	Platform	Wheel size	Net weight	

	Order no.	Capacity per	Stroke	Outside dimensions L x W x H mm	Platform W x D mm	Wheel size Ø x W mm	Net weight per set ka	
Furniture lifting rollers	6980	600	300	600 x 390 x 800	300 x 110	160 x 50	45	

### LIFTING ROLLS | ANGLE ROLLS



# Lifting rolls 6971

For the transport of heavy cupboards etc., steel plate frame galvanic bright galvanize. Contact area with rubber cover, wheel with polyurethane tyres.

Outside dimensions L x W x H: 170 x 126 x 272 mm

Claw L x W: 170 x 44 mm

Claw height: lowered = 12 mm lifted max. = 50 mm

Scope of delivery: 2 lifting rolls and 1 lever rod

Handling:

Lift load with lever rod, place claw of the lifting roll underneath the load and finally lift load completely by shifting the control lever by means of the lever rod. Proceed exactly in the same way on the opposite side with the second lifting roll and the load can be moved.

6971

6977

**Example of use** 

### Angle rolls 6977

For moving furniture or other box-shaped objects. Low loading height, safe transport.

Welded steel plate housing, powder coated anthracite RAL 7016. Loading platform with non-slip covering. 3 TPE castors 50 x 18 mm, hubs with precision deep groove ball bearing

Width: 361 mm
Depth: 177 mm
Height: 87 mm
Loading height: 16 mm
Scope of delivery: 1 set = 4 pieces (in a robust box)







Example of use





		PA
9	1	

	Order no.	Capacity per pc. kg	Capacity per pair kg	Wheel size Ø x W mm	Net weight 4 pcs. kg	Net weight per pair kg	
Lifting rolls	6971	-	1000	138 x 28	_	10	
Angle rolls	6977	150	_	50 x 18	10	_	

### WHEELS | SWIVEL AND FIXED-WHEEL CASTORS







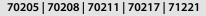








70417















70103 | 70107 | 70111 | 70116 | 71120 | 71121











70603 | 70611 | 70607 | 71621

71505 | 71515 | 71525

	Order no.	Wheel-ØxW mm	Wheel rim	Bearing	Length of hub mm	Ø of bore mm	Capacity kg	
Wheels with solid rubber	70205	200 x 50	steel sheet red	roller bearing	60 displaced	20	205	
tyres	70208	250 x 60	plastic red	roller bearing	75	20	250	
	70211	250 x 60	steel sheet red	roller bearing	60 displaced	20	250	
	70213	250 x 60	steel sheet red	roller bearing	75 displaced	25	295	
	70207	250 x 60	plastic red	roller bearing	75	25	250	
	70217	260 x 56	plastic red	roller bearing	75 displaced	25	300	
	71221	400 x 80	steel sheet red	roller bearing	75	25	350	
ESD-solid rubber	70417	260 x 56	plastic grey	roller bearing	75 displaced	25	300	

	Order no.	Wheel- Ø x W mm	Profile	Wheel rim	Bearing	Length of hub mm	Ø of bore mm	Capacity kg	
Wheels with pneumatic	70103	260 x 85	zig-zag 2 PR	plastic	roller bearing	75	20	200	
tyres	70111	260 x 85	zig-zag 2 PR	steel sheet	roller bearing	60 displaced	20	200	
	70102	260 x 85	zig-zag 2 PR	plastic	roller bearing	75	25	200	
	70107	260 x 85	zig-zag 2 PR	plastic red	roller bearing	75 displaced	25	200	
	70113	260 x 85	zig-zag 2 PR	steel sheet	roller bearing	75 displaced	25	200	
	70116	300 x 100	zig-zag 4 PR	steel sheet	roller bearing	75 displaced	25	220	
	71120	400 x 100	ribbed 2 PR	steel sheet	roller bearing	75	25	250	
	71121	400 x 100	zig-zag 4 PR	steel sheet	roller bearing	75	25	350	

	Order no.	Wheel- Ø x W mm	Profile	Wheel rim	Bearing	Length of hub mm	Ø of bore mm	Capacity kg
PU tyres	70603	260 x 85	PU zig-zag	plastic	roller bearing	75	20	150
(Polyurethane)	70611	260 x 85	PU zig-zag	steel sheet	roller bearing	60 displaced	20	150
	70612	260 x 85	PU zig-zag	steel sheet	roller bearing	75	20	150
	70602	260 x 85	PU zig-zag	plastic	roller bearing	75	25	150
	70607	260 x 85	PU zig-zag	plastic	roller bearing	75 displaced	25	150
	70613	260 x 85	PU zig-zag	steel sheet	roller bearing	75 displaced	25	150
	71620	400 x 100	PU ribbed	steel sheet	roller bearing	75	25	250
	71621	400 x 100	PU zig-zag	steel sheet	roller bearing	75	25	250

	Order no.	Size of wheel mm	Effective height mm	Plate size mm	Hole centres mm	Bolt hole mm Ø	Capacity kg	
Swivel castor	71505	220 x 70	250	135 x 110	105 x 75/80	11	150	
Swivel castor with lock	71515	220 x 70	250	135 x 110	105 x 75/80	11	150	
Fixed-wheel castor	71525	220 x 70	250	135 x 110	105 x 75/80	11	150	

# Wheels with solid rubber tyres 70205 - 71221

Wheels with black solid rubber tyres, wheel rims of steel sheet or plastic, hubs with roller bearings.

# ESD-solid rubber tyre 70417

Black solid rubber tyres on electrically conductive wheel rims of grey plastic, hubs with roller bearings.

# Wheels with pneumatic tyres 70102 - 71121

Wheels with black pneumatic tyres, wheel rims of steel sheet or plastic, hubs with roller bearings.

### PU tyres 70603 - 71621

Made of polyurethane material on plastic or steel sheet wheel rim. Punctureproof. Driving comfort similar to pneumatic wheels.

### Swivel and fixed-wheel castors 71505 - 71525

Casings made of steel sheet, wheels with black pneumatic tyres, wheel rims of steel sheet, hubs with roller bearings.

You can find help for assigning the right wheel for your cart at: www.fetra.de/en/ wheel-assignment or scan the QR code:



### SWIVEL AND FIXED-WHEEL CASTORS

### 10 years warranty

### Swivel castors 71602 | 71603 | 71604

Casings made of steel sheet, galvanized. Wheels with TPE tyres (thermoplastic elastomer). Plastic rims, hubs with ball bearing and thread protection. Very low starting, rolling and swivelling resistance. Wheels nonmarking (trackless).

### Swivel castors with wheel locks "Double stop" 71612 | 71613 | 71614

Casings made of steel sheet, galvanized. Wheels like swivel castors.

# Fixed-wheel castors 71622 | 71623 | 71624

Casings made of steel sheet, galvanized. Wheels like swivel castors.

# TPE-ESD- swivel castors 71452 | 71453 | 71454

Wheels electrically conductive (anti-static) with TPE ESD tyres (thermoplastic elastomer).

Hubs with precision deep groove ball bearing

### TPE-ESD-swivel castors with wheel locks "Double stop" 71462 | 71463 | 71464

Casings made of steel sheet, galvanized. Wheels like swivel castors.

# TPE-ESD-fixed-wheel castors 71472 | 71473 | 71474

Casings made of steel sheet, galvanized. Wheels like swivel castors.

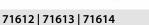
(ESD= Electrostatic Discharge)





71452 | 71453 | 71454







71462 | 71463 | 71464



71622 | 71623 | 71624



71472 | 71473 | 71474

	Order no.	Size of wheel mm	Effective height mm	Plate size mm	Hole centres mm	Bolt hole mm Ø	Capacity kg	
Swivel castors	71602	125 x 32	165	105 x 80	80/76 x 60	9	135	
TPE	71603	160 x 40	196	135 x 110	105 x 75/80	11	200	
	71604	200 x 40	237	135 x 110	105 x 75/80	11	250	
Swivel castors with locks	71612	125 x 32	165	105 x 80	80/76 x 60	9	135	
TPE	71613	160 x 40	196	135 x 110	105 x 75/80	11	200	
	71614	200 x 40	237	135 x 110	105 x 75/80	11	250	
Fixed-wheel castors	71622	125 x 32	165	105 x 80	80/76 x 60	9	135	
TPE	71623	160 x 40	196	135 x 110	105 x 75/80	11	200	
	71624	200 x 40	237	135 x 110	105 x 75/80	11	250	

	Order no.	Size of wheel mm	Effective height mm	Plate size mm	Hole centres mm	Bolt hole mm Ø	Capacity kg	
Swivel castors	71452	125 x 32	165	105 x 80	80/76 x 60	9	135	
TPE-ESD	71453	160 x 40	196	135 x 110	105 x 75/80	11	200	
	71454	200 x 40	237	135 x 110	105 x 75/80	11	250	
Swivel castors with locks TPE-ESD	71462	125 x 32	165	105 x 80	80/76 x 60	9	135	
IPE-ESD	71463	160 x 40	196	135 x 110	105 x 75/80	11	200	
	71464	200 x 40	237	135 x 110	105 x 75/80	11	250	
Fixed-wheel castors	71472	125 x 32	165	105 x 80	80/76 x 60	9	135	
TPE-ESD	71473	160 x 40	196	135 x 110	105 x 75/80	11	200	
	71474	200 x 40	237	135 x 110	105 x 75/80	11	250	







71252 | 71253 | 71254

### Swivel castors with wheel locks "Double stop" 71112 | 71113 | 71114

**Swivel castors** 

71102 | 71103 | 71104 Casings made of steel sheet, galvanized. Wheels with blue-grey solid rubber tyres, non-marking (trackless), plastic rims, hubs with roller bearings.

Casings made of steel sheet, galvanized. Wheels like swivel castors.

# Fixed-wheel castors 71122 | 71123 | 71124

Casings made of steel sheet, galvanized. Wheels like swivel castors.

### Swivel castors 71252 | 71253 | 71254

Casings made of steel sheet, galvanized. Wheels with elastic tyres, blue-grey, non-marking (trackless). Alu-rims, hubs with ball bearings. Smooth, silent running, long durability.

# Swivel castors with wheel locks "Double stop"

Casings made of steel sheet, galvanized. Wheels like swivel castors.

71262 | 71263 | 71264

# Fixed-wheel castors 71272 | 71273 | 71274

Casings made of steel sheet, galvanized. Wheels like swivel castors.





71262 | 71263 | 71264





	Order no.	Size of wheel mm	Effective height mm	Plate size mm	Hole centres mm	Bolt hole mm Ø	Capacity kg	
Swivel castors	71102	125 x 38	165	105 x 80	80/76 x 60	9	100	
Solid rubber blue-grey	71103	160 x 40	196	135 x 110	105 x 75/80	11	135	
	71104	200 x 50	237	135 x 110	105 x 75/80	11	205	
Swivel castors with locks Solid rubber blue-grey	71112	125 x 38	165	105 x 80	80/76 x 60	9	100	
	71113	160 x 40	196	135 x 110	105 x 75/80	11	135	
	71114	200 x 50	237	135 x 110	105 x 75/80	11	205	
Fixed-wheel castors	71122	125 x 38	165	105 x 80	80/76 x 60	9	100	
Solid rubber blue-grey	71123	160 x 40	196	135 x 110	105 x 75/80	11	135	
	71124	200 x 50	237	135 x 110	105 x 75/80	11	205	

	Order no.	Size of wheel mm	Effective height mm	Plate size mm	Hole centres mm	Bolt hole mm Ø	Capacity kg	
Swivel castors	71252	125 x 40	165	105 x 80	80/76 x 60	9	200	
Elastic solid rubber blue-grey	71253	160 x 50	196	135 x 110	105 x 75/80	11	300	
<i>,</i>	71254	200 x 50	237	135 x 110	105 x 75/80	11	350	
Swivel castors with locks	71262	125 x 40	165	105 x 80	80/76 x 60	9	200	
Elastic solid rubber blue-grey	71263	160 x 50	196	135 x 110	105 x 75/80	11	300	
<i>,</i>	71264	200 x 50	237	135 x 110	105 x 75/80	11	350	
Fixed-wheel castors	71272	125 x 40	165	105 x 80	80/76 x 60	9	200	
Elastic solid rubber blue-grey	71273	160 x 50	196	135 x 110	105 x 75/80	11	300	
	71274	200 x 50	237	135 x 110	105 x 75/80	11	350	

### SWIVEL AND FIXED-WHEEL CASTORS

### **Swivel castors** 71302 | 71303 | 71304

Casings made of steel sheet, galvanized. Wheels with polyurethane tyres, alu-rims, hubs with roller bearings. Smooth, silent running, resisting to many aggressive media, long durability.

### Swivel castors with wheel locks "Double stop" 71312 | 71313 | 71314

Casings made of steel sheet, galvanized. Wheels like swivel castors.

### **Fixed-wheel castors** 71322 | 71323 | 71324

Casings made of steel sheet, galvanized. Wheels like swivel castors

### **Swivel castors** 71502 | 71503 | 71504

Casings made of steel sheet, galvanized. Polyamide wheels, hubs with roller bearings. Largely resisting to humidity, salt, acids and caustic solutions. Heat-resistant from -40° to +90° C.

### Swivel castors with wheel locks "Double stop" 71512 | 71513 | 71514

Casings made of steel sheet, galvanized. Wheels like swivel

### **Fixed-wheel castors** 71522 | 71523 | 71524

Casings made of steel sheet, galvanized. Wheels like swivel castors.











71512 | 71513 | 71514







	Order no.	Size of wheel mm	Effective height mm	Plate size mm	Hole centres mm	Bolt hole mm Ø	Capacity kg	
Swivel castors	71302	125 x 40	165	105 x 80	80/76 x 60	9	200	
Polyurethane	71303	160 x 50	196	135 x 110	105 x 75/80	11	350	
	71304	200 x 50	237	135 x 110	105 x 75/80	11	350	
Swivel castors with locks	71312	125 x 40	165	105 x 80	80/76 x 60	9	200	
Polyurethane	71313	160 x 50	196	135 x 110	105 x 75/80	11	350	
	71314	200 x 50	237	135 x 110	105 x 75/80	11	350	
Fixed-wheel castors	71322	125 x 40	165	105 x 80	80/76 x 60	9	200	
Polyurethane	71323	160 x 50	196	135 x 110	105 x 75/80	11	350	
	71324	200 x 50	237	135 x 110	105 x 75/80	11	350	

	Order no.	Size of wheel mm	Effective height mm	Plate size mm	Hole centres mm	Bolt hole mm Ø	Capacity kg	
Swivel castors	71502	125 x 38	165	105 x 80	80/76 x 60	9	200	
Polyamide	71503	150 x 40	191	135 x 110	105 x 75/80	11	350	
	71504	200 x 50	237	135 x 110	105 x 75/80	11	350	
Swivel castors with locks	71512	125 x 38	165	105 x 80	80/76 x 60	9	200	
Polyamide	71513	150 x 40	191	135 x 110	105 x 75/80	11	350	
	71514	200 x 50	237	135 x 110	105 x 75/80	11	350	
Fixed-wheel castors	71522	125 x 38	165	105 x 80	80/76 x 60	9	200	
Polyamide	71523	150 x 40	191	135 x 110	105 x 75/80	11	350	
	71524	200 x 50	237	135 x 110	105 x 75/80	11	350	







### Collapsible hinge

For open carts (one sided):

2500 | 2501 | 2502 | 2503

Panelled end platform carts (one sided):

2510 | 2511 | 2512 | 2513 | 1510 | 1511 | 1512 | 1513

Double open-side platform carts (both sided):

2520 | 2521 | 2522 | 2523 | 1520 | 1521 | 1522 | 1523

Automatic push handle interlock, release by foot control.

German patent 10 2010 052 491

Add-on kit per trolley.

Order no.	1273	one sided
Order no.	1275	both sided







### Dead man brake

Compact and light wheel lock instead of the swivel castors with wheel lock. For all trolleys with 2 fixed-wheel castors and standard TPE tyres up to 600 kg capacity.

Actuation bar at push handle released = brake tightened, cart is safed against rolling away reliable.

Actuation bar pushed = brake released, cart can be moved easily.

Ergonomic and smooth operation.

Safe braking effect due to form-fitting disabling dovetailing.

Not usable as driving brake.

Surcharge per trolley. Can not be retrofitted.

Order no.	1280



# **Electric drive unit**

As add-on kit for all open carts, panelled end platform carts, box carts, table top carts, shelved trolleys etc. with a wheel-Ø of 200 mm and width from 500  $\,$ mm. Drive complete with batteries and charging device. Compact unit, easily to be assembled. Operating switch to be clamped to pushbar, connection with plug-in helix cable. Speed fully adjustable, for forward and reverse gears.

Technical specifications: Drive unit: 24 V DC, 2 PM motors: 2 x 12 V, 250 W, 0,7 HP, 2 GEL batteries: 2 x 12 V, 33 Ah, maintenance free. Max. speed 4,8 km/h, with fully charged batteries on a flat surface and a load of 500 kg, max. range: approx.15 km. Hill climbing ability with 500 kg load: 5%/2°, Elasticated solidrubber tyres 200 x 50 mm, blue-grey, trackless.

Warranty: 12 months. Surcharge per trolley. Can not be retrofited.

Order no.	Capacity kg	Net weight kg
2200	500	55





### **TOTALSTOP-central brake system**

Wheel and directional locking devices can be activated with only one push by foot. Apart from the rotation of the wheels, also the swivelling movement of both swivel castors is securely locked.

European patent EP 2743097

See details on page 5. Surcharge per trolley.

Order no.	2210





Wheels with pneumatic tyres

220 x 70 mm, capacity 400 kg. Smooth running on rough surfaces, esp. outdoors. **Available** for trolley width from 600 mm

No TOTALSTOP possible.

# Surcharge on standard wheel set per trolley.

Wheel-Ø	Order no.
125	1098
160	1099
200	1100



# Wheels with blue-grey elastic tyres and ball bearing

Non-marking (trackless).

Wheels with elastic tyres and ball bearing. Easy, smooth running, high durability.

# Surcharge on standard wheel set per trolley.

Wheel-Ø	Order no.
125	12855
160	12865
200	12875



# Wheels with polyurethane tyres

Hubs with roller bearings, smooth, silent running, resisting to many aggressive media.

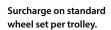
# Surcharge on standard wheel set per trolley.

Wheel-Ø	Order no.
125	2179
160	2180
200	2181



Wheels electrically conductive (anti-static) with TPE ESD tyres (thermoplastic elastomer)

Hubs with precision deep groove ball bearing Non-marking (trackless).



Wheel-Ø	Order no.
125	2182
160	2183
200	2184



Polyamide wheels

High carrying-capacity. Smooth running on even floors. Largely resisting to humidity, salt, acids and caustic solutions.

Surcharge on standard wheel set per trolley.

Wheel-Ø	Order no.
125	1295
160	1296
200	1286



### Directional locking device

Instead of the standard 2 fixed wheel castors, 2 swivel castors with 4 x 90° locking.

Details see page 9.

# Surcharge per trolley ONLY on standard TPE-tyres.

Order no.	23989



### FIXSTOPcentral directional locking

Instead of the 2 standard fixedwheel castors. With only one push by foot both directional lockings are operated.

Details see page 9.

Surcharge per trolley ONLY on standard TPE-tyres.

•	-
Order no.	2220



Protective edge

Of sturdy foam rubber for perimeter of base frame.

Surcharge per trolley.

Order no.	1289



### Protective wheels

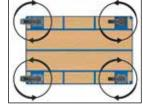
50 mm Ø made of light grey plastic

total width = platform + 80 mm

Order no.

Surcharge per trolley.

1299



### 4 swivel castors

Instead of 2 swivel castors and 2 fixed-wheel castors, high manouevrability, easily steerable into all directions, limited directional stability.

Surcharge per trolley.

Order	no.	1288



### Platform of rigid PVC panel

Weatherproof rigid PVC panel in dark grey. High chemical resistance, low flammability.



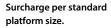
Waterproof platforms

For MultiVario-transporters with with nonslip plywood-board.



Platform with scoring rubber

Platform with glued-on fine rubber. Slip-resistant.



Platform mm	Order no.
850 x 500	1430
1000 x 600	1431
1000 x 700	1432
1200 v 800	1/133

# Surcharge per standard platform size.

Platform mm	Order no.
850 x 500	1400
1000 x 600	1401
1000 x 700	1402
1200 x 800	1403

Surcharge per standard platform size.

Platform mm	Order no.
350 x 500	1410
1000 x 600	1411
1000 x 700	1412
1200 x 800	1413



### Scanner holder

Powder coated in RAL 7035. with adjustable bolt-on points. Tubular strut with multiple holes, with clamping bracket for attaching the scanner bag onto almost all of our products. Scanner intake W x D x H: 120 x 87 x 150 mm Front opening: 40 mm wide.



### **Tablet holder**

Steel sheet galvanised. Delivery incl. adapter for mounting at MultiVario trolleys. Tablets or Smartphones fixed by eccentric levers.

Clamping area  $W \times H \times D$ : 200 x 15-295 x 14 mm

Further details on page 87.



### Clip board upright

For upright format DIN A4. Wood with paper clamp and pencil case.



### Clip board broadsize

For broadsize format DIN A4. Wood with paper clamp and pencil case.



### Storage tray

Mounting kit for trolleys. Steel sheet powder coated in RAL 7035. Various possibilities of positioning. Simple self assembly with plastic clips.

Usable area 496 x 322 x 14 mm

|--|

Order no. 28TH Order no Format DIN A4 upright 1290

Order no	<u>Format</u>
1390	DIN A4 broadsize

Order no 1381



### Shaft and tow hitch

For all MultiVario-transporters (capacity 600 kg - order no. 12920) and Super-MultiVariotransporters (capacity 1200 kg order no. 12921).

Construction as order no. 22894 on page 129.

Version	Order no.
MultiVario	12920
Super-MultiVario	12921





### Paper roll holder

mounting kit for trolleys. Suitable for paper rolls up to 210 mm in diameter and 210 mm in width.


For retrofitting purchase, please name the order number of the



### Softgrip

Push handle covered with plastic hose. Slip proof, isolating, pressure relieving and skinfriendly, only for push handle in all widths.

Order no.	1274
Oluci IIO.	12/7



### Wire basket

For small items, powder coated

L x D x H: 600 x 140 x 200 mm.

Order no.	1291
Order no.	1291



### Push handle screwable height adjustable

Mounting kit for MultiVario table top carts. tubular steel, powder coated brilliant blue RAL 5007. Simple self assembly with plastic clips, also retrofittable. Height adjustable for the optimal ergonomic grip position.

Width mm	Order no.
500	E2400SBV
600	E2401SBV
700	E2402SBV
800	E2403SBV



### **Bottle holder**

For commercial drink bottles and cans 0,33 L to 1,5 L content. Tube strut perforated many times, can be positioned as required with a clamp for fastening the holder.



### Waste collector

Waste collector with clamp for tube-Ø 27 mm. Powder coated blue RAL 5007. PVC lid and clamping ring, aperture Ø 340 mm. Suitable for 120 litre rubbish bags.

Order no.	1396

Order	no.	1391

Order no	1307

### **SPARE PARTS**



Handle With safety loop for tube Ø 27 mm and Ø 33,5 mm.

European registered design 001240097-0001

for tube Ø 27 mm:	
Order no.	1762

for tube Ø 33,5 mm: Order no. 1763

# ESD-SPARE PARTS



**ESD-Handle** With safety loop for tube  $\emptyset$ 27 mm.

European registered design 001240097-0001

Electically conductive.


for tube Ø 27 mm:	
Order no.	1764





**ESD-Plastic skids** 1 set with clips. Electically conductive.

Order no.	1754
-----------	------



Plastic skids

Order no.

1753

1 set with clips.

For all trucks except 11050, 11051 and 11052. 2 handholds with clamps and wide cross strut, welded, powder coated blue RAL



### Wheel spider lock

Add-on kit for stairway trucks TK1325, TK1326, AK1325 and AK1326. Wheel spider lock for easy moving on 2 wheels on flat surface. Easy self assembly.



### **Punctureproof tyres**

Made of polyurethan material, absolutely puncture proof. Driving comfort similar to pneumatic wheels. Suitable for all trucks and trolleys with pneumatic wheels.

Surcharge per trolley.

1776	150	pair = 2 pieces
1777	150	set = 4 pieces
1778	250	pair = 2 pieces
1779	250	set = 4 pieces
	1779	1779 250

Order no.	Capacity kg	Height mm	Width mm
11045	350	850	570

Order no.	1770

A	10 112	E Flooring duite
Accessories 84-87, 1 128-129, 7		Electric drive
Accessories for MultiVario	103-100	ESD-box car ESD-dollies v
Transporters 84-87, 1		gooseneck h
128-129,		ESD-euro bo
Accessories for pallet dolli		ESD-euro bo
17, 1		ESD-mobile
	186	ESD-open ca
Additional shelves 19, 55		ESD-pallet d
80-81, 84-85,		ESD-reinford
Add-on kit hand carts		ESD-shelved
Add-on kit table top carts		ESD-storage
36-39, 44-	-46, 106	ESD-table to
All-steel trolleys	26	ESD-trolleys
Aluminium platform trolle	y 26	ESD-tubular
Aluminium trucks 144-1	45, 147	Euro box car
Angle rolls	178	Euro box rol
Anti-skidding device	109	Euro boxes
Assembly trolleys	99	
Attachable platform	171	F
		Fixed wheels
В		FIXSTOP-cer
Bale cradle dolly	23	directional lo
Bale trolleys	34	Forked brack
<u> </u>	133-134	Furniture lift
Blotting pad	51	
	86, 185	G
Box carts 19, 34, 6		Galvanised o
Boxes for shelved trolleys	57	GREY EDITIC
•		Guide roller
C		
Cable drum	45	Н
Carrier spar	110	Hand carts
Carts for sheet material	115	Hand trucks
Carts with trays		Hand winch
13, 37, 41,	67, 158	Handle
Cash and carry carts		Handle for la
	82, 184	
Castor wheels with lock		Heavy carts
179-1	82, 184	Heavy table
Chair trucks	151	Heavy works
Clamping band	152	High lift pall
Clip board 39, 53,	86, 185	Hydraulic ha
Closed platform carts	32-33	
Collapsible carts alu	28	<u>I</u>
Collapsible carts steel 1.	2, 26-29	Identification
Collapsible hinge	183	Insertable sh
Compact hand trucks	149	Insertable tu
Corrugated bracket	112	
Coupling 84-85, 1		L
133-134, 137-1		Lever handle
Cover for boxes	100	Lifting rolls
Cover for sheet metal		Lifting table
dump trucks	123	Light table t
•		
D		Light worksh
Dead man break	183	
Deposit locks	53	М
Directional locking device		Machine lifte
<del>-</del>	31, 184	Material box
Document box	87	Material tub
	23	Mobile drum
		Mobile tiltin
Dollies	177	
Dollies Dollies for furniture	177	WODIIE UIUII
Dollies Dollies for furniture Dollies for sheet	177 114	
Dollies Dollies for furniture Dollies for sheet Dollies with gooseneck	114	Modules for
Dollies Dollies for furniture Dollies for sheet Dollies with gooseneck handles 12	114	Modules for with carrier
Dollies Dollies for furniture Dollies for sheet Dollies with gooseneck handles 12 Double open-side platforr	114 2, 22, 65 n	Modules for with carrier s
Dollies Dollies for furniture Dollies for sheet Dollies with gooseneck handles 12 Double open-side platforr carts	114 2, 22, 65 n 32-33	Modules for with carrier s
Dollies Dollies for furniture Dollies for sheet Dollies with gooseneck handles 12 Double open-side platforr carts Drainage tap	114 2, 22, 65 n	Modules for with carrier s
Dollies Dollies for furniture Dollies for sheet Dollies with gooseneck handles 12 Double open-side platforr carts Drainage tap Drawer add-on kit	114 2, 22, 65 n 32-33 122-125	Modules for with carrier s Moving geal MultiVario-Ti
Dollies Dollies for furniture Dollies for sheet Dollies with gooseneck handles 12 Double open-side platforr carts Drainage tap Drawer add-on kit 36-39, 44	114 2, 22, 65 n 32-33 122-125	Modules for with carrier s Moving gear MultiVario-Tr
Dollies Dollies for furniture Dollies for sheet Dollies with gooseneck handles 12 Double open-side platforr carts Drainage tap Drawer add-on kit 36-39, 44 Drawer subdivision-set	114 2, 22, 65 n 32-33 122-125	Modules for with carrier s Moving geal MultiVario-Ti
Dollies Dollies for furniture Dollies for sheet Dollies with gooseneck handles 12 Double open-side platforr carts Drainage tap Drawer add-on kit 36-39, 44- Drawer subdivision-set 15, 36-39, 43-46,	114 2, 22, 65 n 32-33 122-125 -46, 106 50, 106	Modules for with carrier s Moving geal MultiVario-Ti
Dollies Dollies for furniture Dollies for sheet Dollies with gooseneck handles 12 Double open-side platforr carts Drainage tap Drawer add-on kit 36-39, 44- Drawer subdivision-set 15, 36-39, 43-46, Drum cradles	114 2, 22, 65 n 32-33 122-125 -46, 106 50, 106 157	Modules for with carrier s Moving gear MultiVario-Tr
Dollies Dollies for furniture Dollies for sheet Dollies with gooseneck handles 1.2 Double open-side platforr carts Drainage tap Drawer add-on kit 36-39, 44- Drawer subdivision-set 15, 36-39, 43-46, Drum cradles Drum dollies	114 2, 22, 65 n 32-33 122-125 -46, 106 50, 106	Modules for with carrier s Moving gear MultiVario-Tr
Dollies Dollies for furniture Dollies for sheet Dollies with gooseneck handles 12 Double open-side platforr carts Drainage tap Drawer add-on kit 36-39, 44- Drawer subdivision-set 15, 36-39, 43-46, Drum cradles Drum dollies Drum for compressed	114 2, 22, 65 n 32-33 122-125 -46, 106 50, 106 157 155	Modules for with carrier s Moving gear MultiVario-Tr  N Nesting troll Notebook he
Dollies Dollies for furniture Dollies for sheet Dollies with gooseneck handles 12 Double open-side platforr carts Drainage tap Drawer add-on kit 36-39, 44- Drawer subdivision-set 15, 36-39, 43-46, Drum cradles Drum dollies Drum for compressed air hose	114 2, 22, 65 n 32-33 122-125 -46, 106 50, 106 157 155	Modules for with carrier s Moving gear MultiVario-Tr  N Nesting troll Notebook ho  Office trolley Oil drain par
Dollies Dollies for furniture Dollies for sheet Dollies with gooseneck handles 12 Double open-side platforr carts Drainage tap Drawer add-on kit 36-39, 44- Drawer subdivision-set 15, 36-39, 43-46, Drum cradles Drum dollies Drum for compressed	114 2, 22, 65 n 32-33 122-125 -46, 106 50, 106 157 155	Modules for with carrier s Moving gear MultiVario-Tr  N Nesting troll Notebook he

E	
Electric drive unit 183	Open carts with sheet steel
ESD-box carts 69	platform 31
ESD-dollies with	Open sided platform carts 32-33
gooseneck handle 65	Optiliner 29
ESD-euro box carts 71	Optiliner table top carts 29
ESD-euro box rollers 70	Outdoor hand carts 134
ESD-mobile tilting stand 69 ESD-open carts 65	P
ESD-pallet dollies 69	Pallet dollies 16-17, 69, 127-131
ESD-reinforcement struts 68	Pallet dollies as tugger train 130
ESD-shelved trolleys 68	Pallet dollies for standard
ESD-storage trolleys 70	tugger trains 16, 131
ESD-table top carts 66-67	Pallet feet 117
ESD-trolleys 65-71	Pallet trucks 169-171
ESD-tubular steel trucks 65	Panelled end platform carts
Euro box carts 18, 71, 93-95	32-33, 106
Euro box rollers 18, 70, 90-91	Parcel carts 60-61, 150
Euro boxes 100	Parcel carts with roof 61
	Plastic platform trolley 26
<u>F</u>	Plastic skids 143, 145, 186
Fixed wheels 179-182	Platform carts 25, 31, 105
FIXSTOP-central	Platform trolleys 12, 31, 65, 105
directional lock 9, 184	Protostive adapta 184
Forked bracket 112 Furniture lifting rollers 177	Protective edge 184 Protective wheels 184
runniture inting rollers 177	PU wheels 179, 186
G	Push handle 129, 185
Galvanised carts 83-87, 133-134	123,103
GREY EDITION 12-20	R
Guide roller 84-85	Reinforcement struts 19, 55-57
	Reinforcement struts ESD 68
H	Roller conveyor with
Hand carts 133-135	attachable frame 173
Hand trucks 137-138	Roller conveyor with live ring 173
Hand winch stacker 172	Roller cupboards 50
Handle 142-147, 168	Roller supports 103
Handle for lateral shifting	Rolling desks 48-50
85	Rolling tables 51
Heavy carts 14, 105-107	
Heavy table top carts 106	Sofoty chain 122 124 125
Heavy workshop carts 46	Safety chain 122, 124-125
Heavy workshop carts 46 High lift pallet truck 171	Safety chain 122, 124-125 Scanner holder
Heavy workshop carts 46	Safety chain 122, 124-125 Scanner holder 13-14, 36-39, 86-88, 185
Heavy workshop carts 46 High lift pallet truck 171	Safety chain     122, 124-125       Scanner holder       13-14, 36-39, 86-88, 185       Scoring rubber platform     184
Heavy workshop carts 46 High lift pallet truck 171	Safety chain     122, 124-125       Scanner holder     13-14, 36-39, 86-88, 185       Scoring rubber platform     184       Screwable back wall     85
Heavy workshop carts 46 High lift pallet truck 171 Hydraulic hand stacker 172	Safety chain       122, 124-125         Scanner holder       13-14, 36-39, 86-88, 185         Scoring rubber platform       184         Screwable back wall       85
Heavy workshop carts 46 High lift pallet truck 171 Hydraulic hand stacker 172  L Identification board 86	Safety chain       122, 124-125         Scanner holder       13-14, 36-39, 86-88, 185         Scoring rubber platform       184         Screwable back wall       85         Self-locking push handle       17, 129         Self-tilting boxes       124         Separating grid       84-85
Heavy workshop carts 46 High lift pallet truck 171 Hydraulic hand stacker 172  I Identification board 86 Insertable shaft 90	Safety chain       122, 124-125         Scanner holder       13-14, 36-39, 86-88, 185         Scoring rubber platform       184         Screwable back wall       85         Self-locking push handle       17, 129         Self-tilting boxes       124
Heavy workshop carts 46 High lift pallet truck 171 Hydraulic hand stacker 172  I dentification board 86 Insertable shaft 90 Insertable tubular support 129	Safety chain     122, 124-125       Scanner holder     13-14, 36-39, 86-88, 185       Scoring rubber platform     184       Screwable back wall     85       Self-locking push handle     17, 129       Self-tilting boxes     124       Separating grid     84-85       Set of wheels     124-125       Shaft     84-85, 129-130, 185
Heavy workshop carts 46 High lift pallet truck 171 Hydraulic hand stacker 172  I dentification board 86 Insertable shaft 90 Insertable tubular support 129  L Lever handle 157	Safety chain       122, 124-125         Scanner holder       13-14, 36-39, 86-88, 185         Scoring rubber platform       184         Screwable back wall       85         Self-locking push handle       17, 129         Self-tilting boxes       124         Separating grid       84-85         Set of wheels       124-125         Shaft       84-85, 129-130, 185         Sheet material stands       117
Heavy workshop carts 46 High lift pallet truck 171 Hydraulic hand stacker 172  I dentification board 86 Insertable shaft 90 Insertable tubular support 129  L Lever handle 157 Lifting rolls 178	Safety chain       122, 124-125         Scanner holder       13-14, 36-39, 86-88, 185         Scoring rubber platform       184         Screwable back wall       85         Self-locking push handle       17, 129         Self-tilting boxes       124         Separating grid       84-85         Set of wheels       124-125         Shaft       84-85, 129-130, 185         Sheet material stands       117         Sheet material trolleys       116-118
Heavy workshop carts 46 High lift pallet truck 171 Hydraulic hand stacker 172  I dentification board 86 Insertable shaft 90 Insertable tubular support 129  Lever handle 157 Lifting rolls 178 Lifting table carts 173	Safety chain       122, 124-125         Scanner holder       13-14, 36-39, 86-88, 185         Scoring rubber platform       184         Screwable back wall       85         Self-locking push handle       17, 129         Self-tilting boxes       124         Separating grid       84-85         Set of wheels       124-125         Shaft       84-85, 129-130, 185         Sheet material stands       117         Sheet material trolleys       116-118         Sheet metal dump trucks       122
Heavy workshop carts 46 High lift pallet truck 171 Hydraulic hand stacker 172  I dentification board 86 Insertable shaft 90 Insertable tubular support 129  Lever handle 157 Lifting rolls 178 Lifting table carts 173 Light table top carts	Safety chain       122, 124-125         Scanner holder       13-14, 36-39, 86-88, 185         Scoring rubber platform       184         Screwable back wall       85         Self-locking push handle       17, 129         Self-tilting boxes       124         Separating grid       84-85         Set of wheels       124-125         Shaft       84-85, 129-130, 185         Sheet material stands       117         Sheet material trolleys       116-118         Sheet metal dump trucks       122         Sheet steel box carts       79, 81
Heavy workshop carts 46 High lift pallet truck 171 Hydraulic hand stacker 172  I ldentification board 86 Insertable shaft 90 Insertable tubular support 129  Lever handle 157 Lifting rolls 178 Lifting table carts 173 Light table top carts 13, 25, 38-41, 66-67	Safety chain       122, 124-125         Scanner holder       13-14, 36-39, 86-88, 185         Scoring rubber platform       184         Screwable back wall       85         Self-locking push handle       17, 129         Self-tilting boxes       124         Separating grid       84-85         Set of wheels       124-125         Shaft       84-85, 129-130, 185         Sheet material stands       117         Sheet material trolleys       116-118         Sheet metal dump trucks       122         Sheet steel box carts       79, 81         Sheet steel box carts
Heavy workshop carts 46 High lift pallet truck 171 Hydraulic hand stacker 172  I dentification board 86 Insertable shaft 90 Insertable tubular support 129  Lever handle 157 Lifting rolls 178 Lifting table carts 173 Light table top carts	Safety chain       122, 124-125         Scanner holder       13-14, 36-39, 86-88, 185         Scoring rubber platform       184         Screwable back wall       85         Self-locking push handle       17, 129         Self-litting boxes       124         Separating grid       84-85         Set of wheels       124-125         Shaft       84-85, 129-130, 185         Sheet material stands       117         Sheet material trolleys       116-118         Sheet metal dump trucks       122         Sheet steel box carts       79, 81         Sheet steel box carts       79
Heavy workshop carts 46 High lift pallet truck 171 Hydraulic hand stacker 172  I ldentification board 86 Insertable shaft 90 Insertable tubular support 129  Lever handle 157 Lifting rolls 178 Lifting table carts 173 Light table top carts 13, 25, 38-41, 66-67 Light workshop carts 44-45	Safety chain       122, 124-125         Scanner holder       13-14, 36-39, 86-88, 185         Scoring rubber platform       184         Screwable back wall       85         Self-locking push handle       17, 129         Self-litting boxes       124         Separating grid       84-85         Set of wheels       124-125         Shaft       84-85, 129-130, 185         Sheet material stands       117         Sheet material trolleys       116-118         Sheet metal dump trucks       122         Sheet steel box carts       79, 81         Sheet steel box carts       79         Shelved trolleys       79
Heavy workshop carts 46 High lift pallet truck 171 Hydraulic hand stacker 172  I Identification board 86 Insertable shaft 90 Insertable tubular support 129  Lever handle 157 Lifting rolls 178 Lifting table carts 173 Light table top carts 13, 25, 38-41, 66-67 Light workshop carts 44-45	Safety chain       122, 124-125         Scanner holder       13-14, 36-39, 86-88, 185         Scoring rubber platform       184         Screwable back wall       85         Self-locking push handle       17, 129         Self-tilting boxes       124         Separating grid       84-85         Set of wheels       124-125         Shaft       84-85, 129-130, 185         Sheet material stands       117         Sheet material trolleys       116-118         Sheet metal dump trucks       122         Sheet steel box carts       79, 81         Sheet steel box carts       79         Shelved trolleys       19, 55-58, 63, 68, 107
Heavy workshop carts 46 High lift pallet truck 171 Hydraulic hand stacker 172  I Identification board 86 Insertable shaft 90 Insertable tubular support 129  Lever handle 157 Lifting rolls 178 Lifting table carts 173 Light table top carts 13, 25, 38-41, 66-67 Light workshop carts 44-45  Machine lifter 174	Safety chain       122, 124-125         Scanner holder       13-14, 36-39, 86-88, 185         Scoring rubber platform       184         Screwable back wall       85         Self-locking push handle       17, 129         Self-tilting boxes       124         Separating grid       84-85         Set of wheels       124-125         Shaft       84-85, 129-130, 185         Sheet material stands       117         Sheet material trolleys       116-118         Sheet metal dump trucks       122         Sheet steel box carts       79, 81         Sheet steel box carts       79         Shelved trolleys       19, 55-58, 63, 68, 107         Shelved trolleys with
Heavy workshop carts	Safety chain       122, 124-125         Scanner holder       13-14, 36-39, 86-88, 185         Scoring rubber platform       184         Screwable back wall       85         Self-locking push handle       17, 129         Self-tilting boxes       124         Separating grid       84-85         Set of wheels       124-125         Shaft       84-85, 129-130, 185         Sheet material stands       117         Sheet material stands       116-118         Sheet material dump trucks       122         Sheet steel box carts       79, 81         Sheet steel box carts       79         Shelved trolleys         19, 55-58, 63, 68, 107         Shelved trolleys with detachable shelves       63
Heavy workshop carts	Safety chain       122, 124-125         Scanner holder         13-14, 36-39, 86-88, 185         Scoring rubber platform       184         Screwable back wall       85         Self-locking push handle       17, 129         Self-locking push handle       17, 129         Self-locking push handle       124         Separating grid       84-85         Set of wheels       124-125         Shaft       84-85, 129-130, 185         Sheet material stands       117         Sheet material trolleys       116-118         Sheet material dump trucks       122         Sheet metal dump trucks       122         Sheet steel box carts       79, 81         Sheet steel box carts       79         Shelved trolleys         19, 55-58, 63, 68, 107         Shelved trolleys with detachable shelves       63         Shelves       19, 55-58, 68,
Heavy workshop carts	Safety chain       122, 124-125         Scanner holder       13-14, 36-39, 86-88, 185         Scoring rubber platform       184         Screwable back wall       85         Self-locking push handle       17, 129         Self-tilting boxes       124         Separating grid       84-85         Set of wheels       124-125         Shaft       84-85, 129-130, 185         Sheet material stands       117         Sheet material stands       116-118         Sheet material dump trucks       122         Sheet steel box carts       79, 81         Sheet steel box carts       79         Shelved trolleys         19, 55-58, 63, 68, 107         Shelved trolleys with detachable shelves       63
Heavy workshop carts	Safety chain       122, 124-125         Scanner holder       13-14, 36-39, 86-88, 185         Scoring rubber platform       184         Screwable back wall       85         Self-locking push handle       17, 129         Self-tilting boxes       124         Separating grid       84-85         Set of wheels       124-125         Shaft       84-85, 129-130, 185         Sheet material stands       117         Sheet material trolleys       116-118         Sheet metal dump trucks       122         Sheet steel box carts       79, 81         Sheet steel box carts       79         Shelved trolleys       19, 55-58, 63, 68, 107         Shelved trolleys with detachable shelves       63         Shelves       19, 55-58, 68, 68, 68, 80-81, 84-85, 99, 107
Heavy workshop carts 46 High lift pallet truck 171 Hydraulic hand stacker 172  I dentification board 86 Insertable shaft 90 Insertable tubular support 129  Lever handle 157 Lifting rolls 178 Lifting table carts 173 Light table top carts 13, 25, 38-41, 66-67 Light workshop carts 44-45  Machine lifter 174 Material box 112 Mobile drum cradles 157 Mobile tilting stands	Safety chain       122, 124-125         Scanner holder       13-14, 36-39, 86-88, 185         Scoring rubber platform       184         Screwable back wall       85         Self-locking push handle       17, 129         Self-tilting boxes       124         Separating grid       84-85         Set of wheels       124-125         Shaft       84-85, 129-130, 185         Sheet material stands       117         Sheet material trolleys       116-118         Sheet metal dump trucks       122         Sheet steel box carts       79, 81         Sheet steel box carts       79         Sheet steel box carts       79         Shelved trolleys       19, 55-58, 63, 68, 107         Shelved trolleys with detachable shelves       63         Shelves       19, 55-58, 68, 68, 68, 68, 68, 69, 107         Shelves       19, 55-58, 68, 68, 68, 69, 107         Shelves       19, 55-58, 68, 68, 69, 107         Shelves       19, 55-58, 68, 68, 69, 107         Shelves       19, 55-58, 68, 69, 107         Shelves
Heavy workshop carts 46 High lift pallet truck 171 Hydraulic hand stacker 172  I Identification board 86 Insertable shaft 90 Insertable tubular support 129  Lever handle 157 Lifting rolls 178 Lifting table carts 173 Light table top carts 44-45  Machine lifter 174 Material box 112 Mobile drum cradles 157 Mobile tilting stands 18, 69, 102-103 Modules for trolleys with carrier spars 112	Safety chain       122, 124-125         Scanner holder         13-14, 36-39, 86-88, 185         Scoring rubber platform       184         Screwable back wall       85         Self-locking push handle       17, 129         Self-tilting boxes       124         Separating grid       84-85         Set of wheels       124-125         Shaft       84-85, 129-130, 185         Sheet material stands       117         Sheet material trolleys       116-118         Sheet material trolleys       116-118         Sheet steel box carts       79,81         Sheet steel box carts       79         Shelved trolleys       19,55-58,63,68,107         Shelved trolleys with detachable shelves       63         Shelves       19,55-58,68,80,9107         Shelves       19,55-58,68,80,9107         Shelves       19,55-58,68,70,9107         Side frame carts       34         Skid lifter       171         Softgrip       185         Stackers       172
Heavy workshop carts	Safety chain         122, 124-125           Scanner holder           13-14, 36-39, 86-88, 185           Scoring rubber platform         184           Screwable back wall         85           Self-locking push handle         17, 129           Self-litting boxes         124           Separating grid         84-85           Set of wheels         124-125           Shaft         84-85, 129-130, 185           Sheet material stands         117           Sheet material trolleys         116-118           Sheet metal dump trucks         122           Sheet steel box carts         79, 81           Sheet steel box carts         79           with cover         79           Shelved trolleys         19, 55-58, 63, 68, 107           Shelved trolleys with detachable shelves         63           Shelves         19, 55-58, 68, 68, 80-81, 84-85, 99, 107           Side frame carts         34           Skid lifter         171           Softgrip         185           Stackers         172           Stacking frames for
Heavy workshop carts	Safety chain         122, 124-125           Scanner holder         13-14, 36-39, 86-88, 185           Scoring rubber platform         184           Screwable back wall         85           Self-locking push handle         17, 129           Self-litting boxes         124           Separating grid         84-85           Set of wheels         124-125           Shaft         84-85, 129-130, 185           Sheet material stands         117           Sheet material trolleys         116-118           Sheet metal dump trucks         122           Sheet steel box carts         79, 81           Sheet steel box carts         79           With cover         79           Shelved trolleys         63           Shelved trolleys with detachable shelves         63           Shelves         19, 55-58, 63, 68, 107           Side frame carts         34           Skid lifter         171           Softgrip         185           Stackers         172           Stacking frames for pallet dollies         17, 128
Heavy workshop carts	Safety chain         122, 124-125           Scanner holder         13-14, 36-39, 86-88, 185           Scoring rubber platform         184           Screwable back wall         85           Self-locking push handle         17, 129           Self-litting boxes         124           Separating grid         84-85           Set of wheels         124-125           Shaft         84-85, 129-130, 185           Sheet material stands         117           Sheet material trolleys         116-118           Sheet material dump trucks         122           Sheet steel box carts         79, 81           Sheet steel box carts         79           With cover         79           Shelved trolleys         63           Shelved trolleys with         63           Shelves         19, 55-58, 63, 68, 107           Shelves         19, 55-58, 68, 68, 68, 80-81, 84-85, 99, 107           Side frame carts         34           Skid lifter         171           Softgrip         185           Stackers         172           Stacking frames for pallet dollies         17, 128           Stainless steel trolleys         76
Heavy workshop carts	Safety chain         122, 124-125           Scanner holder         13-14, 36-39, 86-88, 185           Scoring rubber platform         184           Screwable back wall         85           Self-locking push handle         17, 129           Self-litting boxes         124           Separating grid         84-85           Set of wheels         124-125           Shaft         84-85, 129-130, 185           Sheet material stands         117           Sheet material trolleys         116-118           Sheet metal dump trucks         122           Sheet steel box carts         79, 81           Sheet steel box carts         79           with cover         79           Shelved trolleys         63           Shelved trolleys with detachable shelves         63           Shelves         19, 55-58, 63, 68, 107           Side frame carts         34           Skid lifter         171           Softgrip         185           Stackers         172           Stacking frames for pallet dollies         17, 128           Stainless steel trolleys         76
Heavy workshop carts	Safety chain         122, 124-125           Scanner holder         13-14, 36-39, 86-88, 185           Scoring rubber platform         184           Screwable back wall         85           Self-locking push handle         17, 129           Self-tilting boxes         124           Separating grid         84-85           Set of wheels         124-125           Shaft         84-85, 129-130, 185           Sheet material stands         117           Sheet material trolleys         116-118           Sheet metal dump trucks         122           Sheet steel box carts         79, 81           Sheet steel box carts         79, 81           Shelved trolleys         63           Shelved trolleys with         63           detachable shelves         63           Shelves         19, 55-58, 63, 68, 107           Shelved frame carts         34           Skid lifter         171           Softgrip         185           Stackers         172           Stacking frames for pallet dollies         17, 128           Stainless steel trolleys         76           Stairway trucks         146-147, 153, 162
Heavy workshop carts	Safety chain         122, 124-125           Scanner holder         13-14, 36-39, 86-88, 185           Scoring rubber platform         184           Screwable back wall         85           Self-locking push handle         17, 129           Self-tilting boxes         124           Separating grid         84-85           Set of wheels         124-125           Shaft         84-85, 129-130, 185           Sheet material stands         117           Sheet material trolleys         116-118           Sheet metal dump trucks         122           Sheet steel box carts         79, 81           Sheet steel box carts         79           Shelved trolleys         63           Shelved trolleys with detachable shelves         63           Shelves         19, 55-58, 68, 89, 107           Side frame carts         34           Skid lifter         171           Softgrip         185           Stackers         172           Stackers         172           Stacking frames for pallet dollies         17, 128           Stainless steel trolleys         76           Stairway trucks         29, 105
Heavy workshop carts	Safety chain         122, 124-125           Scanner holder         13-14, 36-39, 86-88, 185           Scoring rubber platform         184           Screwable back wall         85           Self-locking push handle         17, 129           Self-tilting boxes         124           Separating grid         84-85           Set of wheels         124-125           Shaft         84-85, 129-130, 185           Sheet material stands         117           Sheet material trolleys         116-118           Sheet metal dump trucks         122           Sheet steel box carts         79, 81           Sheet steel box carts         79           with cover         79           Shelved trolleys         63           Shelved trolleys with detachable shelves         63           Shelves         19, 55-58, 68, 89, 107           Side frame carts         34           Skid lifter         171           Softgrip         185           Stackers         172           Stacking frames for pallet dollies         17, 128           Stainless steel trolleys         76           Stairway trucks           Stackel bottle dollies         29, 105
Heavy workshop carts	Safety chain         122, 124-125           Scanner holder         13-14, 36-39, 86-88, 185           Scoring rubber platform         184           Screwable back wall         85           Self-locking push handle         17, 129           Self-tilting boxes         124           Separating grid         84-85           Set of wheels         124-125           Shaft         84-85, 129-130, 185           Sheet material stands         117           Sheet material stands         116-118           Sheet material dump trucks         122           Sheet steel box carts         79, 81           Sheet steel box carts         79, 81           Sheet steel box carts         79           Shelved trolleys         63           Shelved trolleys with detachable shelves         63           Shelves         19, 55-58, 68, 68, 107           Shelved frame carts         34           Skid lifter         171           Softgrip         185           Stackers         172           Stackers         172           Stacking frames for pallet dollies         17, 128           Stainless steel trolleys         76           Stairness steel trolleys <t< td=""></t<>
Heavy workshop carts	Safety chain         122, 124-125           Scanner holder         13-14, 36-39, 86-88, 185           Scoring rubber platform         184           Screwable back wall         85           Self-locking push handle         17, 129           Self-tilting boxes         124           Separating grid         84-85           Set of wheels         124-125           Shaft         84-85, 129-130, 185           Sheet material stands         117           Sheet material stands         116-118           Sheet material trolleys         116-118           Sheet metal dump trucks         122           Sheet steel box carts         79, 81           Sheet steel box carts         79           with cover         79           Shelved trolleys         63           Shelved trolleys with detachable shelves         63           Shelves         19, 55-58, 68, 80, 81, 107           Shelved frame carts         34           Skid lifter         171           Softgrip         185           Stackers         172           Stackers         172           Stacking frames for pallet dollies         17, 128           Stainless steel trolleys         76
Heavy workshop carts	Safety chain         122, 124-125           Scanner holder         13-14, 36-39, 86-88, 185           Scoring rubber platform         184           Screwable back wall         85           Self-locking push handle         17, 129           Self-tilting boxes         124           Separating grid         84-85           Set of wheels         124-125           Shaft         84-85, 129-130, 185           Sheet material stands         117           Sheet material stands         116-118           Sheet material trolleys         116-118           Sheet metal dump trucks         122           Sheet steel box carts         79, 81           Sheet steel box carts         79           with cover         79           Shelved trolleys         63           Shelved trolleys with detachable shelves         63           Shelves         19, 55-58, 68, 80, 81, 107           Shelved frame carts         34           Skid lifter         171           Softgrip         185           Stackers         172           Stackers         172           Stacking frames for pallet dollies         17, 128           Stainless steel trolleys         76

12, 31, 65, 105

Steps

Open carts with sheet steel	_
platform 31	ı
Open sided platform carts 32-33	3
Optiliner 29	9
Optiliner table top carts 29	9
Outdoor hand carts 134	1
_	
P 16 17 60 127 121	
Pallet dollies 16-17, 69, 127-131 Pallet dollies as tugger train 130	
Pallet dollies for standard	_
tugger trains 16, 131	1
Pallet feet 117	
Pallet trucks 169-171	
Panelled end platform carts	
32-33, 106	
Parcel carts 60-61, 150	
Parcel carts with roof 61	_
Plastic platform trolley 26	
Plastic skids         143, 145, 186           Platform carts         25, 31, 105	
Platform carts 25, 31, 105 Platform trolleys 12, 31, 65, 105	2
Polyamide wheels 182, 184	
Protective edge 184	
Protective wheels 184	1
PU wheels 179, 186	5
Push handle 129, 185	5
R	_
Reinforcement struts 19, 55-57	
Reinforcement struts ESD 68 Roller conveyor with	<u> </u>
attachable frame 173	2
Roller conveyor with live ring 173	
Roller cupboards 50	
Roller supports 103	_
Rolling desks 48-50	)
Rolling tables 51	1
<u>S</u>	
C C . I . 122 124 125	_
Safety chain 122, 124-125	5
Scanner holder	
Scanner holder 13-14, 36-39, 86-88, 185	5
Scanner holder	5
Scanner holder           13-14, 36-39, 86-88, 185           Scoring rubber platform         184           Screwable back wall         85	5 4 5
Scanner holder  13-14, 36-39, 86-88, 185  Scoring rubber platform  184	5
Scanner holder         13-14, 36-39, 86-88, 185         Scoring rubber platform       184         Screwable back wall       85         Self-locking push handle       17, 129         Self-tilting boxes       124         Separating grid       84-85	5 1 5 4 5
Scanner holder       13-14, 36-39, 86-88, 185         Scoring rubber platform       184         Screwable back wall       85         Self-locking push handle       17, 125         Self-tilting boxes       124         Separating grid       84-85         Set of wheels       124-125	5 4 5 5
Scanner holder         13-14, 36-39, 86-88, 185         Scoring rubber platform       184         Screwable back wall       85         Self-locking push handle       17, 129         Self-tilting boxes       124         Separating grid       84-85         Set of wheels       124-125         Shaft       84-85, 129-130, 185	5 4 5 5 5
Scanner holder         13-14, 36-39, 86-88, 185         Scoring rubber platform       184         Screwable back wall       85         Self-locking push handle       17, 125         Self-tilting boxes       124         Separating grid       84-85         Set of wheels       124-125         Shaft       84-85, 129-130, 185         Sheet material stands       117	5 4 5 5 7
Scanner holder         13-14, 36-39, 86-88, 185         Scoring rubber platform       184         Screwable back wall       85         Self-locking push handle       17, 125         Self-tilting boxes       124         Separating grid       84-85         Set of wheels       124-125         Shaft       84-85, 129-130, 185         Sheet material stands       117         Sheet material trolleys       116-118	5 4 5 5 7 3
Scanner holder         13-14, 36-39, 86-88, 185         Scoring rubber platform       184         Screwable back wall       85         Self-locking push handle       17, 125         Self-tilting boxes       124         Separating grid       84-85         Set of wheels       124-125         Shaft       84-85, 129-130, 185         Sheet material stands       117         Sheet material trolleys       116-118         Sheet metal dump trucks       122	5 4 5 5 7 8 2
Scanner holder         13-14, 36-39, 86-88, 185         Scoring rubber platform       184         Screwable back wall       85         Self-locking push handle       17, 125         Self-tilting boxes       124         Separating grid       84-85         Set of wheels       124-125         Shaft       84-85, 129-130, 185         Sheet material stands       117         Sheet material trolleys       116-118	5 4 5 5 7 8 2
Scanner holder         13-14, 36-39, 86-88, 185         Scoring rubber platform       184         Screwable back wall       85         Self-locking push handle       17, 125         Self-tilting boxes       124         Separating grid       84-85         Set of wheels       124-125         Shaft       84-85, 129-130, 185         Sheet material stands       117         Sheet material trolleys       116-118         Sheet metal dump trucks       122         Sheet steel box carts       79, 81	5 4 5 5 7 8 2 1
Scanner holder         13-14, 36-39, 86-88, 185         Scoring rubber platform       184         Screwable back wall       85         Self-locking push handle       17, 125         Self-tilting boxes       124         Separating grid       84-85         Set of wheels       124-125         Shaft       84-85, 129-130, 185         Sheet material stands       117         Sheet material trolleys       116-118         Sheet metal dump trucks       122         Sheet steel box carts       79, 81         Sheet steel box carts       79, 81	5 4 5 5 7 8 2 1
Scanner holder         13-14, 36-39, 86-88, 185         Scoring rubber platform       184         Screwable back wall       85         Self-locking push handle       17, 129         Self-tilting boxes       124         Separating grid       84-85         Set of wheels       124-125         Shaft       84-85, 129-130, 185         Sheet material stands       117         Sheet material trolleys       116-118         Sheet metal dump trucks       122         Sheet steel box carts       79, 81         Sheet steel box carts       79, 81         Shelved trolleys       19, 55-58, 63, 68, 107	5 4 5 5 7 3 9
Scanner holder         13-14, 36-39, 86-88, 185         Scoring rubber platform       184         Screwable back wall       85         Self-locking push handle       17, 129         Self-tilting boxes       124         Separating grid       84-85         Set of wheels       124-125         Shaft       84-85, 129-130, 185         Sheet material stands       117         Sheet material trolleys       116-118         Sheet metal dump trucks       122         Sheet steel box carts       79, 81         Sheet steel box carts       79, 81         Shelved trolleys       19, 55-58, 63, 68, 107         Shelved trolleys with       19, 55-58, 63, 68, 107	5 4 5 5 7 3 2 1 7
Scanner holder         13-14, 36-39, 86-88, 185         Scoring rubber platform       184         Screwable back wall       85         Self-locking push handle       17, 129         Self-tilting boxes       124         Set of wheels       124-125         Shaft       84-85, 129-130, 185         Sheet material stands       117         Sheet material stands       116-118         Sheet metal dump trucks       122         Sheet steel box carts       79, 81         Sheet steel box carts       79, 81         Sheet steel box carts       79         with cover       79         Shelved trolleys       19, 55-58, 63, 68, 107         Shelved trolleys with       63         detachable shelves       63	5 5 7 3 2 1 7
Scanner holder         13-14, 36-39, 86-88, 185         Scoring rubber platform       184         Screwable back wall       85         Self-locking push handle       17, 129         Self-tilting boxes       124         Set of wheels       124-125         Shaft       84-85, 129-130, 185         Sheet material stands       117         Sheet material trolleys       116-118         Sheet metal dump trucks       122         Sheet steel box carts       79, 81         Sheet steel box carts       79, 81         Sheet steel box carts       79         With cover       79         Shelved trolleys       19, 55-58, 63, 68, 107         Shelved trolleys with detachable shelves       63         Shelves       19, 55-58, 68	5 4 5 5 7 3 2 1
Scanner holder         13-14, 36-39, 86-88, 185         Scoring rubber platform       184         Screwable back wall       85         Self-locking push handle       17, 129         Self-tilting boxes       124         Set of wheels       124-125         Shaft       84-85, 129-130, 185         Sheet material stands       117         Sheet material trolleys       116-118         Sheet metal dump trucks       122         Sheet steel box carts       79, 81         Sheet steel box carts       79, 81         Sheet steel box carts       79         with cover       79         Shelved trolleys       19, 55-58, 63, 68, 107         Shelved trolleys with detachable shelves       63         Shelves       19, 55-58, 68, 68, 68, 68         80-81, 84-85, 99, 107	5 4 5 5 7 3 2 1 7 7
Scanner holder         13-14, 36-39, 86-88, 185         Scoring rubber platform       184         Screwable back wall       85         Self-locking push handle       17, 129         Self-tilting boxes       124         Set of wheels       124-125         Shaft       84-85, 129-130, 185         Sheet material stands       117         Sheet material trolleys       116-118         Sheet metal dump trucks       122         Sheet steel box carts       79, 81         Sheet steel box carts       79, 81         Sheet steel box carts       79         with cover       79         Shelved trolleys       19, 55-58, 63, 68, 107         Shelved trolleys with detachable shelves       63         Shelves       19, 55-58, 68, 68, 68, 68         80-81, 84-85, 99, 107         Side frame carts       34	5 4 5 5 7 3 2 1 7 3 7 4
Scanner holder         13-14, 36-39, 86-88, 185         Scoring rubber platform       184         Screwable back wall       85         Self-locking push handle       17, 129         Self-tilting boxes       124         Set of wheels       124-125         Shaft       84-85, 129-130, 185         Sheet material stands       117         Sheet material trolleys       116-118         Sheet metal dump trucks       122         Sheet steel box carts       79, 81         Sheet steel box carts       79, 81         Sheet steel box carts       79         with cover       79         Shelved trolleys       19, 55-58, 63, 68, 107         Shelved trolleys with detachable shelves       63         Shelves       19, 55-58, 68, 68, 68, 68         80-81, 84-85, 99, 107	5 4 5 5 7 8 2 1 9 7 4 1
Scanner holder         13-14, 36-39, 86-88, 185         Scoring rubber platform       184         Screwable back wall       85         Self-locking push handle       17, 129         Self-tilting boxes       124         Set of wheels       124-125         Shaft       84-85, 129-130, 185         Sheet material stands       117         Sheet material stands       116-118         Sheet material trolleys       116-118         Sheet steel box carts       79, 81         Sheet steel box carts       79, 81         Sheet steel box carts       79         with cover       79         Shelved trolleys       19, 55-58, 63, 68, 107         Shelved trolleys with detachable shelves       63         Shelves       19, 55-58, 68, 68, 68         80-81, 84-85, 99, 107         Side frame carts       34         Skid lifter       171	5 4 5 5 7 8 2 1 7 3 7 4 1 5
Scanner holder         13-14, 36-39, 86-88, 185         Scoring rubber platform       184         Screwable back wall       85         Self-locking push handle       17, 125         Self-tilting boxes       124         Separating grid       84-85         Shaft       84-85, 129-130, 185         Sheet material stands       117         Sheet material trolleys       116-118         Sheet metal dump trucks       122         Sheet steel box carts       79, 81         Sheet steel box carts       79, 81         Shelved trolleys       19, 55-58, 63, 68, 107         Shelved trolleys with detachable shelves       63         Shelves       19, 55-58, 68         80-81, 84-85, 99, 107         Side frame carts       34         Skid lifter       171         Softgrip       185         Stacking frames for       172	5 4 5 5 7 8 2 1 7 3 7 4 1 5
Scanner holder         13-14, 36-39, 86-88, 185         Scoring rubber platform       184         Screwable back wall       85         Self-locking push handle       17, 125         Self-tilting boxes       124         Set of wheels       124-125         Shaft       84-85, 129-130, 185         Sheet material stands       117         Sheet material trolleys       116-118         Sheet metal dump trucks       122         Sheet steel box carts       79, 81         Sheet steel box carts       79, 81         Shelved trolleys       19, 55-58, 63, 68, 107         Shelved trolleys with detachable shelves       63         Shelves       19, 55-58, 63         80-81, 84-85, 99, 107       36         Side frame carts       34         Skid lifter       17         Softgrip       185         Stacking frames for pallet dollies       17, 128	5 4 5 5 7 3 2 1 5 7 4 1 5 2 3
Scanner holder         13-14, 36-39, 86-88, 185         Scroring rubber platform         Scroring rubber platform         Scroring rubber platform         Scroring rubber platform         Scelf-locking push handle         17, 125         Self-lilting boxes         122         Separating grid       84-85         Sce of wheels         Shaft       84-85, 129-130, 185         Sheet material stands       117         Sheet material trolleys       116-118         Sheet steel box carts       79, 81         Sheet steel box carts         with cover       79, 81         Sheet steel box carts         With cover       79, 81         Shelved trolleys         19, 55-58, 63, 68, 107         Shelved trolleys with         detachable shelves       63         Shelved trolleys with         detachable shelves       63         Shelved trolleys         19, 55-58, 63, 68, 107 <t< td=""><td>5 4 5 5 7 3 2 1 5 7 4 1 5 2 3</td></t<>	5 4 5 5 7 3 2 1 5 7 4 1 5 2 3
Scanner holder           13-14, 36-39, 86-88, 185           Scoring rubber platform         184           Screwable back wall         85           Self-locking push handle         17, 125           Self-tilting boxes         124           Separating grid         84-85           Set of wheels         124-125           Shaft         84-85, 129-130, 185           Sheet material stands         117           Sheet material trolleys         116-118           Sheet steel box carts         79, 81           Sheet steel box carts         79, 81           Shelved trolleys         19, 55-58, 63, 68, 107           Shelved trolleys with         63           Shelves         19, 55-58, 63           80-81, 84-85, 99, 107           Side frame carts         32           Skid lifter         17           Stackers         172           Stacking frames for         171           Stainless steel trolleys         76           Stainless steel trolleys         76	5 4 5 5 7 8 2 1 9 7 3 7 4 1 5 2 8 6
Scanner holder           13-14, 36-39, 86-88, 185           Scoring rubber platform         184           Screwable back wall         85           Self-locking push handle         17, 129           Self-litting boxes         124           Separating grid         84-85           Set of wheels         124-125           Shaft         84-85, 129-130, 185           Sheet material stands         117           Sheet material trolleys         116-118           Sheet steel dox carts         79, 81           Sheet steel box carts         79, 81           Shelved trolleys         19, 55-58, 63, 68, 107           Shelved trolleys with         63           Shelves         19, 55-58, 63, 68, 107           Shelves	5 4 5 5 7 8 2 1 9 7 4 1 5 2 8 6 2
Scanner holder           13-14, 36-39, 86-88, 185           Scoring rubber platform         184           Screwable back wall         85           Self-locking push handle         17, 129           Self-tilting boxes         124           Separating grid         84-85           Set of wheels         124-125           Shaft         84-85, 129-130, 185           Sheet material stands         117           Sheet material trolleys         116-118           Sheet metal dump trucks         122           Sheet steel box carts         79, 81           Sheet steel box carts         79, 81           Shelved trolleys         19, 55-58, 63, 68, 107           Shelved trolleys with         63           Shelves         19, 55-58, 68, 68, 107           Shelves	5 4 5 5 7 8 2 1 9 7 3 7 4 1 5 2 8 6 2 5
Scanner holder           13-14, 36-39, 86-88, 185           Scoring rubber platform         184           Screwable back wall         85           Self-locking push handle         17, 129           Self-litting boxes         124           Separating grid         84-85           Set of wheels         124-125           Shaft         84-85, 129-130, 185           Sheet material stands         117           Sheet material trolleys         116-118           Sheet metal dump trucks         122           Sheet steel box carts         79, 81           Sheet steel box carts         79, 81           Shelved trolleys         19, 55-58, 63, 68, 107           Shelved trolleys with         63           Shelves         19, 55-58, 68, 68, 107           Shelves         19, 55-58, 68, 68, 107           Side frame carts         32           Skid lifter         171           Softgrip         185           Stackers         172           Stackers         172           Stainless steel trolleys         76           Stairway trucks         146-147, 153, 162           Stanchioned trolleys         29, 105           Steel bottle	5 4 5 5 7 8 2 1 9 7 4 1 5 2 8 6 2 5 2
Scanner holder           13-14, 36-39, 86-88, 185           Scoring rubber platform         184           Screwable back wall         85           Self-locking push handle         17, 129           Self-tilting boxes         124           Separating grid         84-85           Set of wheels         124-125           Shaft         84-85, 129-130, 185           Sheet material stands         117           Sheet material trolleys         116-118           Sheet metal dump trucks         122           Sheet steel box carts         79, 81           Sheet steel box carts         79, 81           Shelved trolleys         19, 55-58, 63, 68, 107           Shelved trolleys with         63           Shelves         19, 55-58, 68, 68, 107           Shelves	5 4 5 5 7 3 2 1 9 7 4 1 5 2 8 6 2 5 2 6

Storage boxes	100, 112
Storage tray	39, 185
Storage trolleys	71, 96-98
Storeroom trolleys 1	1, 24, 83-88
Subdivision-set	15, 36-39,
43-	-46, 50, 106
Super-MultiVario-Trans	
	13, 105-107
Swivel castors 17	9-182, 184
Т	
Table top carts	12 14 25
•	13-14, 25,
36-41, 66-6	57, 106, 158
Table tops	46
Tablet holder	87, 185
Thorn bracket	112
Tipping containers	125
Tool box	160
TOTALSTOP-central bra	ke
system	
	8, 183
Tow coupling	133-134
Tow hitch 84-8	35, 129-130,
133-134, 13	37-138, 185
TPE tyres	
	8, 180
TPE-ESD tyres	180, 184
Traction eye	137-138
Transport rollers	174
Trolleys for long goods	
Tiblieys for forig goods	120
Trolleys for sheet mater	iai
	116-118
Trolleys with carrier spa	rs
	109-110
<del></del>	
Trucks for appliances	152-153
Tubular bracket	112
Tubular steel trucks	
	46, 150-153
Tubular supports	129
Tugger trains	130-131
TYRE TROLLEY	165, 167
Tyre trucks	166
Tyre tracks	100
U	
Unplasticised PVC boar	rd 184
W	
Wall mounting	163
Wall securing chain	53
Waste collectors	158, 185
Waterproof platform	184
	10, 179-184
Wheel spider lock 14	16-147, 186
Wheel with solid rubbe	
Wheels	179-182
Wheels with blue-grey	
solid rubber tyres	181, 184
Wheels with electrically	v
conductive tyres	
	180, 184
Wheels with pneumati	c
tyres 73-7	6, 179, 184
Wheels with polyureth	
	79, 182, 184
Wing Door	85
Wire basket	51-52, 185
Wire cage carts 19	9, 69, 78, 80
Wooden box carts	
	34, 78
Workpiece trolleys	112
Workshop carts	15, 43-46





VAT not included / We reserve the right to make technical alterations.

All rights reserved. This catalogue, or parts thereof, may not be reproduced without prior permission of publishers.

All photographs are protected by § 72, Copyright Act.

To avoid transport damages, we reserve the right of a pre-assembled delivery.